

2013 CATALOG





PROFESSIONAL TOOLS FOR HVAC/R SERVICE AND TUBE WORKING



PROFESSIONAL TOOLS FOR HVAC/R SERVICE AND TUBE WORKING

Imperial® Tools - Excellence and Innovation for Over 100 Years



ABOUT US

The Imperial® brand was founded over 100 years ago on the south side of Chicago with the formation of the Imperial Brass Manufacturing Company. Quickly establishing a reputation as specialists in brass, Imperial designers developed the non-soldering "flared fitting", followed by the first patents for flaring tools and tube cutters. Over the years the Imperial name came to stand for excellence and innovation, and the product list grew to include tube fittings, tube working tools, refrigeration and air conditioning service accessories, and associated products in the fluid connector field.

In September of 1996 the Imperial® brand tools and accessories division was sold to Stride Tool Inc. of Ellicottville, New York. Under Stride Tool's leadership, the Imperial brand has been strengthened and expanded to include not just specialty tools for HVACR service and tube working, but also for electrical, automotive and industrial applications. In 2004 a new facility was completed in northeast Ohio to centralize all manufacturing and administrative operations.



Thermal Engineering

In 2012 Stride Tool acquired Thermal Engineering Company of Mentor, Ohio and their line of HVACR service tools. The best of the Thermal Engineering offerings are now sold under the Imperial-Thermal name and are included in this catalog.

Our goal is simple - to always exceed the expectations of our professional customers.















TABLE OF CONTENTS

TUBE WORKING TOOLS TUBE CUTTERS 3-8 **TUBE BENDERS** 9-16 17-26 **FLARING & SWAGING TUBING TOOL KITS** 27-28 TUBING TOOL SELECTOR 29-30 **ACCESSORIES & WRENCHES** 31-34 REFRIGERATION AND **AIR-CONDITIONING PRODUCTS** 37-43 **MANIFOLDS MANIFOLDS REFERENCE GUIDES** 44-48 **GAUGES** 49 **VACUUM GAUGES** 50 **HOSES** 51-52 **COUPLERS** 53-54 **ACCESSORIES & TOOLS** 55-61 **CHARGING SCALES** 62 **OIL PUMPS & ACCESSORIES** 62 **VACUUM PUMP ACCESSORIES** 63-64 **CHARGING CYLINDERS & ACC.** 65-66 **COMPRESSOR TOOLS** 67-68 **LEAK DETECTION** 69-70 **VOCATIONAL TRAINING UNITS** 71-72

ELECTRICAL TOOLS

STRIPPERS & CRIMPERS 75-78 **NM-B CABLE TOOLS** 79 **GENERAL**

MERCHANDISING 80 Imperial **ALPHA-INDEX**

81-84





METAL TUBING

TC-1550 HI-DUTY® TUBE CUTTER

For 1/8" to 1-1/8" (4 mm to 28 mm) 0.D. tubing.

- Lower profile swing radius 4-1/4" max.
- Retractable rotary style reamer can be used right—or left-handed, and with a clockwise or counterclockwise motion for better ergonomic control.
- Rollers feature flare cut-off groove to reduce tube loss when damaged flare is removed.
- Lightweight die-cast solid aluminum body lighter than similar cutters.
- Durable low gloss black wrinkle finish for improved wear resistance.
- Enclosed hardened steel, thrust bearing feed mechanism for smoothest cutting action and trouble-free operation.
- Unique design eliminates spiraling for clean right angle cuts.
- Our high precision machining and construction method permits one-piece screw-type axle for easy access to cutter wheel no clip to lose or replace.
- Imperial® cutter wheels are made of the highest quality wear and abrasion-resistant chromium steel and precision machined to exacting specifications for accurate cutting and long life. Each tool is supplied with a spare cutter wheel.
- All Imperial tube cutters are 100% factory tested to ensure accurate spiral-free cutting.
- Available in "Try Me" clamshell packaging.

TC-1550 For 1/8" to 1-1/8" (4 mm to 28 mm) 0.D. tubing.

Includes (2) \$75015 general purpose cutter wheels.

Length 5". Wt. 8.0 oz.

TC-1560 For 1/8" to 1–1/8" (4 mm to 28 mm) 0.D. tubing.

Includes (2) S75046 cutter wheels for continuous cutting of stainless steel, monel and other hard temper tubing.

Length 5". Wt. 8.0 oz.

S75015 General purpose cutter wheel.

S75046 Wheel for continuous cutting of stainless steel, monel and

other hard temper tubing.

\$10001087 Deburr replacement blade.

S74844 Screw for extra cutter wheel in knob.





S10001087 -Deburr Replacement Blade





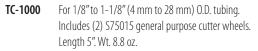


METAL TUBING

HI-DUTY® TUBE CUTTERS

For 1/8" to 1-1/8" and 1/4" to 1-5/8" 0.D. tubing.

- Enclosed hardened steel, thrust bearing feed mechanism for smoothest cutting action and trouble free operation.
- Unique design eliminates spiraling for clean right angle cuts. Our high precision machining and construction method permits one-piece screw-type axle for easy access to cutter wheel — no clip to lose or replace.
- Rugged aluminum alloy body designed for handling ease. Body is hand buffed and nickel chrome plated to a high-luster finish.
- Foldaway hardened steel reamer with turned cutting edge removes inside burrs cleanly. Filing surface removes outside burrs.
- Rollers feature flare cut-off groove to reduce tube loss when damaged flare is removed.
- Imperial® cutter wheels are made of the highest quality wear and abrasion-resistant chromium steel and precision machined to exacting specifications for accurate cutting and long life. Each tool is supplied with a spare cutter wheel.
- All Imperial tube cutters are 100% factory tested to ensure accurate spiral-free cutting.



TC-1010 For 1/8" to 1-1/8" (4 mm to 28 mm) 0.D. tubing. Includes (2) S75046 cutter wheels for continuous cutting of stainless steel, monel and other hard-temper tubing. Length 5". Wt. 8.8 oz.

TC-1020 Combination tube constrictor & tube cutter. For 1/8" to 1-1/8" (4 mm to 28 mm) O.D. tubing. Includes \$76637 constrictor wheel and \$75015 general purpose cutter wheel. Length 5-1/2". Wt. 8.8 oz.

312-FC For 1/4" to 1-5/8" (7 mm to 41 mm) 0.D. tubing. Includes (2) \$75015 general purpose cutter wheels. Length 5-1/2". Wt. 10.4 oz.

Conforms to Federal Specification GGG-C-771d, Type II, Class I.

S75015 General purpose cutter wheel.

S75046 Wheel for continuous cutting of stainless steel, monel and other hard temper tubing. For cutters TC-1000, TC-1010, TC-1550, TC-1560, 312-FC, 174-F, TC-2050 and TC-3050.


\$16003162 Replacement cutter wheel for soft copper & aluminum tubing is extra sharp to minimize burr buildup.

\$76637 Constrictor wheel for producing sweat joints.



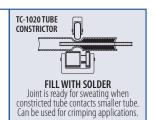


TC-1000









JUNIOR TUBE CUTTER

For 1/8" to 3/4" (4 mm to 19 mm) 0.D. tubing.

227-FA Includes S32633 general purpose cutter wheel. Swing radius 2". Length 3-1/2". Wt. 5.0 oz.



Our Newest "IMP"®

tube cutter can cut

1/8" to 1-1/8" 0.D. tubing in tight

quarters

Use cutter with or without

patented ratcheting handle -

snaps into place in seconds

METAL TUBING

"IMP"® MINI TUBE CUTTERS

For 1/8" to 5/8", 3/16" to 7/8" and 1/8" to 1-1/8" 0.D. tubing.

- Big capacity, small size tube cutters designed for use in tight guarters where other cutters won't fit.
- Enclosed feed screw minimizes contamination assuring continued smooth operation.
- Corrosion-resistant steel rollers positioned at bottom of cutter allow for easier cutter engagement on tubing and smoother cutting action.
- All Imperial® tube cutters are 100% factory tested to ensure accurate spiral-free cutting.

TC-1050 For 1/8" to 5/8" (4 mm to 15 mm) 0.D. tubing. Includes (1) S32633 general purpose cutter wheel. Swing radius 1-1/4" (1-3/8" swing radius

with 5/8" tube). Length 1-3/4". Wt. 2.5 oz.

S32633 General purpose cutter wheel for TC-1050.

S26883 Screw for TC-1050 cutter wheel.

TC-2050 For 3/16" to 7/8" (5 mm to 22 mm) 0.D. tubing. Includes (1) \$75015

general purpose cutter wheel. Swing radius 1-11/16".

Length 2-1/4". Wt. 4.0 oz.

TC-3050 For 1/8" to 1-1/8" (4 mm to 28 mm) 0.D. tubing. Includes (1) \$75015

general purpose cutter wheel. Swing radius 2-1/2" (2-1/16" swing radius

with 1-1/8" tube). Length 3". Wt. 7.0 oz.

S75015 General purpose cutter wheel.

S74762 Screw for TC-3050 cutter wheel.

RATCHETING TUBE CUTTERS

For 1/8" to 5/8" and 1/8" to 1-1/8" 0.D. tubing.

- Easily completes a full revolution, maximizing leverage.
- Cutter can easily be removed from the handle.
- Ergonomic handle with non-slip grip.
- 100% factory tested to ensure accurate spiral-free cutting.
- Six independent drive pawls provide 15° arc-swing.
- Includes (1) general purpose cutter wheel.

TC-1051

TC-1050RH For 1/8" to 5/8" (4 mm to 15 mm) 0.D. tubing.

2-Pc. set includes TC-1050"IMP"® mini tube cutter and ratcheting handle in clamshell packaging. Length 5". Wt. 6.0 oz.

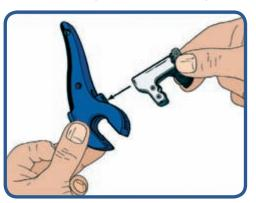
Ratcheting handle only. Length 5". Wt. 1.5 oz.

TC-3050RH For 1/8" to 1-1/8" (4 mm to 28 mm) 0.D. tubing.

3-Pc. set includes TC-3050 "IMP" tube cutter, removable deburr tool and ratcheting handle in clamshell

packaging. Length 7". Wt. 11.5 oz.

TC-3051 Ratcheting handle and deburr tool. Length 7". Wt. 4.0 oz.





Six independent drive pawls give small, 15° arc-swing



TC-3050RH



Taller knob height for easier torque

TC-3050

PATENTED

Handle completes

revolutions with ease

TC-3050RH includes a removable deburr tool

Ergonomic handle with non-slip grip

Ideal for tight spaces

Spiral-free cutting



TC-3050RH

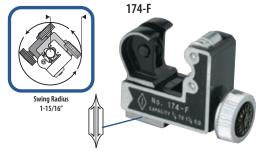
METAL TUBING

BIG "IMP"® TUBE CUTTER - "Big capacity in small size"

For 3/8" to 1-1/8" (10 mm to 28 mm) 0.D. tubing.

174-F

Includes (2) S75015 general purpose cutter wheels. Swing radius 1-15/16" (2-1/4" swing radius with 1-1/8" tube). Length 2-11/16". Wt. 5.0 oz.



S75015 - Spare cutting wheel

ADJUST-O-MATIC™ TUBE CUTTERS

For 3/8" to 2-5/8" and 2" to 4-1/8" 0.D. tubing.

- Ratchet feed mechanism speeds up cutting operation.
- Extra wide rollers with flare cut-off groove stabilize tubing.
- Spare cutting wheel included under handle cap.
- Enclosed screw-type feed mechanism; lightweight aluminum alloy body.

For 3/8" to 2-5/8" (10 mm to 66 mm) 0.D. tubing. Includes (2) S74761 206-FB general purpose cutter wheels. Length closed 7-3/4". Wt. 2.0 lbs.

206-FBP Cuts schedule 40 PVC pipe up to 2". Includes one cutter wheel for PVC \$10000770

and one general purpose cutter wheel S74761.

406-FA For 2" to 4-1/8" (51 mm to 104 mm) O.D. tubing. Includes (2) S74833 general purpose cutter wheels. Length closed 11-1/4". Wt. 3.5 lbs.

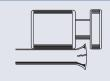
Conforms to Federal Specification GGG-C-771d, Type II, Class I.







RATCHET FEED Push on handle to slide cutter wheel to tubing. Rotate handle for fine adjustment.



FLARE CUT-OFF GROOVE Wide flare cut-off groove in rollers to accommodate flares on large size tubing.



TUBE SAWING VISE

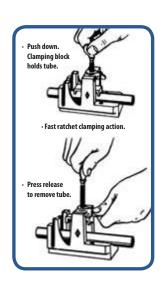
For 1/8" to 1-1/2" (4 mm to 38 mm) 0.D. tubing.

384-FA

Grips tube or hose securely for perfect right angle cuts. Designed for stainless steel tubing that requires flaring. Excellent for holding stainless steel tubing and wire braided hose when cutting with a hacksaw. Quick clamp adjustment with instant tube release. Replaceable hardened steel hacksaw guides. Fastens on bench or clamp in vise. Size: 5" x 3-1/8" x 5-1/8". Wt. 2.5 lbs.

Conforms to Federal Specification GGG-V-436d





PVC, PLASTIC AND NON-METAL REINFORCED TUBING

PLASTIC TUBE AND HOSE SHEARS

For 1/16" to 13/16" (1 mm to 20 mm) 0.D. hose* or tubing.

307-FP Snim

Snimp™ Compact shear for 1/16" to 1/2" (1 mm to 13 mm) 0.D. plastic tubing and non-metal reinforced hose. Spring loaded for safety – closes automatically. Includes S8115601 replaceable hardened steel blade. Length 2-7/8". Wt. 1.0 oz. each. Comes in 12-pc. pop-up counter display. 9"D x 12"W x 12"H.

327-FP

For 1/8" to 13/16" (4 mm to 20 mm) 0.D. plastic tubing and non-metal reinforced hose. Can be wall- or bench-mounted for production, or carried in a toolbox. Includes S77615 replaceable hardened steel blade. Length 9-3/4". Wt. 1.0 lb.

* Not for use with metal reinforced hose.





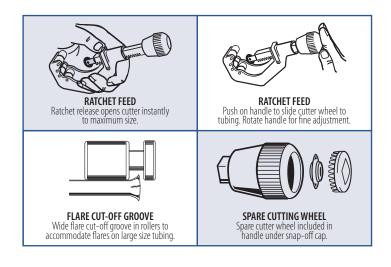


ADJUST-O-MATIC™ PVC PIPE CUTTER

206-FBP

Cuts schedule 40 PVC pipe up to 2". Ratchet feed mechanism speeds up cutting operation. Includes one cutter wheel for PVC S10000770 and one general purpose cutter wheel S74761.





METAL TUBING

144-F IMPERIAL® TUBE CUTTER SERVICE CENTER

For 1/8" to 4-1/8" 0.D. tubing.

Selling Imperial® replacement cutter wheels, reamer blades and fasteners is easy. Our Service Center organizes a popular selection of replacement parts for Imperial cutters. Display on the counter or bring it with you when making sales calls

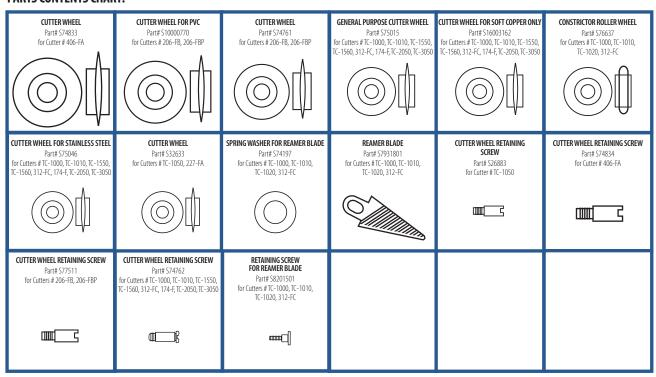
- 15 most common replacement parts stocked in one handy container.
- Includes a visual replacement chart for quick and easy identification.



144-F SERVICE CENTER INCLUDES:

PART NO.	QUANTITY	DESCRIPTION	CUTTER
S75015	10	General Purpose Cutter Wheel	TC-1000, TC-1010, TC-1550, TC-1560, 312-FC, 174-F, TC-2050, TC-3050
S75046	5	Cutter Wheel for Stainless Steel	TC-1000, TC-1010, TC-1550, TC-1560, 312-FC, 174-F, TC-2050, TC-3050
S32633	10	Cutter Wheel	TC-1050, 227-FA
S74761	5	Cutter Wheel	206-FB, 206-FBP
S74762	5	Cutter Wheel Retaining Screw	TC-1000, TC-1010, TC-1550, TC-1560, 312-FC, 174-F, TC-2050, TC-3050
S74833	3	Cutter Wheel	406-FA
S26883	3	Cutter Wheel Retaining Screw	TC-1050
S77511	3	Cutter Wheel Retaining Screw	206-FB, 206-FBP
S74834	3	Cutter Wheel Retaining Screw	406-FA
S76637	3	Constrictor Roller Wheel	TC-1000, TC-1010, TC-1020, 312-FC
S16003162	5	Cutter Wheel for Soft Copper Only	TC-1000, TC-1010, TC-1550, C-1560, 312-FC, 174-F, TC-2050, TC-3050
S10000770	3	Cutter Wheel for PVC	206-FB, 206-FBP
S7931801	3	Reamer Blade	TC-1000, TC-1010, 312-FC
S8201501	3	Retaining Screw for Reamer Blade	TC-1000, TC-1010, 312-FC
S74197	3	Spring Washer for Reamer Blade	TC-1000, TC-1010, 312-FC
144-FB	1	Container only	

PARTS CONTENTS CHART:



TRIPLE HEAD LEVER TYPE

470-FH TRIPLE HEAD 180° TUBE BENDER WITH **ROTO-LOK™ INDEXING HANDLE**

- Bends 3/16", 1/4", 5/16" and 3/8" O.D. tubing.
- Patented, quick-action indexing lever repositions two-stage handle midway through bend when both handles begin to meet. This feature allows easy fabrication of bends up to 180° with reduced effort, better control and no crossing of handles!
- Optimum bending radius for each tubing size.
- Calibrated markings for making accurate left-hand, right-hand and offset bends.
- Compact design for working in tight spaces.
- Cushion grips for comfort and stability.
- Made of lightweight, die-cast aluminum.
- Clamshell packaging available.

TUBE O.D. (in.)	RADIUS TO CENTER OF TUBE (in.)
3/16	9/16
1/4	9/16
5/16	11/16
3/8	15/16

Smooth, tight 180° bends with

Lightweight die-cast aluminum

and 3/8" O.D. tubing







Deluxe cushion grips for









PATENTED

TRIPLE HEAD LEVER TYPE

370-FH TRIPLE HEAD 180° TUBE BENDER

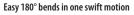
- Bends 3/16", 1/4", 3/8" and 1/2" tubing.
- Makes smooth, tight-radius 180° bends.
- Calibrated markings for making accurate left-hand, right-hand and offset bends.
- · Adjustable hook.
- Optimum bending radius for each tubing size.
- Cushion grips for extreme comfort.
- Made of lightweight die-cast aluminum.
- Clamshell packaging available.

370-FH

TUBE O.D. (in.)	RADIUS TO CENTER OF TUBE (in.)
3/16	11/16
1/4	11/16
3/8	1-1/8
1/2	1-1/2

sizes of soft copper, aluminum and thin wall steel tubing with one rugged, precise tool!







370-FH

IMP™ TRIPLE HEAD BENDERS

For soft copper, aluminum and thin wall steel tubing. For 1/8", 3/16", 1/4", 5/16" and 3/8" 0.D. tubing. Makes up to 90° bends.

Calibrated markings for making accurate left-hand, right-hand and offset bends. 90° start requires less effort – making bending fast and easy.

367-FH For 1/8", 3/16" and 1/4" (3 mm, 4 mm and 6 mm) 0.D. tubing. Wt. 0.5 lbs. 368-FH For 3/16", 1/4", 5/16" and 3/8" (6 mm and 8 mm) 0.D. tubing. Wt. 1.0 lbs.

367-FH

TUBE O.D. (in.)	RADIUS TO CENTER OF TUBE			
	(in.)	(mm)		
1/8	5/8	16		
3/16	19/32	15		
1/4	9/16	14		

368-FH

TUBE O.D. (in.)	RADIUS to ce	NTER OF TUBE
	(in.)	(mm)
3/16	1-1/64	26
1/4	1-1/64	26
5/16	1	25
3/8	15/16	24

102-F-08



367-FH



368-FH

SPRING TYPE TUBE BENDERS

For soft copper and aluminum tubing. For 1/4" to 7/8" 0.D. tubing.

Tools allow hand bending of soft tubing to any shape without collapsing walls. Special spring steel, zinc finish. End belled for guick tube removal.

201-F	Set of 8 benders for 1/4", 5/16", 3/8", 7/16", 1/2", 5/8", 3/4" and
	7/8" O.D. tubing.

101-F Set of 6 benders for 1/4", 5/16", 3/8", 7/16", 1/2" and 5/8" O.D. tubing.

163-F Set of 4 benders for 1/4", 3/8", 1/2" and 5/8" 0.D. tubing. 112-F Set of 3 benders for 1/4", 5/16" and 3/8" 0.D. tubing.

PART NO.	TUBE O.D. (in.)	LENGTH (in.)	WEIGHT EACH (OZ.)
102-F-04	1/4	10	3
102-F-05	5/16	10	3
102-F-06	3/8	10	4
102-F-07	7/16	12	6.25
102-F-08	1/2	12	6.5
102-F-10	5/8	12	8
102-F-12	3/4	12	10
102-F-14	7/8	12	10

Each tool bends only one size.

LEVER TYPE

364-FHA LEVER TYPE TUBE BENDERS

For 1/8" to 1" and 6 mm to 12 mm 0.D. tubing.

Each tool bends one size. Open-side type which slips over tube at any point. Makes smooth, tight radius bends up to 180° with minimum effort. No scoring or flattening of tubing. Calibrated to show angle of bend. Wide hook grips tubing securely.

PART NO.	TUBE O.D. (in.)	RADIUS TO CENTER OF TUBE (in.)	WEIGHT EACH (lbs.)
364-FH-02	1/8	3/8	0.5
364-FH-03	3/16	7/16	0.5
364-FHA-04	1/4	9/16	1.0
364-FHA-05	5/16	11/16	1.0
364-FHA-06	3/8	15/16	1.75
364-FHA-07	7/16	1-1/2	3.5
364-FHA-08	1/2	1-1/2	3.5
364-FHA-10*	5/8	2-1/4	5.5
364-FHA-12*	3/4	3	7.0
364-FHA-14*	7/8	3	10.5
364-FHA-16*	1	3-1/2	10.5

Each tool bends only one size.

Conforms to Federal Specification GGG-B-191a Type III, Class 2.

METRIC SIZE BENDING TOOLS

PART NO.	TUBE O.D.	RADIUS TO CE	NTER OF TUBE	WEIGH	IT EACH
	(mm)	(mm)	(inches)	(kg.)	(lbs.)
364-FHAM-6MM	6	14.2	9/16	0.45	1.0
364-FHAM-8MM	8	17.5	11/16	0.45	1.0
364-FHAM-10MM	10	24.0	15/16	0.79	1.75
364-FHAM-12MM	12	38.1	1-1/2	1.6	3.5

Each tool bends only one size.

364-FHB SWIVEL HANDLE TUBE BENDERS

For 1/4" to 1/2" and 6 mm to 12 mm 0.D. tubing.

The 364-FHB series has a swivel handle that can be repositioned midway through a bend when both handles begin to meet. This simple feature allows easy fabrication of bends up to 180° with reduced effort, better control and without the crossing of handles, typical of most other lever type benders.

PART NO.	TUBE O.D. (in.)	RADIUS TO CENTER OF TUBE (in.)	WEIGHT EACH (lbs.)
364-FHB-04	1/4	9/16	1.0
364-FHB-05	5/16	11/16	1.0
364-FHB-06	3/8	15/16	1.75
364-FHB-07	7/16	1-1/2	3.5
364-FHB-08	1/2	1-1/2	3.5

Each tool bends only one size.

Conforms to Federal Specification GGG-B-191a Type III, Class 2.

METRIC SIZE BENDING TOOLS

PART NO.	TUBE O.D.	RADIUS TO CE	NTER OF TUBE	WEIGH	IT EACH
	(mm)	(mm)	(inches)	(kg.)	(lbs.)
364-FHBM-6MM	6	14.2	9/16	0.45	1.0
364-FHBM-8MM	8	17.5	11/16	0.45	1.0
364-FHBM-10MM	10	24.0	15/16	0.79	1.75
364-FHBM-12MM	12	38.1	1-1/2	1.6	3.5

Each tool bends only one size.



364-FHA-06 Style for 1/4" through 1/2" and 6 mm to 12 mm O.D. tubing.



Style for 1/8" and 3/16" O.D. tubing.



364-FHA-10 Style for 5/8" and 3/4" O.D. tubing.



Style for 1/4" through 1/2" and 6 mm to 12 mm O.D. tubing.









^{*} For bending annealed copper and aluminum tubing only.

HEAVY DUTY LEVER TYPE

664-FH HEAVY-DUTY 180° TUBE BENDER WITH ROTO-LOK™ INDEXING HANDLE FOR TIGHT RADIUS BENDS

For 1/4" to 1/2" and 6 mm to 12 mm 0.D. tubing.

- New design for accurate and tight bends up to 180° in stainless steel and other tough metals.
- Patented, quick action trigger release repositions two-stage handle midway through a bend when both handles begin to meet. This feature allows easy fabrication of optimized bends up to 180° with reduced effort, better control and no crossing of handles!
- Rollers in bending handle reduce friction and bending effort; eliminate scoring of tubing.
- Patented ergonomic grips.
- Durable nickel finish.
- Vise lug for mounting in vise.
- Clamshell packaging available for 1/4" and 3/8" O.D. models.

Quick nelease collai

Roto-Lok™ Indexing Lever

Rollers reduce effort and eliminate scoring marks

PART NO.	TUBE O.D. (in.)	RADIUS TO CENTER OF TUBE (in.)	WEIGHT EACH (lbs.)
664-FH-04	1/4	9/16	1.2
664-FH-06	3/8	15/16	3.7
664-FH-08	1/2	1-1/2	7.6
PART NO.	TUBE O.D. (mm)	RADIUS TO CENTER OF TUBE (mm)	WEIGHT EACH (lbs.)
PART NO. 664-FH-6MM	TUBE O.D. (mm) 6	RADIUS TO CENTER OF TUBE (mm)	WEIGHT EACH (lbs.) 1.2
664-FH-6MM	6	15	1.2

Pivoting Tube Lock Hook



664-FH-04

PATENTE

Ergonomically molded cushion grips

















HEAVY DUTY LEVER TYPE

564-FH AND 564-FHT LEVER TYPE HEAVY-DUTY TUBE BENDERS

For 3/8" and 1/2" 0.D. tubing.

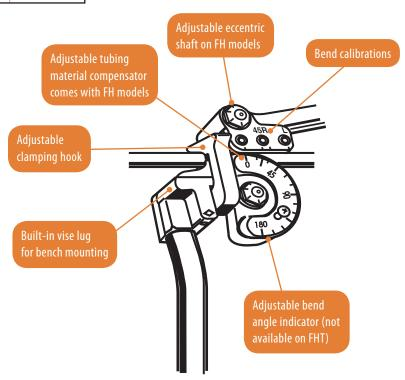
These heavy-duty tube benders feature high-strength tool steel construction on all components subjected to stress during the bending process — including forming rollers, form wheel, stop pins, hook and cam adjustment shaft. Unique offset handle design assures maximum power transfer between worker and bender. Bender will not "gyrate" as handles are brought to closed position.

- Meets ANSI B31.1/ASME Sec. 3 Boiler/Power requirements (FH Models only).
- Vise mountable.
- Prevents slippage and flattening.
- Fully adjustable to compensate for variances in tube tolerance.
- Starts with handles at 90° angle.
- Built for rugged day-in and day-out use.
- Precise bends!
- Self-aligning rollers eliminate scoring and reduce bending effort.



PART NO.	TUBE O.D. (in.)	RADIUS TO CENTER OF TUBE (in.)	WEIGHT EACH (lbs.)
564-FHT-06	3/8	15/16	5.0
564-FH-06	3/8	1-1/8	5.5
564-FH-08	1/2	1-1/2	7.0

Each tool bends only one size.



LEVER TYPE KITS

WIDE RANGE TUBE BENDER KITS

For 1/4" to 7/8" 0.D. tubing.

Each tool quickly adapts to all sizes in its range by changing forming wheel and block. Telescopic handles reposition during bend for best leverage. Calibrations show precise bend angle. One-piece benders furnished for 1/4" and 5/16" O.D. sizes. Includes metal tool case with space for other tools needed on the job.

Conforms to Federal Specification GGG-B-191a Type III, Class 1.

All wide range benders furnished in tool case with space for other tools.

260-FHA

5/8"

1/2"

260-FHA for 7 sizes. Wt. 23 lbs.

TUBE O.D. (in.)	RADIUS TO CENTER OF TUBE (in.)
1/4	9/16
5/16	11/16
3/8*	1-5/8
1/2*	1-5/8
5/8*	2-1/4
3/4*	3
7/8*	3

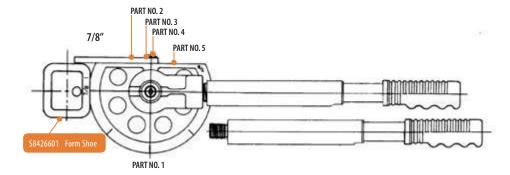
350-FHA for 6 sizes. Wt. 20 lbs.

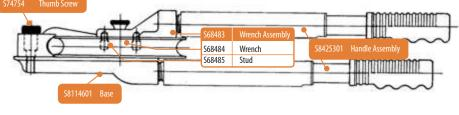
TUBE O.D. (in.)	RADIUS TO CENTER OF TUBE (in.)
1/4	9/16
5/16	11/16
3/8*	1-5/8
1/2*	1-5/8
5/8*	2-1/4
3/4*	3

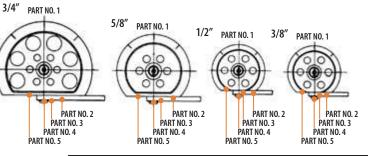
360-FHA for 4 sizes. Wt. 20 lbs.

TUBE O.D. (in.)	RADIUS TO CENTER OF TUBE (in.)
3/8*	1-5/8
1/2*	1-5/8
5/8*	2-1/4
3/4*	3

^{*} Recommended for bending annealed copper and aluminum tubing only.







Size (in.)	PART NO. 1 (Wheel Assembly)	PART NO. 2 (Hook)	PART NO. 3 (Spring Washer)	PART NO. 4 (Hook Screw)	PART NO. 5 (Form Wheel)
3/8	S68478	S68480	S68481	S66914	S68479
1/2	S68492	S62156	S68481	S66914	S68493
5/8	S68496	S8058801	S68481	S66914	S68497
3/4	S8487001	S8058901	S68481	S66914	S8442401
7/8	S8485201	S68502	S68481	S66914	S8422701

GEAR TYPE

270-F GEAR TYPE TUBE BENDER

For 3/8" to 1-1/8" 0.D. tubing.

For all bending work. Spur-gear type with 10-to-1 ratio for easy bending of tempered tubing. Floating shoe aligns tube perfectly on calibrated forming wheel. Pull-pin on wheel speeds repositioning for bends over 90°. Portable. Can be hand held, clamped in vise or bolted to bench. Adapts to pipe vise with handle 271-F.



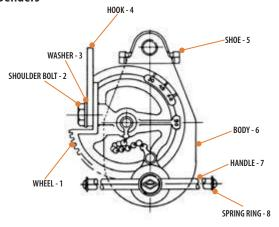
Each tool bends only one size.

PART NO.	TUBE o.D. (in.)	RADIUS FROM CTR. TO CENTER OF TUBE (in.)	MIN. RETURN FROM CENTER TO CENTER OF TUBE (in.)	WEIGHT EACH (lbs.)	WALL THICKNESS (in.)
270-F-06	3/8	1-3/4	4-1/2	3	.030 to .060
270-F-08	1/2	2-1/2	6	4.75	.035 to .065
270-F-10	5/8	3	7-1/2	8.5	.040 to .072
270-F-12	3/4	4	9-1/2	15	.042 to .083
270-F-14	7/8	4	9-1/2	14.75	.045 to .083
270-F-16	1	4	9-1/2	14.75	.065 to .095*
270-F-18	1-1/8	4	9-1/2	14.25	.065 to .095*
271-F				1.75	

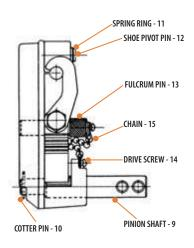
 $^{{}^*}$ Not recommended for Type L Hard and Type M copper tubing with wall thickness over .065".

REPLACEMENT PARTS

For 270-F Gear Type Tube Benders



270-F



TUBE Bender	Size (in.)	PART NO. 1	PART NO. 2	PART NO. 3	PART NO. 4	PART NO. 5	PART NO. 6	PART NO. 7	PART NO. 8	PART NO. 9	PART NO. 10	PART NO. 11	PART NO. 12	PART NO. 13	PART NO. 14	PART NO. 15
270-F-06	3/8	S62244	S62245	S62246	S62247	S62250	S62251	S62252	S62253	S62254	S62255	S62257	S62258	S62838	S62836	S62839
270-F-08	1/2	S62261	S62264	S62246	S62263	S62262	S62260	S62269	S62253	S62268	S62255	S62266	S62265	S62840	S62836	S62839
270-F-10	5/8	S62275	S62280	S62279	S62278	S62277	S62276	S62284	S62285	S62283	S62255	S62281	S62282	S62841	S62836	S62842
270-F-12	3/4	S62305	S62294	S62298	S62307	S62306	S62288	S62292	S62297	S62291	S62255	S62296	S62295	S62835	S62836	S62837
270-F-14	7/8	S62302	S62294	S62298	S62304	S62303	S62288	S62292	S62297	S62291	S62255	S62296	S62295	S62835	S62836	S62837
270-F-16	1	S62299	S62294	S62298	S62301	S62300	S62288	S62292	S62297	S62291	S62255	S62296	S62295	S62835	S62836	S62837
270-F-18	1-1/8	S62287	S62294	S62298	S62290	S62289	S62288	S62292	S62297	S62291	S62255	S62296	S62295	S62835	S62869	S62837

GEAR TYPE

WORM GEAR TUBE BENDER

For 1/4", 5/16", 3/8", 1/2", 5/8" and 3/4" 0.D. tubing.

600-F

Precision tool for highest quality work. 50-to-1 gear ratio and crank with revolving hand grip keeps effort at a minimum. Follow bar eliminates drawing action and keeps tube in virtually perfect round. Adjustable pressure roller positions quickly in index holes. Enclosed gears. Includes metal tool case. Can be clamped in vise or bolted to bench or tripod. Size of kit: 14"x 9"x 6". Wt. 35.0 lbs.





Tube Wall Thickness and Bend Radius

TUBE O.D. (in.)	WALL THICKNESS (in.)	RADIUS TO CENTER OF TUBE (in.)									
1/4	.016 to .049	3/4									
5/16	.020 to .065	1									
3/8	.028 to .083	1-1/4									
1/2	.035 to .083	2									
5/8	.042 to .083	2-1/2									
3/4	.049 to .083	3									

Conforms to Federal Specification GGG-B-191b, Type I, Class 2.

Meets ANSI Specification (B31.1) and ASME Section III Nuclear Code.

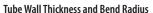
PRECISION GEAR TUBE BENDER

For 1/4", 5/16", 3/8", 1/2", 5/8" and 3/4" 0.D. tubing.

700-F

Makes bends up to 180° in stainless steel tubing conforming to Specification MIL-T-6845. Precision construction maintains original diameter of tube within 5% at cross section of bend. Also bends copper, aluminum and other types of tubing. Includes metal tool case.

Size of kit 16" x 7" x 6-1/2". Wt. 32.0 lbs.



TUBE O.D. (in.)	* WALL THICKNESS (in.)	RADIUS TO CENTER OF TUBE (in.)
1/4	.016 to .049	9/16
5/16	.020 to .065	11/16
3/8	.028 to .083	15/16
1/2	.035 to .083	1-1/4
5/8	.042 to .083	1-1/2
3/4	.049 to .083	1-3/4

^{*} In some cases these wall thicknesses can be exceeded for copper and aluminum tubing. Consult factory.

Conforms to Federal Specification GGG-B-191a, and Interim Amendment No. 2, Type I, Class 1.





45° FLARING TOOLS

For 3/16", 1/4", 5/16", 3/8", 7/16", 1/2" and 5/8" 0.D. tubing.

195-FC

Flares 7 sizes of tubing. Rugged forged steel slip-on yoke and hardened flaring bar. Positive clamping action of bars prevents tube slippage. Self-centering yoke with swivel-type, hardened steel, chrome finished flaring cone forms better flares with less effort. Design of yoke permits flaring where there is little space between nut and tube end. Satin finish nickel chrome plated. Wt. 2.0 lbs.

296-FC

Flares 7 sizes of tubing. Economical, fast-operating tool. Quick slip-on yoke. Easy operating swivel-type, hardened steel, chrome finished cone assures smooth flares. Chrome and black finish. Wt. 1.75 lbs.



195-FC, 296-FC

Outside Tube Diameter	(in.)	3/16	1/4	5/16	3/8	7/16	1/2	5/8
Wall Thickness	(in.)	.028	.035	.035	.035	.035	.035	.035

395-FAM

Outside Tube Diamete	r (mm)	4	6	8	10	12	15	16
Wall Thickness	(mm)	1.0	1.0	1.0	1.0	1.0	1.0	1.0

45° LARGE SIZE FLARING TOOLS

Flares larger tube sizes. Quick slip-on yoke with hardened steel, chrome finished swivel flaring cone reduces effort. Positive clamping action of flaring bar eliminates tube movement. Nickel chrome finish.

Conforms to Federal Specification GGG-F-451a Type 1, Class 2. Style A.

103-FS For sizes 3/4", 7/8" and 1" 0.D. tubing. Wt. 3.75 lbs.

203-FA For sizes 5/8", 3/4", 7/8" and 1–1/8" O.D. tubing. Wt. 3.75 lbs.

375-FS For sizes 1/8", 3/16", 1/4", 5/16", 3/8", 7/16", 1/2", 5/8"

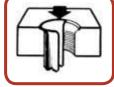
and 3/4" O.D. tubing. Includes tool case. Wt. 3.75 lbs.

376-FS For sizes 1/2", 5/8", and 3/4" 0.D. tubing. Wt. 2.0 lbs.



SELF GAUGING- Just insert tube flush with top of die for accurate flare size.





FORMS STRONGER FLARES-Stronger flares assured by smooth, even radius formed at base of every flare by engineered chamfer.

Outside Tube Diameter	(in.)	1/8	3/16	1/4	5/16	3/8	7/16	1/2	5/8	3/4	7/8	1	1-1/8
Wall Thickness	(in.)	.025	.028	.035	.035	.035	.035	.035	.049	.049	.049	.058	.058

HI-DUTY® 45° FLARING TOOL

For 3/16", 1/4", 5/16", 3/8", 1/2" and 5/8" 0.D. tubing.

300-FB

Hardened steel, chrome finished cone makes exceptionally smooth, high strength flares with a radius at base of flare — instead of the sharp angle formed by ordinary tools. Slip—on yoke permits use in tight quarters, allows flaring where there is little space between nut and tube end. New feed screw design provides smoother, easier operation. Positive gripping and self–gauging of tube for exact flare size. Sliding die blocks lock in place by lever clamp action to ensure even dispersal of force around full diameter of tube for superior grip. Wt. 1.6 lbs.

Outside Tube Diameter	(in.)	3/16	1/4	5/16	3/8	1/2	5/8
Wall Thickness	(in.)	.028	.035	.035	.035	.035	.035



FORMS STRONGER FLARES-Stronger flares assured by smooth, even radius formed at base of every flare by engineered chamfer.

45° ROL-AIR™ FLARING TOOLS

45° ROL-AIR™ FLARING TOOL

Flares and burnishes 3/16", 1/4", 5/16", 3/8", 1/2" and 5/8" 0.D. tubing.

500-FC

Faceted, hardened steel, chrome finished cone rolls out perfect 45° flares above die block, and automatically burnishes flare face reducing the need for deburring. Original wall thickness is maintained at base of flare. Slip-on yoke permits use in tight quarters, where there is little space between nut and tube end. Larger handle, with better leverage, and precision threads on feed screw make flaring effortless. Heat treated dies grip tubing without scoring. Satin chrome and black finish. Wt. 1.5 lbs.

Outside Tube Diameter	(in.)	3/16	1/4	5/16	3/8	1/2	5/8
Wall Thickness	(in.)	.028	.035	.035	.035	.035	.035

R-410A 500-FC

METRIC SIZE 45° ROL-AIR™ FLARING TOOL

500-FCM Same as 500-FC except for metric size tubing 6 mm, 8 mm, 10 mm, 12 mm 15 mm and 16 mm 0.D.

١,	~~	1	
- 5	WORKS WIT	_	(
5	R-410	Α	(
- 0	5	_	

Outside Tube Diameter	(mm)	6	8	10	12	15	16
Wall Thickness	(mm)	1.0	1.0	1.0	1.0	1.0	1.0



Flares rolled out above die bar by super-smooth faceted cone. Makes stronger flares.



Unique detention mechanism for rapid engagement and release of die blocks.

"GRABBER"™ ROL-AIR™ 45° FLARING TOOL

Universal application. Adjustable opening holds all sizes. Flares and burnishes 3/16" to 5/8" (4.75 mm to 16 mm) 0.D. tubing.

525-F


Unique, self-adjusting, tube holding mechanism permits flaring any size tubing within the range of 3/16" to 5/8" (4.75 mm to 16 mm) 0.D. Innovative, single-opening design is more compact and easier to use than conventional multi-opening flaring bars. Faceted, hardened steel, chrome finished cone rolls out and burnishes perfect 45° flare above the tube-holding mechanism reducing need for deburring. Original wall thickness is maintained at base of flare. Slip-on self-centering yoke permits use in tight quarters. Large handle, with better leverage, and precision threads on feed screw make flaring effortless. High quality construction with satin chrome and black finish. Wt. 1.75 lbs.



Outside Tube Diameter	(in.)	3/16	1/4	5/16	3/8	1/2	5/8
Wall Thickness	(in.)	.028	.035	.035	.035	.035	.035

Outside Tube Diameter	(mm)	4.75	6	8	10	12	15	16
Wall Thickness	(mm)	1.0	1.0	1.0	1.0	1.0	1.0	1.0

- (1) Insert tubing into adjustable opening of tube-holding assembly. Position end of tubing approximately 1/8" above the surface of holder.
- (2) Tighten clamp screw approximately 1/2 to 3/4 of a turn beyond free travel position to secure tubing.
- (3) Be certain flaring cone surface is oiled. Slip yoke over tube-holding assembly centering on tubing. Twist yoke clockwise to lock in position. Turn yoke handle clockwise to flare.



45° DOUBLE FLARING TOOLS

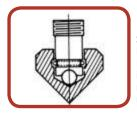
45° DOUBLE FLARING TOOL

For 3/16", 1/4", 5/16", 3/8" and 1/2" 0.D. tubing.

93-FB

Recommended for Bundy and other annealed soft steel tubing (wall thickness to .035"). Also makes single or double flares in soft copper or aluminum tubing. Small, lightweight, easy to handle. Steel yoke; swivel-type hardened steel, chrome finished flaring cone. Bar provides positive grip of tubing. Includes tool case. Wt. 3.0 lbs.

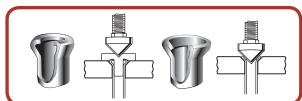
Conforms to Federal Specification GGG-F-451a, Type 1, Class 2, Style A.



SWIVEL-TYPE BALL BEARING CONE -Ball thrust bearing in flaring cone minimizes friction, makes operation easier.







DOUBLE FLARING ADAPTERS-

Screw down flaring cone with proper size adapter in tube. Retract cone, remove adapter, complete flare.

45° DOUBLE FLARING TOOL

For 1/4", 5/16", 3/8", 1/2", 5/8" and 3/4" 0.D. tubing.

195-FB

Designed for automotive air-conditioning service. Makes double flares in soft copper or aluminum tubing (wall thickness to .035"). Easy operating, ball bearing swivel-type hardened steel flaring cone with chrome finish. Quick slip-on yoke. Flaring bar offers positive grip of tubing. Also makes single flares. Includes metal tool case. Wt. 5.5 lbs.





DOUBLE FLARING ADAPTERS-

Screw down flaring cone with proper size adapter in tube. Retract cone, remove adapter, complete flare.

SWIVEL-TYPE BALL BEARING CONE -

Ball thrust bearing in flaring cone minimizes friction, makes operation easier.



37° FLARING TOOL

For 3/16", 1/4", 5/16", 3/8", 1/2" and 5/8" 0.D. tubing.

437-FB

For use with soft copper, aluminum and brass tubing. Hardened steel, chrome finished cone makes exceptionally smooth, high-strength flares with a radius at base of flare — instead of the sharp angle formed by ordinary tools. Slip-on yoke permits use in tight quarters, allows flaring where there is little space between nut and tube end. New feed screw design provides smooth, easier operation. Positive gripping and self-gauging of tube for exact flare size. Sliding die blocks lock in place by clamp action. Satin chrome and black finish. Wt. 1.75 lbs.

Outside Tube Diameter	(in.)	3/16	1/4	5/16	3/8	1/2	5/8
Wall Thickness	(in.)	.032	.032	.032	.032	.035	.035



FORMS STRONGER FLARES-Stronger flares assured by smooth, even radius formed at base of every flare by engineered chamfer.





37° ROL-AIR™ FLARING TOOL

For 3/16", 1/4", 5/16", 3/8", 1/2" and 5/8" 0.D. tubing.

For use with soft copper, aluminum and brass tubing. Faceted, hardened steel chrome finished cone rolls out perfect 37° flares above die block - then automatically burnishes flare face. Original wall thickness is maintained at base of flare. Slip-on yoke permits use in tight guarters where there is little space between nut and tube end. Larger handle, with better leverage, and precision threads on feed screw make flaring effortless. Heat treated dies firmly grip tubing. Satin chrome and black finish. Wt. 1.75 lbs.

Outside Tube Diameter	(in.)	3/16	1/4	5/16	3/8	1/2	5/8
Wall Thickness	(in.)	.032	.032	.032	.032	.035	.035

Flares rolled out above die bar by super-smooth faceted cone. Makes stronger, highly polished

METRIC SIZE 37° ROL-AIR™ FLARING TOOL

507-FBM Same as 507-FB except for metric sizes

6 mm, 8 mm, 10 mm, 12 mm, 15 mm and 16 mm 0.D. tubing.

Outside Tube Diameter	(mm)	6	8	10	12	15	16
Wall Thickness	(mm)	1.0	1.0	1.0	1.0	1.0	1.0

37° ROL-AIR™ FLARING TOOLS

For 3/16", 1/4", 5/16", 3/8", 1/2" and 5/8" 0.D. tubing.

400-F Forms 37° flares to government specifications in steel, stainless steel (including MIL-T-6845), titanium and other metal tubing. Positive stop gauge assures correct size of flare. Special burnishing action polishes flare face. Three rollers in flaring cone roll out 37° flare above die block. Roller action cuts effort required; maintains original wall thickness - eliminates stress concentration. Extension on yoke for clamping in vise. Satin chrome and black finish. Includes tool case. Wt. 2.5 lbs.

401-FA Reaming yoke for 1/4" to 5/8" O.D. tubing. Recommended for use with steel

and stainless steel tubing for proper flaring. Wt. 0.7 lbs. 402-FA Flaring and reaming kit. Contains No. 400-F Flaring Tool and No. 401-FA Reaming Yoke for 1/4" to 5/8" O.D. tubing. Includes tool case. Wt. 3.2 lbs.

Conforms to Federal Specification GGG-F-451a. Type 1, Class 1, Style A.

Outside Tube Diameter	(in.)	3/16	1/4	5/16	3/8	1/2	5/8
Wall Thickness	(in.)	.035	.049	.049	.065	.065	.065



Feed release and burnishing mechanism. Flare control gauge.



3 rollers in flaring cone. Flare formed above die block.



Feed screw controls depth of reaming.

37° HEAVY-DUTY FLARING TOOL

For 1/8", 3/16", 1/4", 5/16", 3/8" and 1/2" 0.D. tubing.

447-F Forms 37° flares in annealed stainless steel (MIL-T-6345 or AMS5566), cold drawn stainless steel and annealed copper or aluminum tubing. Built to withstand continuous rugged service. Ball thrust bearing mechanism reduces effort required. Hardened tool steel die features non-slip grip of tubing, even after repetitive flaring. Bar has vise extension. Wt. 3.25 lbs.

Outside Tube Diameter	(in.)	1/8	3/16	1/4	5/16	3/8	1/2
Wall Thickness	(in.)	.032	.032	.035	.049	.049	.049







SWIVEL-TYPE BALL BEARING CONE -Ball thrust bearing in flaring cone minimizes friction. makes operation easier.



LARGE SIZE 37° ROL-AIR™ FLARING TOOLS

For 3/4", 7/8", 1", 1-1/4", 1-1/2" and 2" 0.D. tubing.

Three cylinders in flaring cone roll out 37° flare above die block. Flares soft steel, copper, aluminum and fully annealed stainless steel tubing. Roller action reduces effort required; maintains original wall thickness; eliminates stress concentration. Feed release and burnishing action. Vise clamp extension on yoke. Heat treated dies clamp tubing without marking it. Satin chrome and black finish. Includes metal tool case.

537-F Flares and burnishes 3/4", 7/8", 1" and 1-1/4" O.D. tubing.

Wt. 13.0 lbs.

637-F Flares and burnishes 1-1/4", 1-1/2" and 2" O.D. tubing.

* Conforms to Federal Specification GGG-F-451a, Type 1, Class 1, Style B.







Flares rolled out above die bar.



Feed release and burnishing mechanism.



Outside Tube Diameter	(in.)	3/4	7/8	1	1-1/4	1-1/2	2
Wall Thickness	(in.)	.065	.065	.065	.083	.083	.083

37° PRECISION FLARING TOOL

For 1/8", 3/16", 1/4", 5/16", 3/8", 1/2", 5/8", 3/4", 1", 1-1/4" and 1-1/2" 0.D. tubing.

407-FA

Precision tool flares (37°) 1/8 hard stainless steel and other tubing to extremely close tolerances. Swivel-head clamp locks tubing in smooth-bore die blocks. Lathe-type tube feed. Flares rolled out by ball-bearing mounted concentric flaring cone. Tool must be clamped in vise. Includes metal tool case. Wt. 50.0 lbs.

Facing and deburring attachments not included with 407-FA.

407-F

Includes the 407-FA, plus these facing and deburring attachments: **S74460** Internal deburring tool for 1/8" to 1/2" O.D. tubing. **S74455** Internal deburring tool for 5/8" to 1-1/2" O.D. tubing. S74447 External deburring tool.

S74462 Facing tool.







TUBE O.D. (in.)	* WALL THICKNESS (in.)
1/8	.020, .028
3/16	.010, .028
1/4	.016, .028, .035
5/16	.035
3/8	.028, .035
1/2	.035, .049
5/8	.035, .049
3/4	.028, .035, .049
1	.028, .035
1-1/4	.035, .049
1-1/2	.035, .049, .065

^{*} In some cases these wall thicknesses can be exceeded when flaring aluminum, copper or soft steel tubing. Consult factory.

FLARING & SWAGING TOOLS

45° & 37° PRODUCTION FLARING AND SWAGING TOOL

For 3/16", 1/4", 5/16", 3/8", 1/2" and 5/8" 0.D. tubing.

Flares and swages 6 sizes of soft copper, aluminum or brass tubing. Makes both 45° and 37° single flares. Fast cam lever operation. Portable. Can be clamped in vise or bolted to bench. Change sizes quickly. Built in gauge for accurate flare size or swage

depth. Unique jaws provide a positive non-slip grip on tubing. Wt. 6.5 lbs.

Replacement parts: 560-S-03 3/16" Swaging adapter.

560-S-04 1/4" Swaging adapter.
560-S-05 5/16" Swaging adapter.
560-S-06 3/8" Swaging adapter.
560-S-10 5/8" Swaging adapter.
570348 45° Flaring cone.
570349 37° Flaring cone.

S8711201 Set of replacement dies.

Outside Tube Diameter	(in.)	3/16	1/4	5/16	3/8	1/2	5/8
Wall Thickness	(in.)	.028	.035	.035	.035	.035	.035





Swages 6 sizes.

Makes 45° & 37° flares.

METRIC BUBBLE FLARING TOOL

For soft steel or Bundy tubing 4.75 mm (3/16"), 6 mm, 8 mm and 10 mm 0.D.

293-F

Forms international standard bubble flare in one fast operation. Flares metric hydraulic brake lines used on European, Japanese and American automobiles and light trucks. This unique design makes flares on 4 sizes of tubing: 4.75 mm (3/16"), 6 mm, 8 mm and 10 mm 0.D. Will flare soft double-wall steel tubing with a wall thickness up to .028". Can also be used with soft copper and aluminum tubing. Includes tool case.

Replacement parts: S8771801 4.75 mm (3/16") adapter.

S8771701 6 mm adapter. **S8771601** 8 mm adapter. **S8771301** 10 mm adapter. **S8694401** Wing nut.









METRIC BUBBLE FLARING -Just insert tube flush with top of die for accurate flare. With proper adapter size attached, screw down flaring cone until adapter strikes flaring bar surface. Bubble flare is complete.

FLARING & SWAGING TOOLS

FLARING (45°) & SWAGING TOOL

For 1/8" to 3/4" (4 mm to 22 mm) 0.D. tubing.

275-FS

Flares and swages. Converts quickly. Screw-type feed. Ideal for use in close quarters. Two bars included cover 9 sizes. Swivel-type swaging adapters and flaring cone are hardened steel, chrome finished for easy operation. Self-centering, slip-on forged steel yoke. Includes tool case. Wt. 3.5 lbs. Flares 1/8", 3/16", 1/4", 5/16", 3/8", 7/16", 1/2", 5/8" and 3/4" O.D. Includes 5 swage adapters for 7 tube sizes: 3/16", 1/4", 5/16", 3/8", 1/2", 5/8", 3/4" O.D.

Replacement parts: 278-FS-03X04X06 Adapter

3/16", 1/4", 3/8". **278-FS-05** Adapter 5/16". **278-FS-10** Adapter 5/8". **278-FS-12** Adapter 3/4".

S38600 Flaring Cone.

278-FS-08 Adapter 1/2".

275-FSM

Metric flaring and swaging tool. Same as 275-FS except for metric sizes 4 mm, 6 mm, 8 mm, 10 mm, 12 mm, 14 mm, 15 mm, 16 mm, 18 mm and 22 mm 0.D. tubing. Includes tool case. Wt. 3.5 lbs.

Replacement parts: 278-FSM-4-6-10 Adapter

4 mm, 6 mm, 10 mm. **278-FSM-8** Adapter 8 mm. **278-FSM-12** Adapter 12 mm. **278-FSM-14** Adapter 14 mm. **278-FSM-15** Adapter 15 mm.

278-FSM-16 Adapter 16 mm. **278-FSM-18** Adapter 18 mm. **278-FSM-22** Adapter 22 mm.

S38600 Flaring Cone.





275-FS

Outside Tube Diameter	(in.)	1/8	3/16	1/4	5/16	3/8	7/16	1/2	5/8	3/4
Wall Thickness	(in.)	.020	.028	.035	.035	.035	.035	.035	.035	.035

Outside Tube Diameter	(mm)	4	6	8	10	12	14	15	16	18	22
Wall Thickness	(mm)	1.0	1.0	1.0	1.0	1.0	1.0	1.0	1.0	1.0	1.0

45° FLARING, SWAGING AND CUTTING KIT

For soft copper, aluminum, steel, stainless steel and brass tubing.

275-FSC Kit contains a TC-1000 tube cutter for 1/8" to 1-1/8" 0.D. tubing and

275-FS 45° flaring and swaging tool. Includes tool case. Wt. 3.0 lbs.

Flares: 1/8", 3/16", 1/4", 5/16", 3/8", 7/16", 1/2", 5/8"

and 3/4" O.D. tubing.

Swages: 3/16", 1/4", 5/16", 3/8", 1/2", 5/8" and 3/4"

0.D. tubing.

45° DOUBLE FLARING, SWAGING AND CUTTING KIT

275-FSCD Kit contains 275-FS, TC-1000, and double flaring adapters for 3/16", 1/4", 5/16", 3/8" and 1/2" O.D. tubing. Includes tool case.



275-FSC

FLARING & SWAGING TOOLS

175-EX XPANDR™ SWAGING/EXPANDING KIT

- Easily expands tube for braze or soldered joints in seconds.
- Floating jaw head design is self-centering for fast, accurate alignment.
- Re-rounds deformed tube ends.
- Accurate joints in seconds without using fittings.
- For soft copper and soft thin wall steel and stainless steel tubing.
- Save 60–70% of time over conventional swaging tools.
- Reduces soldering by 50% over standard fittings.
- Meets ARI tube insertion recommendations.
- Long life with high alloy hardened steel jaw segments.
- XpandR[™] Tool comes with non-slip, ergonomically designed grips.
- Includes 5 heads: 3/8", 1/2", 5/8", 3/4" and 7/8".
- Includes metal tool case.





SIX EASY STEPS:

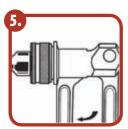
- 1. Deburr inside of tube.
- 2. To create perfectly centered capillary sockets for soldering or brazing, you must use soft copper or fully anneal end of tube to be expanded.
- **3.** Pull XpandR[™] handle up to 90-degree position. Maintain this position as you screw the appropriate size head over the center-punch and tighten.
- **4.** Insert the end of the tube over the XpandR[™] head completely.
- **5.** Pull the lever completely down.
- **6.** Return the lever to the 90-degree position. Remove expanded tube.

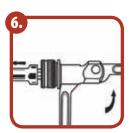












175-EX KIT INCLUDES	
175EXP	XpandR™ Pliers
175EXC	XpandR™ Case
175EX06	3/8" head
175EX08	1/2" head
175EX10	5/8" head
175EX12	3/4" head
175EX14	7/8" head
You may order kit items separately.	Kit wt. 20 lbs.

ADDITIONAL HEAD SIZES AVAILAB	LE:
175EX16	1" head
175EX18	1-1/8" head
175EX22	1-3/8" head
175EX26	1-5/8" head

TO RE-ROUND SLIGHTLY DEFORMED TUBE ENDS:

- 1. Insert deformed tube end to the first groove of head.
- **2.** Pull the lever completely down.
- 3. Return the lever to the 90-degree position. Remove expanded tube.

SWAGING TOOLS

PUNCH TYPE SWAGING TOOLS

Use these tools for making tubing connections without fittings. Enlarge end of tube, insert another tube of original O.D. size and solder together like a sweat fitting.

94-SSP 3-in-1 swaging tool for 1/2", 5/8" and 7/8" tubing. Wt. 1.0 lbs.

95-S 6-in-1 swaging tool for 3/16", 1/4", 5/16", 3/8", 1/2" and 5/8" 0.D. tubing.

Hi-alloy steel, heat-treated for rugged use. Hex design for ease of extraction.

Precision machined surface for ease of forming.

193-S Vinyl case contains 4 swaqing punches for 1/4", 3/8", 1/2"

and 5/8" O.D. tubing. Wt. 1.0 lbs.

195-SA Vise-mountable flaring bar and 4 swaging punches for 1/4",

3/8", 1/2" and 5/8" O.D. tubing. Includes metal tool case. Wt. 2.0 lbs.

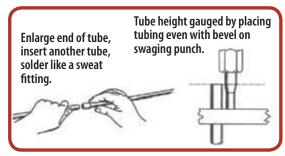
\$75531 Flaring bar only. Wt. 1.0 lb.



95-S 6 IN 1 SWAGING TOOL

Outside Tube Diameter	(in.)	3/16	1/4	5/16	3/8	1/2	5/8
Wall Thickness	(in.)	.028	.035	.035	.035	.035	.035





INDIVIDUAL SWAGING TOOLS

PART NO.	TUBE O.D. (in.)	WALL THICKNESS (in.)	WEIGHT (lbs.)
93-S-03	3/16	.028	.20
93-S-04	1/4	.035	.20
93-S-05	5/16	.035	.25
93-S-06	3/8	.035	.25
93-S-08	1/2	.035	.50
93-S-10	5/8	.035	.50
93-S-12	3/4	.035	.75
93-S-14	7/8	.045	1.0

45° SWAGING TOOL

For 1/2", 5/8" and 7/8" 0.D. tubing.

194-S Screw-type flaring and swaging tool. Far easier to work with in close

quarters than punch type tools. Perfect swaging alignment of tube every time. Hardened steel chrome finished adapters change quickly. Includes

tool case. Wt. 2.0 lbs.

Replacement parts: 278-FS-08 Adapter 1/2".

278-FS-10 Adapter 5/8". **278-FS-14** Adapter 7/8".



TUBE WORKING KITS

CUTTING AND FLARING KITS

Each kit contains a TC-1000 tube cutter for 1/8" to 1-1/8" 0.D. tubing and a 45° or 37° flaring tool. Includes tool case.

PART NO.	TUBE CUTTER	FLARING TOOL	RANGE OF FLARING TOOL (in.)	WEIGHT (lbs.)
120-F	TC-1000	375-FS (45°)	1/8, 3/16, 1/4, 5/16, 3/8, 7/16, 1/2, 5/8, 3/4 0.D.	2.75
122-FA	TC-1000	437-FB (37°)	3/16, 1/4, 5/16, 3/8, 1/2, 5/8 0.D.	2.75
123-FA	TC-1000	300-FB (45°)	3/16, 1/4, 5/16, 3/8, 1/2, 5/8 0.D.	2.75
124-FA	TC-1000	500-FC (45° Rol-Air™)	3/16, 1/4, 5/16, 3/8, 1/2, 5/8 0.D.	2.75
1226-FA	TC-1000	195-FC (45°)	3/16, 1/4, 5/16, 3/8, 7/16, 1/2, 5/8 0.D.	3.0







120-F

TUBE WORKING KITS

45° FLARING, SWAGING AND CUTTING KIT

For soft copper, aluminum, steel, stainless steel and brass tubing.

275-FSC

Kit contains a TC-1000 tube cutter for 1/8" to 1-1/8" 0.D. tubing and 275-FS 45° flaring and swaging tool. Includes tool case. Wt. 3.0 lbs.

Flares: 1/8", 3/16", 1/4", 5/16", 3/8", 7/16", 1/2", 5/8"

and 3/4" 0.D. tubing.

Swages: 3/16", 1/4", 5/16", 3/8", 1/2", 5/8" and 3/4"

0.D. tubing.

45° DOUBLE FLARING, SWAGING AND CUTTING KIT

275-FSCD Kit contains 275-FS, TC-1000, and double flaring adapters for 3/16", 1/4", 5/16", 3/8" and 1/2" O.D. tubing. Includes tool case.



275-FSC

FLAREPRO™ FOUR-IN-ONE FLARING & SWAGING KIT

For copper, aluminum, steel, stainless steel and other metal tubing.

2000-FS

Individual size jaw sets are used for positive clamping compactness and operating convenience.

Socket head screws are provided for clamping the jaws to the yoke and feeding the tube forming components. The screws are hand turned for all free travel movement when advancing or retracting.

A hex socket and 3/8" square drive ratchet are furnished for easy operation of the threaded members under load. Tube forming components (flaring cones, double flaring adapters and swaging adapters) are retained on the feed screw by a ball detent mechanism and can be snapped on and off for quick change as required.

The tool is designed to permit hand-held or vise-mounted operation. Includes tool case. Wt. 7.0 lbs.

Flaring - 37° and 45°: Flares soft copper, brass, aluminum, steel and stainless steel in nine tube sizes: 1/8″, 3/16″, 1/4″, 5/16″, 3/8″, 7/16″, 1/2″, 5/8″ and 3/4″ 0.D. tubing.

Double Flaring - 45° Only: Double flares soft copper, aluminum and steel (Bundy or G.M. to .035 wall) in seven tube sizes: 3/16", 1/4", 5/16", 3/8", 1/2", 5/8" and 3/4" 0.D. tubing.

Swaging: Swages soft copper, aluminum and brass in seven tube sizes: 3/16″, 1/4″, 5/16″, 3/8″, 1/2″, 5/8″ and 3/4″ 0.D. tubing.



2000-FS

Flaring

Outside Tube Diameter	(in.)	1/8	3/16	1/4	5/16	3/8	7/16	1/2	5/8	3/4
Wall Thickness	(in.)	.020	.028	.035	.035	.035	.035	.035	.049	.049

Swaging

Outside Tube Diameter	(in.)	3/16	1/4	5/16	3/8	1/2	5/8	3/4
Wall Thickness	(in.)	.028	.035	.035	.035	.035	.035	.035

TUBING TOOL SELECTOR

	TUBING TOOL	SELECTOR					COL	TUBE MATERI <i>A</i> Per	\L		
						TYPE K	COF	TER	TYPE L		Ι
T00L	PART NO.	PAGE NO.	SIZE RANGE TUBE O.D. (in.)	ANNEALED GENERAL PURPOSE	SOFT	BENDING TEMPER-HARD	HARD	SOFT	BENDING TEMPER-HARD	HARD	TYPE M
ube Cutters	TC-1000	4	1/8 - 1-1/8	•	•	•	•	•	•	•	•
Metal Tubing	TC-1050	5	1/8 - 5/8	•	•	•	•	•	•	•	•
	TC-1550 TC-2050	<u>3</u> 5	1/8 - 1-1/8 3/16 - 7/8	•	•	•	•	•	•	•	•
	TC-3050	5	1/8 - 1-1/8	•	•	•	•	•	•	•	•
	174-F	6	3/8 - 1-1/8	•	•	•	•	•	•	•	•
	206-FB 227-FA	6 4	3/8 - 2-5/8 1/8 - 3/4	•	•	•	•	•	•	•	•
	312-FC	4	1/4 - 1-5/8								•
	406-FA	6	2 - 4-1/8	•	•	•	•	•	•	•	
ube Cutters	206-FBP	6	3/8 - 2-5/8	• (5)	• (5)	•(5)	• (5)	• (5)	• (5)	• (5)	• (5)
hermoplastic Jubber Hose	307-FP 327-FP	<u>7</u>	1/16 - 1/2 (4) 1/8 - 13/16 (4)								
aw Vise	384-FA	6	1/8 - 1-1/2	•	•	•	•	•	•	•	•
ending Tools	101-F	10	1/4 - 5/8	•	•	•		•	•		
	102-F 112-F	10 10	1/4 - 7/8	•	•	•		•	•		
	163-F	10	1/4 - 5/8	•	-						
	201-F	10	1/4 - 7/8	•	•	•		•	•		
	260-FHA	14	1/4 - 7/8	•	•	•		•	•		
	270-F 350-FHA	15 14	3/8 - 1-1/8 1/4 - 3/4	•	•	•	•	•	•	•	
	360-FHA	14	3/8 - 3/4	_	•	-		•			
	364-FH	11	1/8 - 3/16	•	•			•			
	364-FHA	11	1/4 - 1 (3)	•	•			•			
	364-FHAM 364-FHB	11 11	6 - 12 mm 1/4 - 1/2	•	•	+		•			
	364-FHBM	11	6 - 12 mm			1					
	367-FH	10	1/8, 3/16, 1/4	•	•			•			
	368-FH	10	3/16, 1/4, 5/16, 3/8	•	•			•			
	370-FH 470-FH	10 9	3/16, 1/4, 3/8, 1/2 3/16, 1/4, 5/16, 3/8	•	•			•			
	564-FH	13	3/8, 1/2	•	•	•		•	•	•	
	600-F	16	1/4 - 3/4	•	•			•			
	664-FH 664-FH(Metric)	12 12	1/4, 3/8, 1/2 6 - 12 mm	•	•			•			
	700-F	16	1/4 - 3/4	•	•			•			
7° Flaring Tool	400-F	21	3/16 - 5/8	•	•	•		•	•		(2)
	407-FA	22	1/8 - 1-1/2	•	•	•		•	•		(2)
	437-FB 447-F	20 21	3/16 - 5/8 1/8 - 1/2	•	•			•	•		(2)
	507-FB	20	3/16 - 5/8		•						(2)
	507-FBM	20	6 - 16 mm	•	•	•		•	•		(2)
	555-FS	23	3/16 - 5/8	•	•	•		•	•		(2)
	537-F 637-F	22	3/4 - 1-1/4 1-1/4 - 2	•	•	•		•	•		(2)
	2000-FS	28	1/8 - 3/4	•	•				•		(2)
5° Flaring Tool	103-FS	17	3/4 - 1	•	•	•		•	•		(2)
	195-FC 203-FA	17 17	3/16 - 5/8 5/8 - 1-1/8	•	•	•		•	•		(2)
	275-FS	24	1/8 - 3/4	•	•			•	•		(2)
	275-FSM	24	4 - 22 mm	•	•	•		•	•		(2)
	296-FC	17	3/16 - 5/8	•	•	•		•	•		(2)
	300-FB 375-FS	17 17	3/16 - 5/8 1/8 - 3/4	•	•	•		•	•		(2)
	376-FS	17	1/2 - 3/4	•	•	•		•			(2)
	395-FAM	17	4 - 16 mm	•	•	•		•	•		(2)
	500-FC	18	3/16 - 5/8	•	•	•		•	•		(2)
	500-FCM 525-F	18 18	6 - 16 mm 3/16 - 5/8	•	•	•		•	•		(2)
			4. 75 - 16 mm								(2)
	555-FS	23	3/16 - 5/8	•	•	•		•	•		(2)
5° Double	2000-FS 93-FB	28 19	1/8 - 3/4 3/16 - 1/2	•	•	•		•	•		(2)
aring Tools	195-FB	19	1/4 - 3/4	•				•			
	2000-FS	28	3/16 - 3/4	•				•			
eaming and	208-F	32	3/16 - 1-1/2	•	•	•	•	•	•	•	•
eburring Tools	208-FSS 210-F	32 32	3/16 - 1-1/2	•	•	•	•	•	•	•	•
ube Constrictor	TC-1020	4	1/8 - 1-1/8		•						
waging Tools	93-S	26	3/16 - 7/8	•	•			•			
	94-SSP 95-S	26	1/2, 5/8, 7/8	•	•	1		•			
	95-S 193-S	26 26	3/16 - 5/8 1/4 - 5/8	•	•	+		•	+		
	194-S	26	1/2 - 7/8	•	•			•			
	195-SA	26	1/4 - 5/8	•	•			•			
	275-FS 555-FS	24	3/16 - 3/4 3/16 - 5/8	•	•	+		•	+		
	2000-FS	28	3/16 - 3/4	•	•	+		•	+ +		
letric Bubble	293-F	23	4.75 - 10 mm	•				•			

⁽¹⁾ Heavy duty cutting wheel No. 575046 is recommended for continuous service with steel, stainless steel, monel, titanium and hard temper copper tubing.
(2) Type M tubing should be torch annealed before flaring.
(3) No. 364-FHA, 5/8" - 1" Size should be used only with annealed (softened) non-ferrous tubing.
(4) Not to be used with metal reinforced hose.
(5) When cutting metallic tubing you must switch to standard wheel furnished.

TUBING TOOL SELECTOR

TUBING TOOL SELECTOR			TUBE MATERIAL							
TOOL	PART NO.	PAGE NO.	SIZE RANGE TUBE O.D. (in.)	ANNEALED ALUMINUM (SOFT)	ANNEALED Brass (SOFT)	SAE 1020 STEEL (SOFT)	BRAZED- BUNDY WELD GM STEEL	STAINLESS STEEL ANNEALED (SOFT)	STAINLESS STEEL (1/8 HARD)	TITANIUM
Tube Cutters	TC-1000	4	1/8 - 1-1/8	•	•	•	•	(1)	(1)	(1)
Metal Tubing	TC-1050 TC-1550	5 3	1/8 - 5/8 1/8 - 1-1/8	•	•	•	•	(1)	(1)	(1)
	TC-2050	5	3/16 - 7/8	•	•	•	•	(1)	(1)	(1)
	TC-3050 174-F	<u>5</u>	1/8 - 1-1/8 3/8 - 1-1/8	•	•	•	•	(1)	(1) •	(1)
	206-FB	6	3/8 - 2-5/8	•	•	•	•			
	227-FA 312-FC	4 4	1/8 - 3/4 1/4 - 1-5/8	•	•	•	•	(1)	(1) •	(1)
	406-FA	6	2 - 4-1/8	•	•	•	•	•	•	•
Tube Cutters Thermoplastic	206-FBP 307-FP	<u>6</u> 7	3/8 - 2-5/8 1/16 - 1/2 (4)	•(5)	• (5)	• (5)	•(5)	•(5)	•(5)	•(5)
Rubber Hose	327-FP	7	1/8 - 13/16 (4)							
Saw Vise	384-FA 101-F	6 10	1/8 - 1-1/2	•	•	•	•	•	•	•
Bending Tools	101-F 102-F	10	1/4 - 5/8 1/4 - 7/8	•	•					
	112-F	10	1/4 - 3/8	•	•					
	163-F 201-F	10 10	1/4 - 5/8 1/4 - 7/8	•	•					
	260-FHA	14	1/4 - 7/8	•	•	•	•			
	270-F 350-FHA	15 14	3/8 - 1-1/8 1/4 - 3/4	•	•	•	•	•	•	•
	360-FHA	14	3/8 - 3/4	•						
	364-FH 364-FHA	11 11	1/8 - 3/16 1/4 - 1 (3)	•	•	•	•	•		
	364-FHAM	11	6 -12 mm		•	•				
	364-FHB 364-FHBM	11 11	1/4 - 1/2 6 -12 mm	•	•	•	•	•		
	367-FH	10	1/8, 3/16, 1/4	•	•	•	•	•		
	368-FH	10	3/16, 1/4, 5/16, 3/8		•	•	•			
	370-FH 470-FH	10 9	3/16, 1/4, 3/8, 1/2 3/16,1/4, 5/16, 3/8	•	•	•				
	564-FH	13	3/8, 1/2	•	•	•	•	•	•	•
	600-F 664-FH	16 12	1/4 - 3/4	•	•	•	•	•	•	•
	664-FH(Metric)	12	6 - 12 mm	•	•	•	•	•	•	•
37° Flaring Tool	700-F 400-F	16 21	1/4 - 3/4 3/16 - 5/8	•	•	•	•	•	•	•
57 Harring 1001	407-FA	22	1/8 - 1-1/2					•	•	
	437-FB 447-F	20 21	3/16 - 5/8 1/8 - 1/2	•		•	•	•	•	•
	507-FB	20	3/16 - 5/8							
	507-FBM 555-FS	20	6 - 16 mm 3/16 - 5/8	•	•					
	537-F	22	3/4 - 1-1/4			•	•	•	•	•
	637-F 2000-FS	22 28	1-1/4 - 2 1/8 - 3/4	•	•	•	•	•	•	•
45° Flaring Tool	103-FS	17	3/4 - 1	•	•		•	•	•	
	195-FC 203-FA	17 17	3/16 - 5/8 5/8 - 1-1/8	•	•					
	275-FS	24	1/8 - 3/4	•	•					
	275-FSM	24	4 - 22 mm	•	•					
	296-FC 300-FB	17 17	3/16 - 5/8 3/16 - 5/8	•	•					
	375-FS	17	1/8 - 3/4	•	•					
	376-FS 395-FAM	17 17	1/2 - 3/4 4 - 16 mm	•	•					
	500-FC	18	3/16 - 5/8	•	•					
	500-FCM 525-F	18 18	6 - 16 mm 3/16 - 5/8	•	•					
			4. 75 - 16 mm	•	•					
	555-F 2000-FS	23 28	3/16 - 5/8 1/8 - 3/4	•	•	•	•	•	•	•
45° Double	93-FB	19	3/16 - 1/2	•						
Flaring Tools	195-FB 2000-FS	19 28	1/4 - 3/4 3/16 - 3/4	•	•	•	•			
Reaming and	208-F	32	3/16 -1-1/2	•						
Deburring Tools	208-FSS 210-F	32 32	3/16 -1-1/2	•	•	•	•	•	•	•
Tube Constrictor	TC-1020	4	1/8 - 1-1/8	•						
Swaging Tools	93-S 94-SSP	26 26	3/16 - 7/8 1/2, 5/8, 7/8	•	•					
	95-S	26	3/16 - 5/8	•	•					
	193-S	26	1/4 - 5/8	•	•					
	194-S 195-SA	26 26	1/2 - 7/8 1/4 - 5/8	•	•					
	275-FS	24	3/16 - 3/4	•	•					
	555-FS 2000-FS	23 28	3/16 - 5/8 3/16 - 3/4	•	•					
Metric Bubble	293-F	23	4.75 - 10 mm	•	•	•	•			
Flaring Tool	now duty cutting whool I		and od for continuous con							

⁽¹⁾ Heavy duty cutting wheel No. 575046 is recommended for continuous service with steel, stainless steel, monel, titanium and hard temper copper tubing.
(2) Type M tubing should be torch annealed before flaring.
(3) No.364-FHA, 5/8" - 1" Size should be used only with annealed (softened) non-ferrous tubing.
(4) Not to be used with metal reinforced hose.
(5) When cutting metallic tubing you must switch to standard wheel furnished.

TESTING AND SERVICE TOOLS

PINCH-OFF TOOL

For 1/4" to 1/2" 0.D. tubing.

Temporarily closes soft copper, aluminum or steel tubing so no liquid or gas passes sealed part. Lets you disconnect line while making repairs without loss of liquid or gas. Forming holes for 1/4", 5/16", 3/8" and 1/2" 0.D. tubing.

105-FF Pinch-Off Tool for 1/4", 5/16", 3/8" and 1/2" O.D. tubing. Wt. .75 lbs.



TUBING TEST PLUGS

For 1/4" to 1-5/8" 0.D. tubing.

For temporary shut-off of tubing without pinching it off or installing a valve. Especially handy for plumbing, heating, refrigeration and instrumentation when troubleshooting for leaks. Lightweight, fast acting, dependable. Insert plug in tube end and tighten wing nut. Expander seals tube and holds pressures to 100 PSI.

142-F 3-Pc. test plug kit for 1/2", 5/8" and 7/8" 0.D. tubing. Wt. .5 lbs.

INDIVIDUAL TEST PLUGS

PART NO.	TUBE O.D. (in.)	MIN I.D. DIA. (in.)	MAX I.D. DIA. (in.)	WEIGHT EACH (oz.)	REPLACEMENT SLEEVE
140-F-04	1/4	.171	.190	.5	S62641
140-F-06	3/8	.265	.315	.75	S62648
140-F-08	1/2	.390	.436	1.0	S62655
140-F-10	5/8	.515	.545	1.5	S62661
140-F-12	3/4	.640	.745	2.0	S62666
140-F-14	7/8	.734	.995	3.0	S66434
140-F-18	1-1/8	.984	1.245	4.0	S66435
140-F-22	1-3/8	1.218	1.270	4.0	S71174
140-F-26	1-5/8	1.453	1.505	5.0	S71177



45° REFACING TOOL

For 1/4", 5/16", 3/8" and 1/2" SAE 45° flare fittings.

Makes nicked or marred seats on brass and other nonferrous fittings and valves as good as new. Precision feed. Replaceable cutter.

345-FA With cutter and adapters for 1/4", 5/16", 3/8",1/2" and 5/8" fittings. Includes metal tool case. Wt. 2.0 lbs.

Replacement Parts: 346-F-04 Adapter 1/4"

346-F-05 Adapter 5/16" 346-F-06 Adapter 3/8" 346-F-08 Adapter 1/2" 346-F-10 Adapter 5/8" 563412 Cutter



TUBE DEBURRING

DEBURRING TOOL

210-F

The rotary style blade is perfect for removing burrs from holes and edges. Large ergonomic handle reduces user fatigue. Ships complete with two heavy duty blades – extra blade stores inside the handle. For copper, steel, aluminum, zinc, cast iron, brass and plastic tubing. Length 5–3/4". Wt. 1.5 oz.







S10001087 - Deburr Replacement Blade

INNER-OUTER REAMING AND DEBURRING TOOLS

For 3/16" to 1-1/2" (5 mm to 38 mm) 0.D. tubing.

Reams both inside and outside edges of tube at a 60° included angle with 3 hardened cutting blades. Tough die cast body. Deburrs both clockwise and counterclockwise. Fluted body is shaped to fit comfortably in palm.

208-F Reamer for copper, aluminum and brass tubing. Hardened steel cutter blades. Blue finish. Wt. .63 lbs.

208-FSS Reamer for aircraft grade stainless steel tubing, hard or soft copper, aluminum, brass and steel tubing. Tungsten hardened tool steel cutter blades. Black finish. Wt. .63 lbs.



WRENCHES

WRENCHES

127-C0

For Refrigeration and Air Conditioning Service.

127-C Compressor access valve wrench. Chrome plated. Has 1/4", 3/8", 3/16" and 5/16" square drive ratchets and is specially designed for use on compressors with access valves in hard to reach places. Reversible ratchets.

Same as 127-C except with unique 25° offset that provides additional convenience in hard to reach places.



Square ratchet drives for use on compressors

O O IMPERIAL O JAL

Reversible ratchets

with access valves in hard to reach places

- **124-C** Combination wrench with the four sizes most needed for servicing air-conditioning and refrigerator equipment:
 - 9/16" hex for dust cap on access valves and plug oil check on compressor.
 - 1/2" hex for compressor mounting bolts.
 - 1/4" square for valve stem and service valves and old style compressor valves.
 - 3/16" square for valve refrigerant charging tanks.



Rugged, steel forged wrench with four sizes covering almost any application.
Ratchet has 1/4" square drive on one end; other end has 3/16" and 5/16" square openings, plus 9/16" hex opening.



125-C

127-C

126-C Economy compressor access valve wrench. Chrome plated. Has 1/4", 3/8", 3/16" and 5/16" square drive ratchets and is specially designed for use on compressors with access valves in hard to reach places. Reversible ratchets.



126-C

IMPERIAL® TOOL BAG

15-POCKET PROFESSIONAL TOOL BAG TB-52 Tool Bag

- •8"W x 16"L x 11"D.
- Double layered ballistic nylon.
- · Wide opening mouth.
- Padded handles and 48" shoulder strap.
- Designed to hold tools.
- Tools not included!



RATCHET WRENCHES

195-F KWIK-TITE® RATCHET WRENCHES

For 5/16" to 2-1/4" and 7 mm to 32 mm hex sizes.

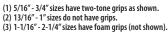
The Kwik-Tite ratchet wrench speeds installation of tube fittings and valves, hex nuts, bolts and fasteners. This unique wrench, with its open jaw design, makes it easy to slip onto fittings and fasteners, even in tight quarters. Flips quickly into tightening position with a sure grip on all hex surfaces.

12-point contact distributes torque pressures evenly on the flats of the hex, not at the corners. Eliminates warping and distorting of fittings and fasteners. Because of the Kwik-Tite ratchet action, tightening jobs are easier and faster.

Kwik-Tite wrenches are constructed for rugged use. Jaws are hardened steel. Handles are made of heavy gauge alloy steel, with a black oxide finish.

SAE

PART NO.	HEX SIZE (in.)	OVERALL LENGTH (in.)
195-F 05	5/16	5-1/2
195-F 06	3/8	5-1/2
195-F 07	7/16	5-3/8
195-F 08	1/2	5-1/2
195-F 09	9/16	7-1/4
195-F 10	5/8	7-5/32
195-F 11	11/16	7-1/4
195-F 12	3/4	7-5/16
195-F 13	13/16	9-1/8
195-F 14	7/8	9-3/32
195-F 15	15/16	9-1/4
195-F 16	1	9-9/32
195-F 17	1-1/16	13.59
195-F 18	1-1/8	13.59
195-F 19	1-3/16	13.59
195-F 20	1-1/4	13.59
195-F 22	1-3/8	13.84
195-F 24	1-1/2	13.84
195-F 26	1-5/8	13.84
195-F 28	1-3/4	14.21
195-F 30	1-7/8	14.21
195-F 32	2	14.21
195-F 34	2-1/8	14.53
195-F 36	2-1/4	14.53



METRIC

PART NO.	HEX SIZE	OVERALL LENGTH (mm)	OVERALL LENGTH (in.)
195-F 07 mm	7	140.72	5.54
195-F 08 mm	8	140.72	5.54
195-F 09 mm	9	140.72	5.54
195-F 10 mm	10	140.72	5.54
195-F 11 mm	11	140.72	5.54
195-F 12 mm	12	140.72	5.54
195-F 13 mm	13	140.72	5.54
195-F 14 mm	14	187.45	7.38
195-F 15 mm	15	187.45	7.38
195-F 16 mm	16	187.45	7.38
195-F 17 mm	17	187.45	7.38
195-F 18 mm	18	187.45	7.38
195-F 19 mm	19	187.45	7.38
195-F 21 mm	21	237.50	9.35
195-F 22 mm	22	237.50	9.35
195-F 23 mm	23	237.50	9.35
195-F 24 mm	24	237.50	9.35
195-F 27 mm	27	345.19	13.59
195-F 30 mm	30	345.19	13.59
195-F 32 mm	32	345.19	13.59

^{(1) 7} mm - 19 mm sizes have two-tone grips as shown.

(2) 21 mm - 24 mm sizes do not have grips. (3) 27 mm - 32 mm sizes have foam grips (not shown).





195-F 22 mm







KWIK-TITE® RATCHET WRENCH KITS

PART NO.	DESCRIPTION	WEIGHT (lbs.)
195-4STDS KIT	4-Pc. SAE kit for refrigeration in pouch. Contains 5/8", 13/16", 15/16", and 1-1/16" wrenches. (Not shown).	2.3
195-5STDM KIT	5-Pc. metric kit in pouch. Contains 10 mm, 11 mm, 12 mm, 13 mm and 14 mm wrenches.	2
195-7STDS KIT	7-Pc. SAE kit in pouch. Contains 3/8", 7/16", 1/2", 9/16", 5/8",11/16" and 3/4" wrenches.	2.5





800 SERIES DEEP DRAW 4-VALVE MANIFOLD

- **4-Valve Efficiency** Vacuum, low side, high side, and refrigerant lines are individually connected and controlled. No need to switch charging lines.
- 4 Times Faster Evacuation 3/8" vacuum port and oversize internal passages evacuate systems four times faster than ordinary manifolds. 3/8" port has greater area than combined inlets of high and low side lines.
- **Unique Deep Draw Vacuum Valve Design** Proven diaphragm-type, soft-seat valves require only fingertip pressure to close completely. One turn to full open/close. Superior for deep vacuum service.
- **Precision Gauges & Protective Boots** Unique design with easy to read color-coded scales provides superior resistance to shock, vibration and pulsation for superior performance and extended gauge life.
- **PolarShield® Hi-Performance Hoses 90** PSI working pressure, 4,000 PSI burst pressure (not all models include hose).
- Ergonomic Handles Durable, soft-touch non-slip surface, even with oily fingers.
- Swivel Hanger

Gauge boots are standard on 4-valve manifolds

Rugged lightweight body features laser-etched graphics

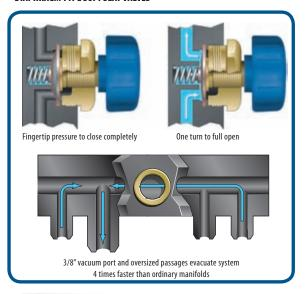
Non-flutter gauges with high-visibility faceplate 800 PSI working and 4,000 PSI burst pressure hoses Stand details Diaphragm design allows finger touch operation and 1 turn for full open

800 SERIES DEEP DRAW 4-VALVE MANIFOLD - See page 44 for additional models and details

PART NO.	REFRIGERANT	CHARGING LINES	MANIFOLD PORT CONNECTIONS
820-C*	R-12, R-22, R-502		1/4" & 3/8" SAE
820-CS* (w/Sight Glass)	R-12, R-22, R-502		1/4" & 3/8" SAE
821-C*	R-12, R-22, R-502	4-60" (3/8" VAC)	1/4" & 3/8" SAE
821-CS* (w/Sight Glass)	R-12, R-22, R-502	4-60" (3/8" VAC)	1/4" & 3/8" SAE
822-C (w/Carrying Case)	R-12, R-22, R-502	4-60" (3/8" VAC)	1/4" & 3/8" SAE
829-C*	R-12, R-22, R-502	3-60" w/Low Loss Shut-Off Couplers,	1/4" & 3/8" SAE
		1-60" 3/8" VAC Line	
830-CKP*	R-134a		1/4" & 3/8" SAE
830-CKPS* (w/Sight Glass)	R-134a		1/4" & 3/8" SAE
831-CKP*	R-134a	4-60" (3/8" VAC)	1/4" & 3/8" SAE
831-CKPS* (w/Sight Glass)	R-134a	4-60" (3/8" VAC)	1/4" & 3/8" SAE
840-C*	R-410A		1/4" & 3/8" SAE
841-C*	R-410A	4-60" (3/8" VAC)	1/4" & 3/8" SAE
841-CM	R-410A	4-60" (B, R: 1/4" x 5/16" SAE,	1/4" & 3/8" SAE
		Y: 1/4" x 1/4", 3/8" VAC Line)	
842-C*	R-410A	3-60" w/Low Loss Ball Valve Shut-Off,	1/4" & 3/8" SAE
		1-60" 3/8" VAC Line	
844-C*	R-410A, R-22, R-404A	4-60" (3/8" VAC)	1/4" & 3/8" SAE
844-CS* (w/Sight Glass)	R-410A, R-22, R-404A	4-60" (3/8" VAC)	1/4" & 3/8" SAE
845-C*	R-410A, R-22, R-404A		1/4" & 3/8" SAE
846-C*	R-410A, R-22, R-404A	3-60" w/Low Loss Ball Valve Shut-Off,	1/4" & 3/8" SAE
		1-60"3/8"VAC Line	
850-C*	R-404A, R-507, R-134a		1/4" & 3/8" SAE
851-C*	R-404A, R-507, R-134a	4-60" (3/8"VAC)	1/4" & 3/8" SAE
852-C*	R-404A, R-507, R-134a	3-60" w/Low Loss Shut-Off Couplers,	1/4" & 3/8" SAE
		1-60"3/8"VAC Line	
853-C (w/Carrying Case)	R-404A, R-507, R-134a	4-60" (3/8" VAC)	1/4" & 3/8" SAE

 $^{^{\}ast}$ Add "C" suffix for clamshell packaging

DIAPHRAGM TYPE SOFT SEAT VALVES







700 SERIES KWIK-CHARGER™MANIFOLD

Charging the system is faster and easier than ever using Imperial® manifolds with built-in liquid low side charger.

- **Dual Action Valve** Operates as a conventional manifold, or engage the special control valve and the manifold accepts liquid refrigerant from cylinder and discharges into the low side of the system. Charging rate is up to eight times faster than vapor charging.
- **Safe** Internal metering element reduces liquid flow to a level below capacity of the compressor. Assures a safe, fast charge without endangering the compressor.
- **All-In-One** No connecting or disconnecting special adapters for charging new blended refrigerants.
- No Pressure Drop-In Cylinder No need to heat refrigerant cylinder.
- Works With All Refrigerants CFC, HFC, HCFC, Zeotropic and Azeotropic.
- Filters In All Manifold Port Fittings To keep out particulate material that may be present during recovery or reclaim or in recovered refrigerant. Filters are easily serviceable.
- Deep Vacuum Valve Design Proven diaphragm-type, soft-seat valves require only fingertip pressure to close completely. One turn to full open/close. Superior for deep vacuum service.
- **Precision Gauges & Protective Boots** Unique gauges provide superior resistance to shock, vibration & pulsation for accurate performance and extended gauge life.
- **PolarShield® Hi-Performance Hoses Na** 800 PSI working pressure, 4,000 PSI burst pressure (not all models include hose).
- Ergonomic Handles Durable, soft-touch non-slip surface, even with oily fingers.
- Swivel Hanger

Rugged lightweight body features laser-etched graphics

700 SERIES KWIK-CHARGER™MANIFOLD - See page 44 for details

PART NO.	REFRIGERANT	CHARGING LINES	MANIFOLD PORT CONNECTIONS
715-CC	R-410A, R-22, R-404A		1/4"SAE
717-CC	R-410A, R-22, R-404A	3-60"	1/4" SAE
718-CC	R-410A, R-22, R-404A	3-60" w/Low Loss Ball Valve Shut-Off	1/4" SAE
720-CC	R-12, R-22, R-502		1/4" SAE
721-CC	R-12, R-22, R-502	3-60"	1/4" SAE
725-CC	R-12, R-22, R-502	3-60" w/Low Loss Shut-Off Couplers	1/4" SAE
740-CBC	R-404A, R-407C, R-134a		1/4" SAE
745-CBC	R-410A		1/4" SAE
745-CKPC	R-410A	3-60" (1/4" x 5/16")	1/4" SAE
750-CC	R-404A, R-507, R-134a		1/4" SAE
751-CC	R-404A, R-507, R-134a	3-60"	1/4" SAE
755-CC	R-404A, R-507, R-134a	3-60" w/Low Loss Shut-Off Couplers	1/4" SAE
762-CKPC	R-404A, R-507, R-22	3-60"	1/4" SAE

Sauge boots are standard with all Kwik-Charger™ manifolds

Larger knobs with soft-touch grip surface

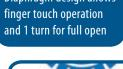
Larger knobs with soft-touch grip surface

PATENTED

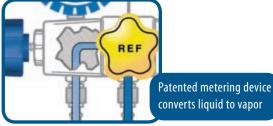
800 PSI working and 4,000 PSI burst pressure hoses

Diaphragm design allows

Integrated patented feature allows charging



Integrated patented feature allows charging up to 8x faster





All Kwik-Charger™ manifolds are in clamshell packaging

600 SERIES 4-VALVE MANIFOLD

- **4-Valve Efficiency** Vacuum, low side, high side, and refrigerant lines are individually connected and controlled. No need to switch charging lines.
- 4 Times Faster Evacuation 3/8" vacuum port and oversize internal passages evacuate systems four times faster than ordinary manifolds. 3/8" port has greater area than combined inlets of high and low side lines.
- **Deep Vacuum Valve Design** Proven diaphragm-type, soft-seat valves require only fingertip pressure to close completely. One turn to full open/close. Superior for deep vacuum service.
- **Precision Gauges & Protective Boots** Unique design with easy to read color-coded scales provides superior resistance to shock, vibration and pulsation for superior performance and extended gauge life.
- **PolarShield® Hi-Performance Hoses National Polar Shield® Hi-Performance Hoses National Polar Shield® Hi-Performance Hoses National Polar Shield® Polar Shield® Hi-Performance Hoses National Polar Shield® Polar Shield® National Polar S**
- Ergonomic Handles Durable, soft-touch non-slip surface, even with oily fingers.
- Swivel Hanger

Gauge boots are standard on 4-valve manifolds

Rugged lightweight body features laser-etched graphics

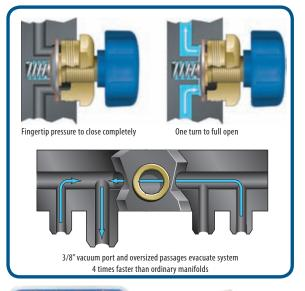


600 SERIES 4-VALVE MANIFOLD - See page 44-45 for additional models and details

PART NO.	REFRIGERANT	CHARGING LINES	MANIFOLD PORT CONNECTIONS
620-C*	R-12, R-22, R-502		1/4" & 3/8" SAE
620-CS* (w/Sight Glass)	R-12, R-22, R-502		1/4" & 3/8" SAE
621-C*	R-12, R-22, R-502	4-60" (3/8" VAC)	1/4" & 3/8" SAE
621-CS* (w/Sight Glass)	R-12, R-22, R-502	4-60" (3/8" VAC)	1/4" & 3/8" SAE
622-C (w/Carrying Case)	R-12, R-22, R-502	4-60" (3/8" VAC)	1/4" & 3/8" SAE
629-C*	R-12, R-22, R-502	3-60" w/Low Loss Shut-Off Couplers,	1/4" & 3/8" SAE
		1-60" 3/8" VAC Line	
630-CKP*	R-134a		1/4" & 3/8" SAE
630-CKPS* (w/Sight Glass)	R-134a		1/4" & 3/8" SAE
631-CKP*	R-134a	4-60" (3/8" VAC)	1/4" & 3/8" SAE
631-CKPS* (w/Sight Glass)	R-134a	4-60" (3/8" VAC)	1/4" & 3/8" SAE
640-C*	R-410A		1/4" & 3/8" SAE
641-C*	R-410A	4-60" (3/8" VAC)	1/4" & 3/8" SAE
642-C*	R-410A	3-60" w/Low Loss Ball Valve Shut-Off,	1/4" & 3/8" SAE
		1-60" 3/8" VAC Line	
644-C*	R-410A, R-22, R-404A	4-60" (3/8" VAC)	1/4" & 3/8" SAE
644-CS* (w/Sight Glass)	R-410A, R-22, R-404A	4-60" (3/8" VAC)	1/4" & 3/8" SAE
645-C*	R-410A, R-22, R-404A		1/4" & 3/8" SAE
646-C*	R-410A, R-22, R-404A	3-60" w/Low Loss Ball Valve Shut-Off,	1/4" & 3/8" SAE
		1-60"3/8"VAC Line	
650-C*	R-404A, R-507, R-134a		1/4" & 3/8" SAE
651-C*	R-404A, R-507, R-134a	4-60" (3/8" VAC)	1/4" & 3/8" SAE
652-C*	R-404A, R-507, R-134a	3-60" w/Low Loss Shut-Off Couplers,	1/4" & 3/8" SAE
		1-60"3/8"VAC Line	
653-C (w/Carrying Case)	R-404A, R-507, R-134a	4-60" (3/8" VAC)	1/4" & 3/8" SAE

^{*} Add "C" suffix for clamshell packaging

DIAPHRAGM TYPE SOFT SEAT VALVES







510 SERIES 2-VALVE / 4-PORT R-410A MANIFOLDS

- Auxiliary Valve Port Allows multiple hookups for vacuum gauge, vacuum pump, recovery unit and add-ons.
- **Dual O-Ring Seal** For high-pressure valve use. Electroless nickel plate stem to reduce wear and gauling.
- **Precision Gauges & Protective Boots** Unique design with easy to read color-coded scales provides superior resistance to shock, vibration & pulsation for superior performance and extended gauge life.
- **PolarShield® Hi-Performance Hoses 800** PSI working pressure, 4,000 PSI burst pressure (not all models include hose).
- Ergonomic Handles Durable, soft-touch non-slip surface, even with oily fingers.
- Swivel Hanger

510 SERIES 2-VALVE/4-PORT R-410A MANIFOLDS - See page 45 for additional models and details

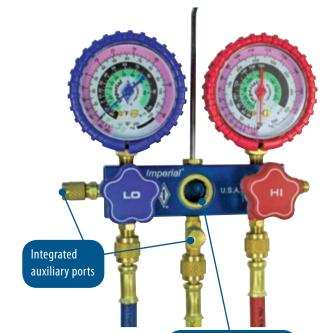
PART NO.	REFRIGERANT	CHARGING LINES	MANIFOLD PORT CONNECTIONS
510-C*	R-410A		1/4" SAE
510-CM*	R-410A		1/4" SAE
511-C*	R-410A	3-60"	1/4" SAE
511-CM*	R-410A	3-60"	1/4" SAE
512-C*	R-410A	3-60" w/Low Loss Ball Valve Shut-Off	1/4" SAE
513-C*	R-410A		5/16" SAE

^{*} Add "C" suffix for clamshell packaging

520 SERIES 2-VALVE / 4- OR 5-PORT MANIFOLDS

- **Two Integrated Auxiliary Ports** Provide additional hookups for use with a micron (vacuum) gauge, vacuum pump, adding tracer dye, adding oil, purging non-condensables.
- **Deep Vacuum Valve Design** Proven diaphragm-type, soft-seat valves require only fingertip pressure to close completely. One turn to full open/close. Superior for deep vacuum service.
- **Precision Gauges & Protective Boots** Unique design with easy to read color-coded scales provides superior resistance to shock, vibration and pulsation for superior performance and extended gauge life.
- Ergonomic Handles Durable, soft-touch non-slip surface, even with oily fingers.
- **PolarShield® Hi-Performance Hoses N** 800 PSI working pressure, 4,000 PSI burst pressure (not all models include hose).
- Swivel Hanger

520-CA and 521-CA Combination R-134a & R-12 manifolds for automotive service. See page 39.



Auxiliary valve port

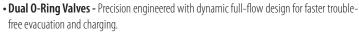
Imperial'

520 SERIES 2-VALVE/ 4- OR 5-PORT MANIFOLDS - See page 45 for additional models and details

PART NO.	# OF PORTS	REFRIGERANT	CHARGING LINES	MANIFOLD PORT CONNECTIONS
520-C* (w/Sight Glass)	5	R-12, R-22, R-502		1/4" SAE
520-CA* (w/Sight Glass)	4	R-134a, R-12		1/4"SAE
520-CAM* (w/Sight Glass)	4	R-134a, R-12		1/4" SAE
521-C* (w/Sight Glass)	5	R-12, R-22, R-502	3-60"	1/4" SAE
521-CA* (w/Sight Glass)	4	R-134a, R-12	3-60" w/Auto Service Couplers	1/4" SAE
521-CAM* (w/Sight Glass)	4	R-134a, R-12	3-60" w/Auto Service Couplers	1/4"SAE

^{*} Add "C" suffix for clamshell packaging

400 SERIES DELUXE 2-VALVE BRASS MANIFOLD



• **Precision Gauges & Protective Boots** - Unique design with easy to read color-coded scales provides superior resistance to shock, vibration and pulsation for superior performance and extended gauge life.

• Soft-Seat Valves - Seat tightly with fingertip pressure.

• **PolarShield® Hi-Performance Hoses** • **N** - 800 PSI working pressure, 4,000 PSI burst pressure (not all models include hose).

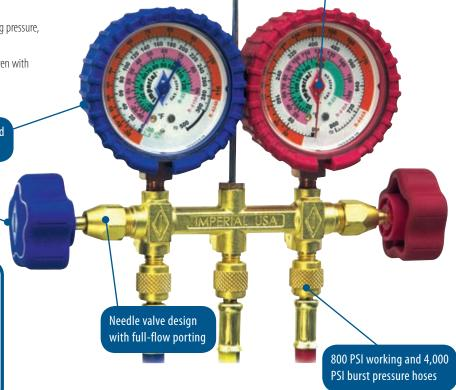
• **Ergonomic Handles** - Durable, soft-touch non-slip surface, even with oily fingers.

Swivel Hanger

Gauge boots are standard on 400 and 500 Series

Larger knobs with soft-touch grip surface





Non-flutter gauges with

high-visibility faceplate

400 SERIES DELUXE 2-VALVE BRASS MANIFOLD - See page 46 for additional models and details

PART NO.	REFRIGERANT	CHARGING LINES	MANIFOLD PORT CONNECTIONS		
415-C*	R-410A		1/4" SAE		
416-C*	R-410A	3-36"	1/4" SAE		
417-C*	R-410A	3-60"	1/4" SAE		
418-C*	R-410A	3-60" w/Low Loss Ball Valve Shut-Off	1/4" SAE		
420-C*	R-410A, R-22, R-404A		1/4" SAE		
421-C*	R-410A, R-22, R-404A	3-60"	1/4" SAE		
422-C*	R-410A, R-22, R-404A	3-60" w/Low Loss Ball Valve Shut-Off	1/4" SAE		
435-CKP*	R-134a		1/4"SAE		
436-CKP*	R-134a	3-36"	1/4" SAE		
450-C*	R-404A, R-507, R-134a		1/4" SAE		
451-C*	R-404A, R-507, R-134a	3-36"	1/4"SAE		
452-C*	R-404A, R-507, R-134a	3-60"	1/4" SAE		
481-CKPC	R-22, R-134a, R-404A		1/4" SAE		
482-CKP*	R-22, R-134a, R-404A	3-36"	1/4" SAE		
494-C (body only)			1/4" SAE		
495-C*	R-12, R-22, R-502		1/4" SAE		
496-C*	R-12, R-22, R-502	3-36"	1/4" SAE		
498-C*	R-12, R-22, R-502	2-36", 1-60"	1/4" SAE		
500-C*	R-12, R-22, R-502	3-60"	1/4" SAE		
505-C*	R-12, R-22, R-502	3-60" w/Low Loss Shut-Off Couplers	1/4" SAE		

Side view cutaway dual o-ring valve with full flow porting

^{*} Add "C" suffix for clamshell packaging

300 SERIES ECONOMY BRASS MANIFOLDS

• **Soft Seat Valve** - Brass stem with long wearing soft tip seats tightly, with fingertip pressure.

 Precision Gauges - Unique design with easy to read color-coded scales provides superior resistance to shock, vibration & pulsation for superior performance and extended gauge life.


• **Premium Hose** - 600 PSI working pressure, 3,000 PSI burst pressure (not all models include hose).

• **Ergonomic Handles** - Durable, soft-touch non-slip surface, even with oily fingers.

• Dual O-Ring Seal Valves

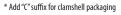
Swivel Hanger





300 SERIES ECONOMY BRASS MANIFOLD - See page 46 for additional models and details

PART NO.	REFRIGERANT	CHARGING LINES	MANIFOLD PORT CONNECTIONS
335-CKP*	R-134a		1/4" SAE
336-CKP*	R-134a	3-36"	1/4" SAE
395-C*	R-12, R-22, R-502		1/4" SAE
395-CD*	R-12, R-22, R-502		1/4" SAE
395-CKP*	R-12, R-22, R-502		1/4" SAE
396-C*	R-12, R-22, R-502	3-36"	1/4" SAE
396-CD*	R-12, R-22, R-502	3-36"	1/4" SAE
396-CKP*	R-12, R-22, R-502	3-36"	1/4" SAE
397-CD	R-12, R-22, R-502	3-72"	1/4" SAE
398-CC	R-12, R-22, R-502	3-60"	1/4" SAE
398-CD	R-12, R-22, R-502	3-60"	1/4" SAE
398-CKP*	R-22, R-134a, R-404A	3-36"	1/4" SAE







Non-flutter gauges with

SINGLE GAUGE CHARGING AND TESTING UNIT

A compact, single gauge unit which will perform a variety of charging and testing operations. Body is forged brass, with 1/4" SAE port flare connections.

- **Soft-Seat Valve** Brass stem with long wearing soft tip seats tightly, with fingertip pressure.
- Ergonomic Handle Durable, soft-touch non-slip surface, even with oily fingers.
- Swivel Hanger
- **466-C** Charging and Testing Unit with 425-CB, 2-1/2" compound gauge. 0-30" vacuum, 0-120 lbs. pressure.
- **401-C** Charging and Testing Unit without gauge.



AUTOMOTIVE SERVICE MANIFOLDS & ACCESSORIES

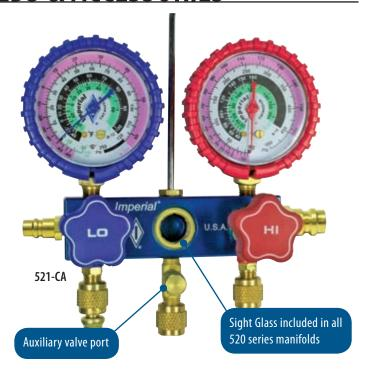
520 SERIES 2-VALVE 4-PORT SERVICE MANIFOLDS

- **Deep Vacuum Valve Design** Proven diaphragm-type, soft-seat valves require only fingertip pressure to close completely. One turn to full open/close. Superior for deep vacuum service.
- Precision Gauges & Protective Boots Unique design with easy to read color-coded scales provides superior resistance to shock, vibration and pulsation for superior performance and extended gauge life.
- **PolarShield® Hi-Performance Hoses SN** 800 PSI working pressure, 4,000 PSI burst pressure (not all models include hose).
- Ergonomic Handles Durable, soft-touch non-slip surface, even with oily fingers.
- Swivel Hanger

520 SERIES 2-VALVE 4-PORT MANIFOLD - See page 45 for details

PART NO.	REFRIGERANT	CHARGING LINES	MANIFOLD PORT CONNECTIONS
520-CA* (w/Sight Glass)	R-134a, R-12		1/4" SAE
520-CAM* (w/Sight Glass)	R-134a, R-12		1/4" SAE
521-CA* (w/Sight Glass)	R-134a, R-12	3-60" w/R-134a Auto Service Couplers	1/4" SAE
521-CAM* (w/Sight Glass)	R-134a, R-12	3-60" w/R-134a Auto Service Couplers	1/4" SAE

^{*} Add "C" suffix for clamshell packaging



AUTOMOTIVE R-134a HOSE FOR USE WITH CONVENTIONAL MANIFOLDS EQUIPPED WITH 1/4" SAE PORTS

Red and blue hose supplied with 1/4" SAE FFL x 14 mm male connections. Yellow hose supplied with 1/4" SAE FFL x 1/2" ACME female with ball valve (BV) shut-off.

LENGTH	BLUE	YELLOW W/BV	RED	SET OF THREE (B,Y,R)
3′ (36″)	803-MAB	803-MAY	803-MAR	803-MAS
5′ (60″)	805-MAB	805-MAY	805-MAR	805-MAS
6' (72")	806-MAB	806-MAY	806-MAR	806-MAS

805-MAY Yellow hose supplied with ball valve shut-off

AUTOMOTIVE R-134a HOSE FOR USE WITH MANIFOLDS EQUIPPED WITH 1/2" ACME PORTS

Red and blue hose supplied with 1/2" ACME female x 14 mm male connections. Yellow hose supplied with 1/2" ACME x 1/2" ACME female with ball valve (BV) shut-off.

	LENGTH	BLUE	YELLOW W/BV	RED	SET OF THREE (B,Y,R)
	3'(36")	803-AB	803-AY	803-AR	803-AS
ı	6' (72")	806-AB	806-AY	806-AR	806-AS

19-C (Set) Includes special female coupler for use on 3/16" automotive high side access valves, 1/4" low side coupler, straight and 90° male couplers.



PREMIUM R-134a HI-FLOW AUTO SERVICE COUPLERS


14 mm thread connection. Quick connect/disconnect valve actuation eliminates venting. Color-coded knobs for high/low connections.

- Integral safety sleeve prevents accidental refrigerant venting under all operating conditions.
- Provides maximum flow without damaging service port.
- Meets current SAE-J639 specifications.

21-L Low side service coupler.21-H High side service coupler.



803-AR/803-AB



SERVICE MANIFOLDS REFERENCE GUIDE

DARTHO	DEFOICEDANT	DC!		GE CALIBI				MP	CHARCINGLINE	
PART NO.	REFRIGERANT	PSI	BAR	Kg/cm²	kPa	MPa	°F	°C	CHARGING LINES (BV = Low Loss Ball Valve Shut-Off)	MANIFOLD POF
	D DDAW 4 WAL	VF 14		01.0					(
300 SERIES DEE R-12, R-22, R-502	P DRAW 4-VAL	VE M	ANIF	ULD						
320-C*	R-12, R-22, R-502	•					•			1/4" & 3/8" SAE
320-CB	R-12, R-22, R-502	•	•				_	•		1/4" & 3/8" SAE
320-CK*	R-12, R-22, R-502				•			•		1/4" & 3/8" SAE
320-CKP*	R-12, R-22, R-502	•			•			•		1/4" & 3/8" SAE
320-CM*	R-12, R-22, R-502			•				•		1/4" & 3/8" SAE
320-CS* (w/Sight Glass)	R-12, R-22, R-502	•					•			1/4" & 3/8" SAE
321-C*	R-12, R-22, R-502	•					•		4-60" (3/8" VAC)	1/4" & 3/8" SAE
321-C-6	R-12, R-22, R-502	•							4-72" (3/8" VAC)	1/4" & 3/8" SAE
321-CD*	R-12, R-22, R-502	•		•			•		4-60" (3/8" VAC)	1/4" & 3/8" SAE
321-CK*	R-12, R-22, R-502				•			•	4-60" (3/8" VAC)	1/4" & 3/8" SAE
321-CKP*	R-12, R-22, R-502	•			•			•	4-60" (3/8" VAC)	1/4" & 3/8" SAE
321-CM*	R-12, R-22, R-502			•				•	4-60" (3/8" VAC)	1/4" & 3/8" SAE
321-CS* (w/Sight Glass)	R-12, R-22, R-502	•					•		4-60" (3/8" VAC)	1/4" & 3/8" SAE
322-C (w/Carrying Case)	R-12, R-22, R-502	•					•		4-60" (3/8" VAC)	1/4" & 3/8" SAE
322-CKP (w/Carrying Case)	R-12, R-22, R-502	•			•			•	4-60" (3/8" VAC)	1/4" & 3/8" SAE
329-C*	R-12, R-22, R-502	•					•		3-60" w/Low Loss Fittings, 1-60" 3/8" VAC Line	1/4" & 3/8" SAE
R-134a										
330-CKP*	R-134a	•			•		•	•		1/4" & 3/8" SAE
330-CKPS* (w/Sight Glass)	R-134a	•			•		•	•		1/4" & 3/8" SAE
331-CKP*	R-134a	•			•		•	•	4-60" (3/8" VAC)	1/4" & 3/8" SAE
331-CKPS* (w/Sight Glass)	R-134a	•			•		•	•	4-60" (3/8" VAC)	1/4" & 3/8" SAE
R-410A										
840-C*	R-410A	•			•		•	•		1/4" & 3/8" SAE
840-CB	R-410A	•	•					•		1/4" & 3/8" SAE
340-CKPSC † (w/Sight Glass)	R-410A	•			•		•	•		5/16" & 3/8" SA
841-C*	R-410A	•			•		•	•	4-60" (3/8" VAC)	1/4" & 3/8" SAE
841-CKPSC † (w/Sight Glass)	R-410A	•			•		•	•	4-60" (B, R, Y 5/16"; 3/8"VAC)	5/16" & 3/8" SA
841-CM	R-410A	•			•		•	•	4-60" (B, R 1/4" x 5/16"; Y 1/4" x 1/4"; 3/8" VAC)	
342-C*	R-410A	•			•		•		3-60" w/BV, 1-60" 3/8" VAC Line	1/4" & 3/8" SAE
R-22, R-134a, R-404A	D 22 D424 D 4404			,			_		4 (0)(/2 (0)()(4.5)	4 /4 // 0 2 /0 // 5 / 5
843-CS (w/Sight Glass) R-410A, R-22, R-404A	R-22, R134a, R-410A	•					•		4-60" (3/8" VAC)	1/4" & 3/8" SAE
844-C*	R-410A, R-22, R-404A						0		4-60" (3/8"VAC)	1/4" & 3/8" SAE
844-CS* (w/Sight Glass)	R-410A, R-22, R-404A	•					•		4-60" (3/8"VAC)	1/4" & 3/8" SAE
845-C*	R-410A, R-22, R-404A	•					•			1/4" & 3/8" SAE
846-C*	R-410A, R-22, R-404A	•					•		3-60" w/BV, 1-60" 3/8" VAC Line	1/4" & 3/8" SAE
846-CS (w/Sight Glass)	R-410A, R-22, R-404A	•					•		3-60" w/BV, 1-60" 3/8" VAC Line	1/4" & 3/8" SAE
R-404A, R-507, R-134a										
850-C*	R-404A, R-507, R-134a	•					•			1/4" & 3/8" SAE
851-C*	R-404A, R-507, R-134a	•					•		4-60" (3/8" VAC)	1/4" & 3/8" SAE
852-C*	R-404A, R-507, R-134a	•					•		3-60" w/Low Loss Fittings, 1-60" 3/8" VAC Line	1/4" & 3/8" SAE
853-C (w/Carrying Case)	R-404A, R-507, R-134a	•					•		4-60" (3/8" VAC)	1/4" & 3/8" SAE
700 CEDIEC KW	IV CHARCED™	A	- A I D							
700 SERIES KW R-410A, R-22, R-404A	K-CHAKGEK"	MANI	FULD							
715-CC†	R-410A, R-22, R-404A	0					0			1/4" SAE
717-CC†	R-410A, R-22, R-404A						•		3-60"	1/4" SAE
718-CC†	R-410A, R-22, R-404A						•		3-60"w/BV	1/4" SAE
R-12, R-22, R-502	11-410A, 11-22, 11-404A								3-00 W/BV	1/4 JAL
720-CC †	R-12, R-22, R-502	•					•			1/4" SAE
721-CC†	R-12, R-22, R-502	•					•		3-60"	1/4" SAE
725-CC†	R-12, R-22, R-502	•					•		3-60" w/Low Loss Fittings	1/4" SAE
R-22, R-407C, R-410A	11 12,11 22,11 302								5 00 W/LOW LOSS TRUINGS	I/ I SAL
726-CC†	R-22, R-407C, R-410A	•						•	5-36" (B, R, Y 1/4" x 1/4"; B, R 1/4" x 5/16")	1/4"SAE
R-404A, R-407C, R-134a									= = 3 (o) (i) (ii X (i) j O) (ii i X 3/10	., 1 5/12
740-CBC †	R-404A, R-407C, R-134a	•	•					•		1/4"SAE
741-CBC †	R-404A, R-407C, R-134a	•	•					•	3-60"	1/4" SAE
R-404A, R-507, R-134a	, , n 15 Tu								3 55	.,
750-CC†	R-404A, R-507, R-134a	•					•			1/4"SAE
751-CC †	R-404A, R-507, R-134a	•					•		3-60"	1/4" SAE
755-CC†	R-404A, R-507, R-134a	•					•		3-60" w/Low Loss Fittings	1/4" SAE
R-410A	, 507,11 15 10			<u> </u>						.,
745-CBC †	R-410A		•					•		1/4" SAE
745-CKPC †	R-410A	•			•		•	•	3-60" (1/4" x 5/16")	1/4" SAE
R-22, R-404A, R-507									2 30 (11 1 13) 10)	.,
762-CKPC †	R-22, R-404A, R-507	•			•			•	3-60"	1/4" SAE
600 SERIES 4-V	ALVE MANIFOL	D								
R-12, R- 22, R-502										
620-C*	R-12, R-22, R-502	•					•			1/4" & 3/8" SAE
620-CB	R-12, R-22, R-502	•	•					•		1/4" & 3/8" SAE
620-CK*	R-12, R-22, R-502				•			•		1/4" & 3/8" SAE
620-CKP*	R-12, R-22, R-502	•			•			•		1/4" & 3/8" SAE
520-CM*	R-12, R-22, R-502			•				•		1/4" & 3/8" SAE
520-CS* (w/Sight Glass)	R-12, R-22, R-502	•					•			1/4" & 3/8" SAE
	R-12, R-22, R-502	•					•		4-60" (3/8" VAC)	1/4" & 3/8" SAE
621-C*										

 $^{{}^{*}\}text{Add}\,{}^{*}\text{C}''\text{suffx for clamshell packaging.}\,{}^{\dagger}\text{Clamshell packaging only.}\,{}^{*}\,{}^{*}\text{All gauges available with MPa, kPa, Bar, etc.}$

SERVICE MANIFOLDS REFERENCE GUIDE

					RATION*			MP		
PART NO.	REFRIGERANT	PSI	BAR	Kg/cm ²	kPa	MPa	°F	°C	CHARGING LINES (BV = Low Loss Ball Valve Shut-Off)	MANIFOLD POF
. O O CEDIEC 4 V	ALVE MANIFOLI	. (60	NT \						, ('
1-12, R- 22, R-502	ALVE MANIFOLI	י (נט	NI.)							
521-CD*	R-12, R-22, R-502	•		•			•		4-60" (3/8" VAC)	1/4" & 3/8" SAE
521-CK*	R-12, R-22, R-502			_	•			•	4-60" (3/8" VAC)	1/4" & 3/8" SAE
521-CKP*	R-12, R-22, R-502	•			•			•	4-60" (3/8" VAC)	1/4" & 3/8" SAE
521-CM*	R-12, R-22, R-502			•				•	4-60" (3/8" VAC)	1/4" & 3/8" SAE
521-CS* (w/Sight Glass)	R-12, R-22, R-502	•					•		4-60" (3/8" VAC)	1/4" & 3/8" SAE
522-C (w/Carrying Case)	R-12, R-22, R-502	•					•		4-60" (3/8" VAC)	1/4" & 3/8" SAE
522-CKP (w/Carrying Case) 529-C*	R-12, R-22, R-502	•			•			•	4-60" (3/8"VAC) 3-60" w/Low Loss Fittings, 1-60" 3/8"VAC Line	1/4" & 3/8" SAE
R-22, R-407C, R-410A	R-12, R-22, R-502	•					•		3-60 W/LOW LOSS FILLINGS, 1-60 3/8 VAC LINE	1/4" & 3/8" SAE
526-CSC †	R-22, R-407C, R-410A	•						•	6-36" (B, R, Y 1/4" x 1/4"; B, R 1/4" x 5/16"; 3/8"VAC)	1/4" & 3/8" SAE
R-134a	11 22, 11 407 C, 11 410 A								0-30 (b, 11, 11, 14 x 1), 11, 11, 12 x 3/10 , 3/0 VAC)	1/4 & 3/0 SAL
30-CKP*	R-134a	•			•		•	•		1/4" & 3/8" SAE
30-CKPS* (w/Sight Glass)	R-134a	•			•		•	•		1/4" & 3/8" SAE
31-CKP*	R-134a	•			•		•	•	4-60" (3/8" VAC)	1/4" & 3/8" SAE
31-CKP-6	R-134a	•			•		•	•	4-72" (3/8" VAC)	1/4" & 3/8" SAE
31-CKPS* (w/Sight Glass)	R-134a	•			•		•	•	4-60" (3/8" VAC)	1/4" & 3/8" SAE
R-410A	D 4404									4 /4 // 0 2 /0 // 5 4 5
540-C*	R-410A	•			•		•	•		1/4" & 3/8" SAE
640-CB 641-C*	R-410A R-410A	•	•		•		•	•	4-60" (3/8" VAC)	1/4" & 3/8" SAE 1/4" & 3/8" SAE
641-CM	R-410A R-410A						•		4-60" (B, R 1/4" x 5/16"; Y 1/4" x 1/4"; 3/8"VAC)	1/4 & 3/8 SAE
642-C*	R-410A	•					•	_	3-60" w/BV, 1-60" 3/8" VAC Line	1/4" & 3/8" SAE
R-410A, R-22, R-404A										, ., . a 5/0 5/1L
644-C*	R-410A, R-22, R-404A	•					•		4-60" (3/8" VAC)	1/4" & 3/8" SAE
644-CS* (w/Sight Glass)	R-410A, R-22, R-404A	•					•		4-60" (3/8" VAC)	1/4" & 3/8" SAE
645-C*	R-410A, R-22, R-404A	•					•			1/4" & 3/8" SAE
646-C*	R-410A, R-22, R-404A	•					•		3-60" w/BV, 1-60" 3/8" VAC Line	1/4" & 3/8" SAE
R-404A, R-407C, R-134a 660-CB	R-404A, R-407C, R-134a	•	•					•		1/4" & 3/8" SAE
-404A, R-507, R-134a	in to my in toricy in 13 to									17 1 0 37 0 37 12
50-C*	R-404A, R-507, R-134a	•					•			1/4" & 3/8" SAE
551-C*	R-404A, R-507, R-134a	•					•		4-60" (3/8" VAC)	1/4" & 3/8" SAE
51-CKPSC † (w/Sight Glass				•	•		_	•	4-60" (3/8" VAC)	1/4" & 3/8" SAE
552-C*	R-404A, R-507, R-134a	•					•		3-60" w/Low Loss Fittings, 1-60" 3/8" VAC Line	1/4" & 3/8" SAE
653-C (w/Carrying Case) R-22, R-134a, R-404A	R-404A, R-507, R-134a	•					•		4-60" (3/8" VAC)	1/4" & 3/8" SAE
580-CKPSC † (w/Sight Glass	R-22, R-134a, R-404A	•			•			•		1/4" & 3/8" SAE
581-CKPSC † (w/Sight Glass		•			•			•	4-60" (3/8" VAC)	1/4" & 3/8" SAE
		0.0.7							(2) 2 112)	.,,,,,,,,,,,,,,,,,,,,,,,,,,,,,,,,,,,,,,
5	ALVE 4- OR 5-P	UKI	MANI	FULD						
520-CA* (w/Sight Glass)	R-134a, R-12	•					•			1/4"SAE
520-CAM* (w/Sight Glass)	R-134a, R-12			•	•			•		1/4"SAE
521-CA* (w/Sight Glass)	R-134a, R-12	•					•		3-60" w/Service Couplers	1/4"SAE
21-CAM* (w/Sight Glass)	R-134a, R-12			•	•			•	3-60" w/Service Couplers	1/4" SAE
R-12, R-22, R-502										
520-C* (w/Sight Glass)	R-12, R-22, R-502	•	_				•			1/4"SAE
520-CB (w/Sight Glass)	R-12, R-22, R-502	•	•					•	2.60//	1/4" SAE
521-C* (w/Sight Glass)	R-12, R-22, R-502	•			•		•		3-60"	1/4" SAE
523-C (w/Sight Glass) R-404A, R-407C, R-134a	R-12, R-22, R-502	•					•		3-36"	1/4"SAE
560-CB (w/Sight Glass)	R-404A, R-407C, R-134a	•	•					•		1/4"SAE
R-22, R-407C, R-410A 666-CC†	R-22, R-407C, R-410A	•							5-36" (B, R, Y 1/4" x 1/4"; B, R 1/4" x 5/16")	1/4" SAE
-404A, R-507, R-134a	R-22, R-407C, R-410A								3-30 (U,N,1 1/4 X 1/4 , U,N 1/4 X 3/10)	
25-CKPC † (w/Sight Glass)	R-404A, R-507, R-134a			•	•			•	3-36"	1/4"SAE
R-22, R-134a, R-404A 526-CAC † (w/Sight Glass)	R-22, R-134a, R-404A	•			•			•	3-60" w/Service Couplers	1/4" SAE
i80-CKPSC † (w/Sight Glass)		•			•			•	3-60 W/Service Couplers	1/4 SAE 1/4" SAE
i81-CKPSC † (w/Sight Glass		•			•			•	3-60"	1/4" SAE
10 CEDIEC 2 V		A N. I.E.	U I D							
N-410A	ALVE 4-PORT M	ANIF	ULU							
10-C*	R-410A	•			•		•	•		1/4" SAE
10-CM*	R-410A					•		•		1/4" SAE
11-C*	R-410A	•			•		•	•	3-60"	1/4" SAE
11-CM*	R-410A					•		•	3-60"	1/4" SAE
12-C*	R-410A	•			•		•	•	3-60"w/BV	1/4" SAE
13-C*	R-410A	•			•		•	•		5/16" SAE
14-CC†	R-410A	•			•		•	•	3-36" (5/16" x 5/16")	5/16" SAE
15-C*	R-410A	•			•		•	•	3-60" (5/16" x 5/16")	5/16" SAE
22-C*	R-410A	•	•		•		•	•	3-60" (B, R 1/4" x 5/16" w/BV; Y 1/4" x 1/4")	1/4" SAE
40-CB 70-CKPC † (w/Sight Glass)	R-410A R-410A	•	-		•		•	•		1/4"SAE 5/16"SAE
772-CKPC † (w/Sight Glass)	R-410A						•	•	3-60" (5/16" x 5/16")	5/16 SAE 5/16"SAE
/ Z CNI C I (W/ JIYIIL GIASS)	INT#TUM	_			_		_	_	J-00 (J/ 10 X J/ 10)	J/ 10 JME
R-410A, R-22, R-407C										


 $^{{}^{*}\}operatorname{Add}{}^{*}\operatorname{C}{}^{''}\operatorname{suffx}\operatorname{for}\operatorname{clamshell}\operatorname{packaging}. \\ {}^{+}\operatorname{Clamshell}\operatorname{packaging}\operatorname{only}. \\ {}^{*}{}^{*}\operatorname{All}\operatorname{gauges}\operatorname{available}\operatorname{with}\operatorname{MPa}, \\ {}^{*}\operatorname{kPa}, \operatorname{Bar}, \operatorname{etc}. \\ {}^{*}\operatorname{C}{}^{*}\operatorname{bar}, \\ {}^{*}\operatorname{C}{}^{*}\operatorname{clamshell}\operatorname{packaging}. \\ {}^{*}\operatorname{C}{}^{*}\operatorname{C}{}^{*}\operatorname{C}{}^{*}\operatorname{clamshell}\operatorname{packaging}. \\ {}^{*}\operatorname{C}$

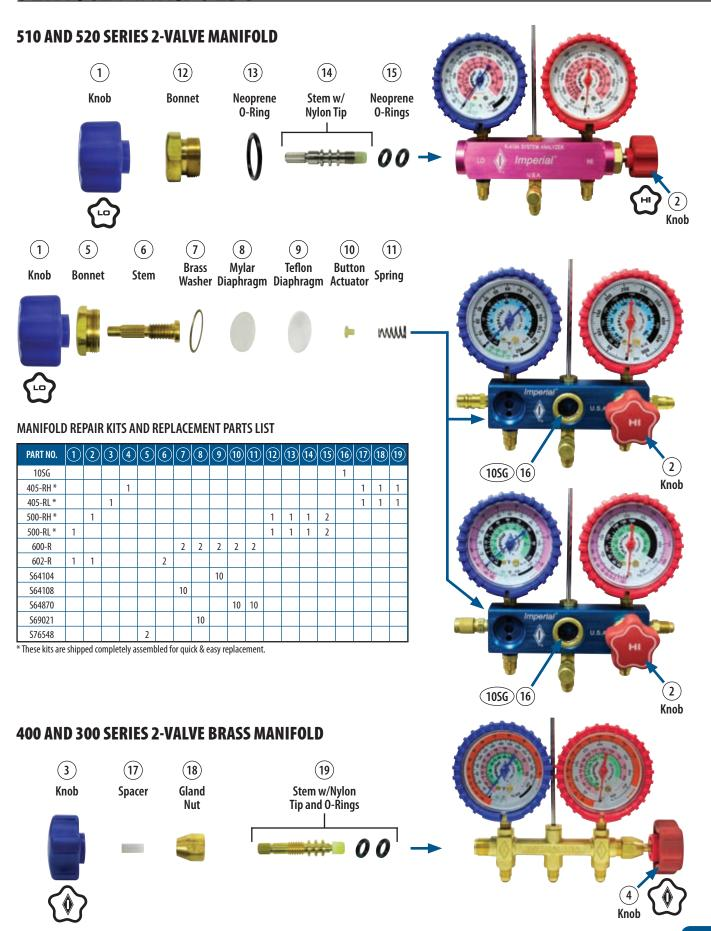
SERVICE MANIFOLDS REFERENCE GUIDE

PART NO. 400 & 500 SER R-410A	DEEDICEDANT	DCI		GE CALIB				MP	CHARCING LINES	MANUFOLD DOE
	REFRIGERANT	PSI	BAK	Kg/cm²	kPa	MPa	°F	ແ	CHARGING LINES (BV = Low Loss Ball Valve Shut-Off)	MANIFOLD POR CONNECTIONS
-410A	IES DELUXE 2-V	ALVE	BRA	SS MA	NIFOL	D				
	D 4404									4144645
115-C* 116-C*	R-410A R-410A	•			•		•	•	3-36"	1/4" SAE 1/4" SAE
117-C*	R-410A				•		•	•	3-50 3-60"	1/4" SAE
117-C-6	R-410A				•		•	•	3-00	1/4" SAE
118-C*	R-410A						•		3-60"w/BV	1/4" SAE
119-C	R-410A	•			•		•	•	2-36" w/BV (B, R 1/4" x 5/16"); 1-60" / BV	1/4" SAE
									(Y 1/4" x 1/4")	
154-C	R-410A	•			•		•	•	3-36" (B, R 1/4" x 5/16"; Y 1/4" x 1/4")	1/4" SAE
155-C	R-410A	•			•		•	•	3-36" w/BV (B, R 1/4" x 5/16"; Y 1/4" x 1/4")	1/4" SAE
156-C	R-410A	•			•				3-60" (B, R 1/4" x 5/16"; Y 1/4" x 1/4")	1/4" SAE
R-410A, R-22, R-404A	D 4404 D 22 D 4044									4.44.64.5
20-C*	R-410A, R-22, R-404A	•					•		2.60#	1/4"SAE
21-C*	R-410A, R-22, R-404A	•					•		3-60"	1/4" SAE
21-CM 22-C*	R-410A, R-22, R-404A R-410A, R-22, R-404A						•		3-60"(B, R 1/4" x 5/16"; Y 1/4" x 1/4") 3-60" w/BV	1/4"SAE 1/4"SAE
1-134a	N-410A, N-22, N-404A								3-00 W/DV	1/4 JAL
35-CKP*	R-134a	•			•		•	•		1/4" SAE
36-CKP*	R-134a	•			•		•	•	3-36"	1/4" SAE
39-CA*	R-134a, R-12	•					•		3-60" (Y w/BV) & Service Couplers	1/4" SAE
-22, R-134a, R-404A										
43-C	R-22, R-134a, R-404A	•					•		3-60"	1/4" SAE
-404A, R-507, 134a										
50-C*	R-404A, R-507, R-134a	•					•			1/4" SAE
50-CM	R-404A, R-507, R-134a			•	•			•		1/4" SAE
51-C*	R-404A, R-507, R-134a	•					•		3-36"	1/4" SAE
51-CM*	R-404A, R-507, R-134a			•	•		_	•	3-36"	1/4" SAE
52-C* 52-C-6	R-404A, R-507, R-134a	•					•		3-60″ 3-72″	1/4" SAE 1/4" SAE
1-12, R-22, R-502	R-404A, R-507, R-134a						•		3-72	1/4 SAE
94-C	Manifold body only									1/4" SAE
95-C*	R-12, R-22, R-502	•					•			1/4" SAE
95-CB	R-12, R-22, R-502	•	•					•		1/4" SAE
95-CD*	R-12, R-22, R-502	•		•			•			1/4" SAE
95-CKP*	R-12, R-22, R-502	•			•			•		1/4" SAE
96-C*	R-12, R-22, R-502	•					•		3-36"	1/4" SAE
196-CD*	R-12, R-22, R-502	•		•			•		3-36"	1/4" SAE
96-CKP*	R-12, R-22, R-502	•			•			•	3-36"	1/4" SAE
198-C*	R-12, R-22, R-502	•					•		2-36" (B, R), 1-60" (Y)	1/4" SAE
500-C*	R-12, R-22, R-502	•					•		3-60"	1/4"SAE
500-CD* 500-CD-6	R-12, R-22, R-502	•		•			•		3-60" 3-72"	1/4"SAE 1/4"SAE
505-C*	R-12, R-22, R-502 R-12, R-22, R-502	•		•			•		3-60" w/Low Loss Fittings	1/4" SAE
R-22, R-134a, R-404A	N=12, N=22, N=302								3-00 W/LOW LOSS Fittings	1/4 JAL
181-CKPC †	R-22, R-134a, R-404A	•			•			•		1/4" SAE
182-CKP*	R-22, R-134a, R-404A	•			•			•	3-36"	1/4" SAE
	ONOMY 2-VALVE	BRA	SS M	ANIFO	LD					
300 SERIES EC										
R-134a										
-134a 35-CKP*	R-134a	•			_		•	•		1/4"SAE
1-134a 35-CKP* 36-CKP*	R-134a R-134a	•			•		•	•	3-36"	1/4" SAE 1/4" SAE
-134a 35-CKP* 36-CKP* -12, R-22, R-502	R-134a	•			_			•	3-36"	1/4" SAE
-134a 35-CKP* 36-CKP* -12, R-22, R-502 95-C*	R-134a R-12, R-22, R-502	•			_		•	•	3-36"	1/4"SAE 1/4"SAE
-134a 35-CKP* 36-CKP* -12, R-22, R-502 95-C* 95-CD*	R-134a R-12, R-22, R-502 R-12, R-22, R-502	0		•	•				3-36"	1/4" SAE 1/4" SAE 1/4" SAE
-134a 35-CKP* 36-CKP* -12, R-22, R-502 95-C* 95-CD* 95-CKP*	R-134a R-12, R-22, R-502 R-12, R-22, R-502 R-12, R-22, R-502	0		•	_		•	•		1/4" SAE 1/4" SAE 1/4" SAE 1/4" SAE
-134a 35-CKP* 36-CKP* -12, R-22, R-502 95-C* 95-C* 95-CKP* 96-C*	R-134a R-12, R-22, R-502 R-12, R-22, R-502 R-12, R-22, R-502 R-12, R-22, R-502	0		•	•		•		3-36"	1/4" SAE 1/4" SAE 1/4" SAE 1/4" SAE 1/4" SAE 1/4" SAE
-134a 35-CKP*	R-134a R-12, R-22, R-502	0			•		•		3-36" 3-36"	1/4" SAE
-134a 35-CKP* 36-CKP* -12, R-22, R-502 95-C* 95-CD* 95-CKP* 96-C* 96-C*	R-134a R-12, R-22, R-502 R-12, R-22, R-502 R-12, R-22, R-502 R-12, R-22, R-502	•			•		•	•	3-36"	1/4" SAE 1/4" SAE 1/4" SAE 1/4" SAE 1/4" SAE
-134a 35-CKP* 36-CKP* -12, R-22, R-502 95-C* 95-CKP* 95-CKP* 96-C* 96-C*	R-134a R-12, R-22, R-502	0		•	•		•	•	3-36" 3-36" 3-36"	1/4"SAE 1/4"SAE 1/4"SAE 1/4"SAE 1/4"SAE 1/4"SAE 1/4"SAE
-134a 35-CKP* 36-CKP* -12, R-22, R-502 95-C* 95-CKP* 96-CKP* 96-CB* 96-CKP* 96-CKP* 97-CD	R-134a R-12, R-22, R-502	0		•	•		•	•	3-36" 3-36" 3-36" 3-72"	1/4"SAE 1/4"SAE 1/4"SAE 1/4"SAE 1/4"SAE 1/4"SAE 1/4"SAE 1/4"SAE
-134a 35-CKP* 36-CKP* -12, R-22, R-502 95-C* 95-Cb* 95-CKP* 96-CF* 96-CC* 96-CKP* 97-CD	R-134a R-12, R-22, R-502	•		•	•		•	•	3-36" 3-36" 3-36" 3-72" 3-60"	1/4"SAE 1/4"SAE 1/4"SAE 1/4"SAE 1/4"SAE 1/4"SAE 1/4"SAE 1/4"SAE 1/4"SAE

^{*} Add "C" suffx for clamshell packaging. † Clamshell packaging only. * *All gauges available with MPa, kPa, Bar, etc.

SERVICE MANIFOLDS PARTS ILLUSTRATIONS





PRECISION REFRIGERANT GAUGES WITH HI-VISIBILITY COLOR-CODED REFRIGERANT SCALES

- **Superior Shock Resistance** Our unique design isolates the movement from the socket, reducing the effects of shock.
- Superior Vibration Resistance Our enhanced vibration dampening design cushions the movement for flutter-free performance and extended gauge service life.
- **Superior Pulsation Resistance** After 10 million cycles, these gauges show three times less wear than conventional gauges. The result is a longer lasting, more reliable gauge.
- Replacement Screw-on Lens Set- \$8230301
- Protective Red & Blue Rubber Boot Set 400-RB





Protective rubber boots for gauges sold separately.

		GAUGE CALIBRATION			TEMP			
PART NO.	DESCRIPTION	PSI	BAR	Kg/cm²	kPa	MPa	°F	°C
R-12, R-134a								
441-CB	Blue Compound	•					•	
441-CBM	Blue Compound			•	•			•
441-CR	Red Pressure	•					•	
441-CRM	Red Pressure			•	•			•
R-12, R-22, R-5	502							
323-CR	Red Pressure	•					•	
325-CB	Blue Compound	•					•	
405-CB	Blue Compound	•	•					•
405-CR	Red Pressure	•	•					•
423-CAM	Red Pressure			•				•
423-CAPD	Red Pressure					•		•
423-CK	Red Pressure				•			•
423-CKP	Red Pressure	•			•			•
423-CR	Red Pressure	•					•	
425-CAM	Blue Compound			•				•
425-CAPD	Blue Compound					•		•
425-CB	Blue Compound	•					•	
425-CK	Blue Compound				•			•
425-CKP	Blue Compound	•			•			•
431-CM	Red Pressure	•		•			•	
432-CM	Blue Compound	•		•			•	
R-22, R-404A, I	R-410A							
422-CB	Blue Compound	•					•	
422-CR	Red Pressure	•					•	
R-22, R-407C, F								
406-CB	Blue Compound	•						•
406-CR	Red Pressure	•						•
428-CKP	Blue Compound	•			•			•
429-CKP	Red Pressure	•			•			•

			GAU	GE CALIBR	ATION		TEN	ИΡ
PART NO.	DESCRIPTION	PSI	BAR	Kg/cm²	kPa	MPa	°F	°C
R-22, R-404A, F	R-507	•						
426-CKP	Blue Compound	•			•			•
427-CKP	Red Pressure	•			•			•
R-22, R-134a, R	R-404A							
420-BCKP	Blue Compound	•			•			•
420-RCKP	Red Pressure	•			•			•
424-CB	Blue Compound	•					•	
424-CR	Red Pressure	•					•	
R-134a								
434-BKP	Blue Compound	•			•		•	•
434-RKP	Red Pressure	•			•		•	•
R-134a, R-404A	A, R-407C							
407-CB	Blue Compound	•	•					•
407-CR	Red Pressure	•	•					•
R-134a, R-404A								
451-CB	Blue Compound	•					•	
451-CBM	Blue Compound			•	•			•
451-CR	Red Pressure	•					•	
451-CRM	Red Pressure			•	•			•
R-410A								
2423-P	Red Pressure			•		•		•
2425-CP	Blue Compound			•		•		•
408-CB	Blue Compound	•	•					•
408-CR	Red Pressure	•	•					•
452-CB	Blue Compound	•			•		•	•
452-CR	Red Pressure	•			•		•	•

mper

VAK-CHECK

For proper evacuation and dehydration of refrigeration and air-conditioning systems, an electronic vacuum gauge is an indispensable companion to a vacuum pump. Significant dehydration does not occur until a vacuum of 1000 microns or greater has been achieved. Use of electronic vacuum gauges is the only way to determine when dehydration is occurring and when it is complete.

Imperial-Thermal Engineering Vak-Checks are precision thermistor vacuum gauges designed especially for refrigeration and air-conditioning service. They automatically compensate for changes in ambient temperature and permit continuous monitoring during evacuation. These instruments are compact, lightweight, easy to use, and read directly in microns on a large easy-to-read meter.

VAK-CHECK

4501

Features

- Atmoshere to 10 microns.
- Ambient temperature compensated.
- Accuracy: 200-1000 microns: ±5%.
- Comes complete with Model 4510 Sensor.
- Battery powered, no searching for outlets (2"D" cell batteries not included).

SUPER VAK-CHECK II

14571

This analog thermistor vacuum gauge allows you to choose between 110AC and battery as your power source with the same features as the Model 4501.

- AC/battery operated.
- Range: Atmosphere to 10 microns.
- Ambient temperature compensated.
- Complete with Model 4510 Sensor.
- Accuracy: 200-1000 microns ±5%.
- Power: 110AC or 2"D" cell batteries (Batteries not included).

REPLACEMENT VACUUM SENSORS

Features

- Vacuum Sensor for Vak-Check and Super Vak-Check II.
- Models 4501 and 14571 with 0 to 50 calibration scale.

4510

VAC-SCALE

Saving the service technician time and money, Imperial-Thermal Engineering provides the ability to combine digital hand held vacuum gauge technology with strain gauge technology for refrigerant charging.

HANDHELD DIGITAL MICRON GAUGE

Imperial-Thermal Engineering is pleased to introduce the 4775 handheld digital micron gauge. Backed by Thermal's 45 years of vacuum technology the 4775 borrows from the old while incorporating advanced new features including (7) units of measure, an LCD backlight, LCD contrast control, and a vacuum minimum/maximum function that stores the last vacuum reading in memory. Lightweight and easy to use, the 4775 will provide the discriminating service technician with a dependable instrument for accurately measuring vacuum in an air-conditioning or refrigeration system.

Features

- Ergonomic durable case.
- · Auto shutoff.
- · LCD backlight and contrast.
- · Multiple units of measure.









HI-PERFORMANCE CHARGING HOSE

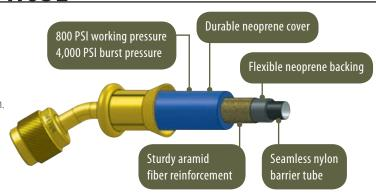
PolarShield® CHARGING HOSE

950, 900, 850 & 800 SERIES





- All Imperial® PolarShield® charging hoses are UL recognized and meet UL-1963, SAE-J2196 & EPA requirements for strength, pressure and refrigerant permeation.
- **Rugged, Multi-Refrigerant Nylon Barrier Construction** PolarShield hoses are compatible with all CFC, HFC & HCFC refrigerants (R-410A, R-404A, R-407C, R-134a).
- **High-Pressure** PolarShield hoses feature 800 PSI working pressure and 4,000 PSI burst pressure with a 5-to-1 safety factor.
- **Selection** PolarShield hoses are available with a variety of end connections, in yellow, red or blue, individually or in sets of three. Consult factory for lengths and end connections not listed below. (For Automotive R-134a hoses, see page 43.)



950 SERIES HOSES WITH LOW LOSS BALL VALVE SHUT-OFF AND 1/4" FFL* CONNECTIONS

LENGTH	BLUE	YELLOW	RED	SET OF THREE (B,Y,R)	
3′ (36″)	953-MRB	953-MRY	953-MRR	953-MRS	
5' (60")	955-MRB	955-MRY	955-MRR	955-MRS	
6' (72")	956-MRB	956-MRY	956-MRR	956-MRS	

^{*5/16&}quot; fittings available-contact factory for part numbers

900 SERIES PolarShield® HOSES WITH AUTOMATIC SHUT-OFF VALVE

Precision engineered automatic low loss 1/4"FFL* shut-off valve traps refrigerant within the hose to eliminate venting and finger burn.

900 SERIES HOSES - (1/4" FFL* CONNECTIONS WITH AUTOMATIC SHUT-OFF ON ONE END)

LENGTH	BLUE	YELLOW	RED	SET OF THREE (B,Y,R)
3'(36")	903-MRB	903-MRY	903-MRR	903-MRS
5' (60")	905-MRB	905-MRY	905-MRR	905-MRS
6' (72")	906-MRB	906-MRY	906-MRR	906-MRS

^{*5/16&}quot; fittings available-contact factory for part numbers

The 950 Series PolarShield® multi-refrigerant charging & evacuation hoses feature low loss ball valve shut-off and durable hi-pressure barrier construction. •UL recognized •800 PSI working pressure, 4,000 PSI burst pressure •Works with all refrigerant

gases including R-410A


850 SERIES PolarShield® HOSES FOR R-410A SYSTEMS WITH 5/16" ACCESS FITTINGS (1/4" x 5/16" hose connections)

LENGTH	BLUE	YELLOW	RED	SET OF THREE (B,Y,R)
3′ (36″)	853-MRB	853-MRY	853-MRR	853-MRS
4' (48")	854-MRB	854-MRY	854-MRR	854-MRS
5' (60")	855-MRB	855-MRY	855-MRR	855-MRS
6' (72")	856-MRB	856-MRY	856-MRR	856-MRS

800 SERIES PolarShield® HOSES - WITH STANDARD 1/4" FITTING*

LENGTH	BLUE	YELLOW	RED	SET OF THREE (B,Y,R)
3'(36")	803-MRB	803-MRY	803-MRR	803-MRS
4' (48")	804-MRB	804-MRY	804-MRR	804-MRS
5′ (60″)	805-MRB	805-MRY	805-MRR	805-MRS
6' (72")	806-MRB	806-MRY	806-MRR	806-MRS
8′ (96″)	808-MRB	808-MRY	808-MRR	808-MRS
12' (144")	812-MRB	812-MRY	812-MRR	812-MRS

^{*5/16&}quot; fittings available-contact factory for part numbers



HI-PERFORMANCE CHARGING HOSE

3/8" EVACUATION HOSE WITH 3/8" SAE SWIVEL CONNECTION

For faster evacuation and charging

3/8" hose in four lengths for larger jobs or applications where reduced service time is desired. 3/8" swivel ends. Eight-crimp ferrules. Available in yellow.

LENGTH	YELLOW
3'(36")	536-FTY
4' (48")	548-FTY
5' (60")	560-FTY
6' (72")	572-FTY

HOSE REPLACEMENT PARTS

S7958301 1/4" Hose Seal Gasket.
 S7958302 3/8" Hose Seal Gasket.
 S8921626 Brass Core Depressor.
 S10000265 1/2" ACME & 5/16"


Hose Seal Gasket.

6" LOW LOSS BALL VALVE ADAPTER HOSES

1/4" SAE 45° female x 1/4" SAE male straight fittings

Connects to any 1/4" SAE charging line. Non-restrictive for maximum flow. UL recognized – environmentally safe.

I	LENGTH	BLUE	YELLOW	RED	SET OF THREE (B,Y,R)
ſ	6"	800-MBB	800-MBY	800-MBR	800-MBS



200 SERIES HOSE SETS FOR R-410A

(5/16" x 5/16" hose connections)

LENGTH	SET OF THREE (B,Y,R)	
3' (36")	203-MRS	
5′ (60″)	205-MRS	
6' (72")	206-MRS	

800 PSI Working Pressure; 4,000 PSI Burst Pressure

200 SERIES HOSE SETS FOR R-410A

B, R - 1/4" x 5/16" hose connections Y - 1/4" x 1/4" hose connection

LENGTH	SET OF THREE (B,Y,R)
3' (36")	213-MRS
4' (48")	214-MRS
5'(60")	215-MRS
6' (72")	216-MRS

800 PSI Working Pressure; 4,000 PSI Burst Pressure

600 SERIES PREMIUM CHARGING HOSE

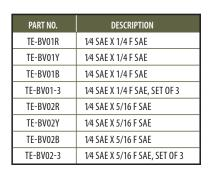
(1/4" x 1/4" hose connections)

LENGTH	SET OF THREE (B,Y,R)
3'(36")	603-MRS
5′(60″)	605-MRS
6' (72")	606-MRS
12′(144″)	612-MRS

600 PSI Working Pressure; 3,000 PSI Burst Pressure

HOSE CONVERSION ADAPTERS

The Imperial-Thermal Engineering conversion adapter consists of a compact ball valve that is ideal for retrofitting standard refrigerant hoses, providing instant refrigerant shut off capabilities. Available in standard 1/4" and 5/16" sizes for R-410A.







KWIK-COUPLER™ ADAPTERS

HOSE SHUT-OFF ADAPTERS . SAL

The Kwik-Coupler[™] adapter set is intended for use with refrigeration and air-conditioning service hoses when connecting to core valve type access fittings. Conventional threaded connecting is converted to push-pull operation which is faster, easier and positive sealing at all times. Valve cores are depressed automatically without adjustments or loss of refrigerant. Disconnecting is also accomplished without loss of refrigerant.

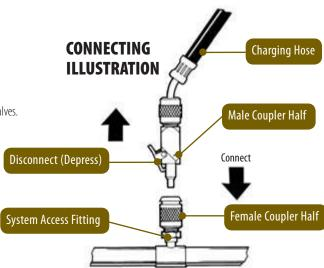
An automatic shut-off valve retains refrigerant pressure in a disconnected hose. This feature permits transferring high side hose refrigerant through the service manifold into the low side, thereby eliminating waste and hazardous high pressure discharge and atmospheric damage.

Features

- Automatic full depression of core valves without adjustment, regardless of core position.
- Coupler halves separately connect to access fitting and hose end, then easy push/pull operation automatically opens or closes system without loss of refrigerant.
- Automatic shut-off of hose ends permits discharging high side hose through manifold into low side.
- Eliminates hazardous discharge of refrigerant and oil from system when disconnecting hose.
- Simplifies operation of charging critical amount of refrigerant into small systems.
- Prevents finger burn when disconnecting especially servicing heat pumps in cold weather.
- Core depressors in hose ends no longer necessary speeds servicing of systems with hand valves.
- **16-C** Straight Coupler (45° Flare) 1/4" female x 1/4" male.
- **17-C** 90° Elbow Coupler (45° Flare) 1/4" female x 1/4" male.
- **18-C** (Set) includes 16-C and 17-C.
- **26-C** Straight Coupler (45° Flare) 5/16" female x 5/16" male.
- **27-C** 90° Elbow Coupler (45° Flare) 5/16″ female x 5/16″ male.

26-C and 27-C. NOT UI APPROVED

17-C WORKS WITH R-410A 16-C



WARNING: Do not allow any refrigerant cylinder, connected for charging, to be exposed to system high side pressure cylinder - explosion could result!

AUTOMOTIVE KWIK-COUPLER™ ADAPTER FOR R-12

19-C (Set) Same as 18-C except with special female coupler for use on 3/16" high side automotive access valves.

20-A High side adapter. Converts 3/16" system access valve to 1/4" access valve for use with standard 1/4" charging hose.







R-410A

23-C & 24-C HI-DUTY® SHUT-OFF COUPLERS

- Coupler captures refrigerant within hose, eliminating refrigerant loss, atmospheric damage and finger burns.
- Connects guickly & easily to any standard 1/4" SAE refrigerant hose.
- Solid brass construction for years of dependable service.
- Innovative modular design permits easy field repairs.

SHUT-OFF COUPLERS

PART NO. DESCRIPTION	
23-C	Straight 1/4" SAE Shut-Off Coupler
24-C	90 Degree 1/4" SAE Shut-Off Coupler
25-K	Coupler Service Kit

KWIK-COUPLER™ ADAPTERS

KWIK-COUPLER™ REPAIR KITS

The Kwik-Coupler[™] adapter repair kit is intended for use with Imperial® brand 16-C, 17-C, 18-C and 19-C Kwik-Coupler[™] adapters and PolarShield® KC-Series hose. The male repair kit includes a threaded hex sleeve for replacement on straight coupler assemblies.

KCK-M Male Kwik-Coupler™ Adapter Repair Kit - Repairs 2 Male Couplers

Includes: Hex Sleeve (2), Spring (2), Stem Assembly (2) and Sealant

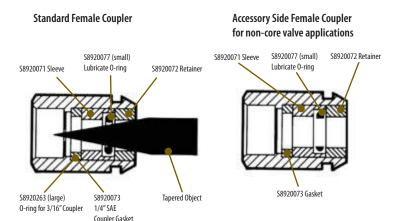
REPAIR INSTRUCTIONS

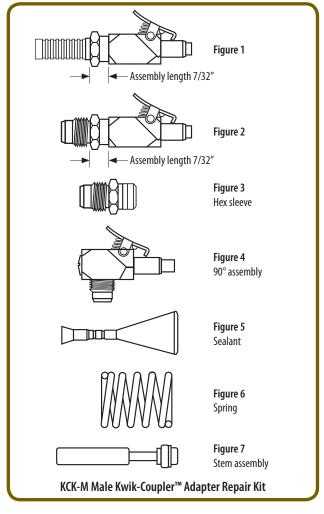
- 1. Remove threaded sleeve on end of Kwik-Coupler™ adapter. A vise may be necessary to remove old straight sleeve the 90° has a screwdriver slot on back for removal.
- 2. Discard old stem and spring.
- 3. Use a wire brush to clean sealant residue from disassembled parts.
- 4. Insert new stem and spring.
- 5. Apply one bead of thread sealant completely around the thread. Do not apply an excessive amount of sealant this may damage o-ring seal and cause leakage. Assemble to length at right (Fig. 1 & 2). For 90° style, engage threads until the bottom of the slot is even with the back of the coupler (Fig. 4).
- 6. Allow sealant to cure at least 30 minutes. The Kwik-Coupler™ adapter is now ready to use.

KCK-F Female Kwik-Coupler™ Adapter Repair Kit -Repairs 5 Standard and 5 Automotive Female Couplers (Not for 26-C and 27-C)

Includes: Retainer (2), Gasket (5), O-Ring (10) and O-Ring 3/16" for Automotive (5) REPAIR INSTRUCTIONS

- 1. Insert tapered object (pen or pencil) and press against threaded retainer. Unscrew and remove retainer, sleeve and rubber seals.
- 2. Lubricate new seals and reassemble. Tighten retainer to zero clearance plus 1/8" turn. The Kwik-Coupler™ adapter is now ready for use.



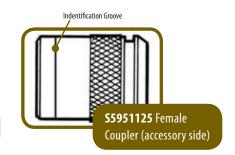


KWIK-COUPLER™ ADAPTER REPLACEMENT PARTS

PART NO.	DESCRIPTION	USED ON
\$8920069	Male Coupler 1/4"-Straight	16-C, 17-C, 18-C, 19-C
S8920071	Female Coupler 1/4" & 3/16"-Sleeve	16-C, 17-C, 18-C, 19-C
S8920072	Female Coupler 1/4" & 3/16"-Retainer	16-C, 17-C, 18-C, 19-C
S8920073	Female Coupler 1/4"-Gasket	16-C, 17-C, 18-C, 19-C
S8920074	Female Coupler 1/4"-Low Side	16-C, 17-C, 18-C, 19-C
S8920077	Female Coupler 1/4", 3/16" & 5/16"-0-Ring	16-C, 17-C, 18-C, 19-C
S8920082	Male Coupler 1/4"-90°	16-C, 17-C, 18-C, 19-C
S8920261	Female Coupler 3/16"-High Side	19-C
S8920263	Female Coupler 3/16" - O-Ring	19-C
S5951125	Female Coupler 1/4″-for Non-Core Valve Application	16-C, 17-C, 18-C, 19-C
KCK-F	Repair Kit For All Female Couplers	
KCK-M	Repair Kit For All Male Couplers	







REFRIGERANT CHARGING & RECOVERY

KWIK-VISE™

Refrigerant Recovery Tool

PT-109

Line piercing/refrigerant recovery tool pierces, seals and locks on to copper lines in one swift motion.

Self-adjusting! No need to adjust the tool for different sizes of tubing. The tension system automatically locks pliers on copper tubing 1/4" to 1/2" (6 mm-12 mm) 0.D.

To use, simply position the PT-109 on the tubing to be pierced. Close the pliers quickly and firmly. The pliers will automatically adjust and lock into a tightly sealed, secure position.

Features

- Replaceable hardened, stainless steel pierce and brass valve assembly (\$16002045).
- Capacity: 1/4" thru 1/2" O.D. refrigerant copper tubing.
- Durable: made with high-carbon, heat treated steel jaws.
- Works with all refrigerants CFC, HFC, HCFC and Zeotropic, Azeotropic.
- 90° elbow valve eliminates tangling and interference problems.

\$16002045 Replacement pierce and brass valve assembly.



KWIK CHARGE®

Liquid Low Side Charger

Provides fast, safe charge - essential for today's blended refrigerants!

The Kwik Charge® charging unit accepts liquid refrigerant from the cylinder and discharges into low side of the system. Charging rate is up to eight times faster than vapor charging. In addition, liquid charging is required when using R-410A and other blended refrigerants. Attach the Kwik Charge device to the low side of the charging manifold. Charging hose is connected from Kwik Charge device outlet to low side of refrigeration system. Internal metering element reduces liquid flow to a level below capacity of compressor. This assures a safe, fast charge without endangering the compressor. A built-in ball check valve automatically opens when drawing a vacuum to assure rapid, unrestricted evacuation. Can be used with all fluorinated hydrocarbon refrigerant systems.

Features

- Up to 8 times faster than vapor charging.
- No need to heat refrigerant cylinder.
- Built-in check valve opens for drawing unrestricted vacuum.
- No pressure drop in cylinder.
- One charger services all units 1/2 ton or larger.

535-C Kwik Charge® charging unit 1/4" female SAE flare inlet, 1/4" male SAE flare outlet.

545-C Kwik Charge® charging unit 5/16" female SAE flare inlet, 5/16" male SAE flare outlet.





535-C

CONNECTION TO MANIFOLDS

(connect all hoses as usual)

2-Valve Connect Kwik Charge® charger to low side fitting. Arrow downward.



Can be connected to refrigerant cylinder rather than manifold.



4-Valve Unscrew end fitting & reverse, then connect to refrigerant fitting as shown (flow arrow on body points upward).



REFRIGERANT CHARGING & RECOVERY

VIZI-VAPR CHARGER

7701

Many problems can arise from improper charging of any type of refrigeration system. Vizi-Vapr makes it possible to correctly charge a system every time. Liquid refrigerant being charged is transformed into a saturated vapor through a small orifice which thereafter can be viewed to ensure the system gets charged properly.

The Vizi-Vapr eliminates the problem of slow vapor charging by removing the refrigerant from the cylinder as a liquid and injecting it into the system as a saturated vapor. Since the liquid refrigerant is removed from the cylinder by its own pressure, no heat is removed from it and the cylinder does not get cold. Refrigerant blends must be removed from their containers as liquid. Using the Vizi-Vapr, the blend can be charged into the system as a saturated vapor without any composition change. Vizi-Vapr is adjustable from 1/8hp up to 50hp. The operation is completely visible so there is little danger of liquid entering the system.

WORKS WITH **R-410A**7701

VIZI-VAPR REPAIR KIT 7701RK

Complete set of gaskets, "O" rings, and back-up rings required for repairing the 7701 Vizi-Vapr.

PROCESS TUBE ADAPTER FOR CHARGING & TESTING

Offers a convenient method of making a service connection to a hermetic unit. Also ideal for providing a connection in testing coils and tubing installations. Handles pressure to 100 PSI. To connect to a hermetic system, pinch-off tube is cut off and adapter is slipped over cut end of tube and tightened. Synthetic rubber seal of adapter grips and seals outside of tube. This gives a 1/4"SAE male flare connection to the system for evacuating, charging or testing. After system is recharged, tube is pinched off next to adapter. Adapter is then removed and tube is cut off and sealed with solder. Adapter can be reused repeatedly.

PART NO.	TUBE O.D. (in.)	SAE FLARE END (in.)
241-F-03	3/16	1/4
241-F-04	1/4	1/4

Pinch-off tube on hermetic compressor is cut off and 241-F is placed on tube. Charging line is connected to flare end of 241-F.





Imperial

PIERCING VALVES

3-IN-1 PIERCING VALVE


Fast, easy, secure installation. Provides access to line at any point for charging, testing or evacuation. Two valves cover 3/16" to 5/8" O.D. tubing. Has depressor valve and needle valve shut-off.

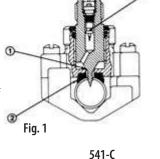
Valve clamps on tubing line with two captive slotted-head screws: positive built-in mechanical stop for each tube size eliminates tightening guesswork. To pierce tube, thread down the combination I/4" flare port, stem and needle using knob furnished or a suitable wrench, back off stem and connect depressor-type hose for testing or charging. After service is completed valve is closed and left on line for future service. Dust cap provided.

Three-point sealing [in Fig. 1: (1) needle-type valve, (2) gasket and (3) check valve] prevents leakage. Neoprene seal withstands temperatures near 300°F.

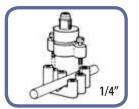
541-C Fits 3/16", 1/4" and 5/16" 0.D. tubing. **542-C** Fits 3/8", 1/2" and 5/8" 0.D. tubing.

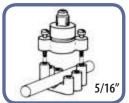












ACCESS VALVES & ADAPTERS

ACCESS FITTINGS/SWIVEL ADAPTERS

9-C Straight adapter, 1/8" female pipe by 1/4" SAE female swivel connection.

10-C 90° swivel adapter,1/4" SAE male flare by 1/4" SAE female flare swivel connection

with core depressor.

ACCESS VALVES

These valves are designed to facilitate charging and testing of refrigeration systems. Furnished with flare cap on valve end.









VALVE CORE DEPRESSOR

For 1/4" male flares.



PART NO.	DESCRIPTION
7025	FOR 1/4" MALE FLARES

R-410A BRASS ADAPTER

Convert new R-410A system ports with 5/16" SAE connections to 1/4" SAE. **WORKS WITH**



R-41UA				
PART NO.	MALE	FEMALE		

PART NO.	MALE	FEMALE	OTHER	APPLICATION
TE-BA01	1/4"SAE	5/16" SAE	W/ CORE AND DEPRESSOR	R-410A INTERNATIONAL

R-410A 45° BRASS ADAPTER

Convert new R-410A system ports with 5/16" SAE connections to 1/4" SAE at 45°.



WORKS WITH	7
SR-410A	2
	ر

PART NO.	MALE	FEMALE	OTHER	APPLICATION
TE-BA0145	1/4" SAE	5/16" SAE	W/ CORE AND DEPRESSOR	R-410A INTERNATIONAL

ADDITIONAL END FITTING OPTIONS

Imperial–Thermal Engineering understands that no two jobs are alike. In keeping with our commitment to serve the HVAC/R professional we offer a multitude of end fitting options custom tailored for your application. Listed below is a sample of the end fittings available in any combination. Please call customer service for your inquiries, (888) 467–8665.

 1/4 Anti-blow back
 1/2 Acme FFL 90°
 1/4 FFL 90°
 1/4 Hex Nut

 1/2 Acme Anti-blow back
 1/2 Acme 14mm
 1/2 Acme Hex Nut
 1/4 Hex Nut 45°

 1/2 Acme FFL
 1/4 FFL
 1/2 Acme Hex Nut 45°
 1/4 Hex Nut 90°

1/2 Acme FFL 45° 1/4 FFL 45° 1/2 Acme Hex Nut 90° In-line filter element (10 microns)

Imperial THERMAL ENGINEERING COMPANY DEPENDABLE UNDER PRESSURE

CAP-CHECK

The Cap-Check is a Imperial-Thermal Engineering innovation that has made cap tube cleaning possible and practical. It is designed to pump a high rate of oil into the cap tube to build up pressures needed to open any plugged cap tube, and will clean partially plugged cap tubes when used with the Imperial-Thermal Engineering Chaser Kit.

CAP-CHECK 1003

Cap-Check is a portable, self contained hydraulic power unit with auxiliary equipment especially adapted to cleaning refrigeration capillary tubes. A 0-5000 PSI gauge shows pressure build-up if cap tube is restricted and also shows when chaser has passed through the tube. A trigger operated gauge shutoff is provided so the gauge will not be damaged if pressures greater than 5000 PSI are desired. A 30"high pressure hydraulic hose with a 1/4"SAE male flare outlet connects the cap tube to the Cap-Check for simple handling. An adapter is supplied to connect the cap tube directly to the hose outlet without a flared fitting.



Chaser Kit is the only means available to clean partially plugged cap tubes. It must be used with the Imperial-Thermal Engineering Cap-Check since no other cap tube cleaning tool provides a rate of oil flow large enough to remove partial restrictions even from the smallest cap tubes. The Chaser Kit consists of 10 spools of lead alloy wire which can be used as a chaser for the 10 most popular sizes of cap tubes (.028, .031, .036, .039, .042, .046, .050, .055, .064, .070). In addition to the wire, a cap tube gauge, a set of sizing tools, and a combination file/reamer are all included in a durable metal case.



Cap-Check Outfit includes both the Cap-Check and Chaser Kit in one compact case along with an extended base that holds the Cap-Check. The Cap-Check can be operated with one hand, allowing high pressures to be easily pumped. Carrying case has clips to hold Cap-Check, Chaser Kit, hose, handle, and extended base.



1101



CAP-CHECK ACCESSORIES

A capillary tube is the most likely place a blockage in a system can occur and can cause a system to operate very inefficiently. Therefore it is essential to have the proper tools on hand to fix this very common problem. Below are accessories that we recommend for the Cap-Check and your service arsenal.

PART NO.	NAME	DESCRIPTION	
1003RK	Cap-Check Repair Kit	Complete set of gaskets, "O" rings, springs and balls for Part No. 1003 Cap-Check, with instructions	
1011	0-5000 PSI Gauge	High pressure gauge for Part No. 1003 Cap-Check with a pressure range from 0-5000 PSI	
1012	30" Hydraulic Hose Replacement	30" high pressure hydraulic hose with a 1/4" SAE male flare outlet	
1102	Cap-Gauge	Pocket knife type cap tube gauge with 10 stainless steel gauges to measure the most popular sizes of cap tubes	
		(.028", .031", .036", .039", .042", .046", .050", .055", .064" .070")	
1201	Carrying Case	Heavy duty case provides maximum protection from wear and tear when not in use	
1301	Extended Base	Extension for the base of the Cap-Check providing better accessiblity in certain situations	

CAPILLARY TUBING

Imperial-Thermal Engineering quality capillary tubing - available in 100ft. coils.

PART NO.	SIZE
CT-31-100	.031" ID X 100 FT
CT-36-100	.036" ID X 100 FT
CT-42-100	.042" ID X 100 FT
CT-49-100	.049" ID X 100 FT
CT-54-100	.054" ID X 100 FT
CT-59-100	.059" ID X 100 FT
CT-64-100	.064" ID X 100 FT
CT-70-100	.070" ID X 100 FT

CALCULATORS

Reference points on a variety of topics and scales to make even the most technically demanding jobs a breeze.

ROOM AIR CONDITIONER CALCULATOR 5100

Used to determine size of air conditioner unit with allowances for:

- Exposed and unexposed walls.
- Exposed and unexposed windows.
- · Roof and ceiling insulation.
- · Heat gain from number of people.

This calculator selects amount of capacity needed in a cooling load of 5000–24000 BTUs per hour, and indicates the size of unit required in BTU ratings. The calculator not only simplifies the job of specifying window air conditioners, but also eliminates misapplication and paper work. An ideal service and sales tool for the estimator and service engineer, the calculator is imprinted with full directions.



AIR DUCT CALCULATOR

5125

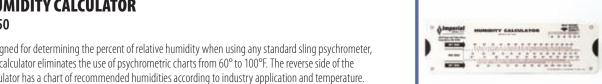
This ingenious, pocket-size Air Duct Calculator uses only three slides to give all of the information needed when figuring the sizes of air ducts. Convenient tables printed on the back of the calculator supply additional data in a handy, easy-to-use form. The few words of instruction needed to understand and use the different slides are printed on the calculator face, where they cannot be lost or mislaid.

Used to determine:

- Size of air ducts by the equal pressure loss method.
- Size of round ducts vs. rectangular ducts.
- Weight per foot of round ducts by U.S.S. gauge.
- Weight per foot of rectangular ducts by U.S.S. gauge.
- Recommended duct velocities.
- Friction loss of 1-1/2 radius elbows.
- Gauge of metal for size of ducts.

HUMIDITY CALCULATOR 5150

Designed for determining the percent of relative humidity when using any standard sling psychrometer, this calculator eliminates the use of psychrometric charts from 60° to 100°F. The reverse side of the calculator has a chart of recommended humidities according to industry application and temperature.



TROUBLESHOOTING CALCULATOR 5175

This calculator simplifies the job of diagnosing cooling system troubles. Ideally suited to the needs of the expert as well as the needs of the trainee, it provides immediate reference, from COMPLAINT to POSSIBLE CAUSE to REPAIR.

Features

- 19 major 'Complaint' sections.
- 32-part 'Trouble Shooting' Index.
- 127 'Possible Cause' items.
- All items keyed to 'Repair' window.





CALCULATORS

Imperial THERMAL ENGINEERING COMPANY DEPENDABLE UNDER PRESSURE

On-the-fly calculations can be made very easily to help troubleshoot a system, saving you valuable time!

CAPILLARY TUBE AND TROUBLESHOOTING CALCULATOR 5180

TWO SLIDE CHARTS IN ONE

This is a dual-purpose slide chart. One side is a new, scientific approach for selecting readily available standard capillary tubing sizes to replace the hard-to-get sizes that original manufacturers often recommend. The other side is a troubleshooting calculator that simplifies the job of diagnosing cooling system trouble where the capillary tube is suspect.

REFRIGERATION CALCULATOR 5300

A time-saving and easy-to-use calculator to supply technical refrigeration data:

- · Hermetic terminal colors.
- Thermostatic control settings.
- Pressure control settings.
- · Head and back pressures.
- · Hermetic motor diagrams.
- · Temperature pressure chart.

The calculator graphically shows vital refrigeration data and provides service information not available in any other form.





BOOKS


REVIEW OF VACUUM FOR SERVICE ENGINEERS 5225

The story of how vacuum is used as a tool to dehydrate and degas a refrigeration system. This text is the only publication that clearly and non-technically explains vacuum fundamentals for the service man or engineer.


Illustrated with charts, photographs, and diagrams, this authoritative handbook describes and explores vacuum terms, properties, uses, activities, advantages, limitations, and techniques.

Features


- Covers key service-related topics.
- Vital for processing engineer, serviceman.
- · What vacuum means.
- · How a pump works.
- · Sizing high vacuum pumps and lines.
- Vacuum gauges procedure for dehydration, degassing, leak detection.



Take "The Easy Way" with "Review of Vacuum for Service Engineers" by Saunders & Williams









SQUARE HEAD BOLT SOCKET ADAPTER

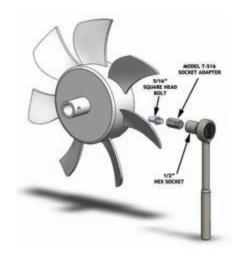
THE SQUARE WONDER™ SQUARE HEAD BOLT SOCKET ADAPTER T-516

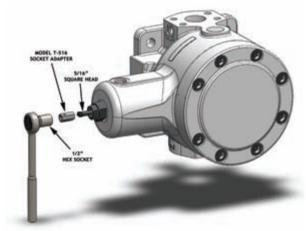
This incredible tool fits into 1/2" hex sockets and enables the technician to easily remove 5/16" square head locking bolts. It allows easy access to places where valve wrenches will not work or when more leverage is required.

COMMON APPLICATIONS INCLUDE:

- Refrigeration & A/C service valves.
- Condenser fan blades with bottom side and right side up hubs.
- Small and large concave blower wheels.
- Beam clamps for hanging all-thread rods (used in electrical, plumbing and A/C applications).
- Square head lag screws.
- Pipe plugs, pump heads for gauge ports, water and pneumatic plugs, gas furnace manifold plugs.
- Adjustment screws for pressure switches.
- Great for Carrier, York, Addison, Rheem, Aaon, Bard, Trane and many more.







HEATERS

Quick and easy process of pressurizing a refrigerant supply cylinder to move any refrigerant to another vessel.

CYLINDER HEATER 3054

A quick, convenient, easy-to-use means to pressurize refrigerant supply cylinders to move any refrigerant to another vessel or charging dispenser, the 3054 Cylinder Heater is designed to fit 30lb. and 50lb. containers. It also can be used on 125lb. cylinders and fits the refrigerant cylinders in many recovery units. The device consists of a 6"x 28" flexible silicone rubber heating element with extra-long Velcro straps, built-in molded thermostat, and power cord. The heater draws 200 watts at 120 VAC and has a 135° preset thermostat.

3054-230V

230 Volt model available for European market.





CHARGING SCALES

CHARGING SCALE

4900

The 4900 refrigerant charge scale is the ideal choice for field service work. With a high resolution LCD screen that reads in both lbs, and kg., this scale comes packaged in a convenient carrying case and is powered by (1) 9 volt battery (included).

Features

- Battery operated (9V) for ease of portability.
- 220lbs. (100kg.) capacity.
- High resolution LCD screen with backlight capability.
- · Automatically powers off.
- 5q, 0.25oz. resolution.
- Readout in lbs. or kg.
- Zero/Tare capable.
- Weight 6.5lbs.
- Extra sturdy aluminum bound case.

Convenient solution for refrigerant charging.
Easy to use, even easier to carry around.



OIL PUMPS & ACCESSORIES

OIL PUMPS & ADAPTERS KITS

Precisely and exactly the right amount of oil in the cleanest and most efficient manner. Allow for all popular sizes of oil cans and bottles to fit with our oil pumps.

CHARGE-OIL PUMP

It charges without pumping the compressor down thus reducing charging time by over 70%. Also avoids the embarrassment of spilling oil on the customer's premises. Provides the professional touch since oil can be accurately measured into the compressor without having to pour it from the can. Fits all popular brands of refrigeration oil.

Complete Adapter Kit supplied to accommodate most containers. The Charge–Oil Pump cap seals the can so pump need not be removed until can is empty. Thermal Charge–Oil Pump is a piston type high pressure pump designed to operate at pressures to 250 PSI. It pumps one quart in 20 full strokes of the piston. Pump is connected to compressor by refrigerant charging line or copper tubing from 1/4" male fitting.

Suitable for use with alkybenzene and POE oils.

PART NO.	DESCRIPTION
1702	Imperial-Thermal Charge-Oil Pump
1703	Imperial-Thermal Charge-Oil Pump for 5 Gallon Can

1702, 1703, 1751

DEPENDABLE UNDER PRESSURE

CHANGE-OIL PUMP

1751

1751 Change–Oil Pump is a companion to the famous Imperial–Thermal Engineering 1700 Charge–Oil Pump. It has been designed for use in pumping oil from refrigeration compressors, marine engines, and other equipment where it is impossible to drain oil in the conventional manner. Removing oil from refrigeration compressors before dehydrating with vacuum is a necessity. Suction tube is 5/16"OD semi-rigid plastic, 15"long. Suction tubes up to 60"long can be used if necessary. Will not pump under pressure. Pumping capacity about 10 strokes per quart.

ADAPTERS & REPAIR KITS			
PART NO.	NAME	DESCRIPTION	
1705	1702 & 1703 Repair Kit	Complete set of gaskets, bearings, rings, springs and washers for the repair of Imperial-Thermal oil pumps	
1751RK	1751 Repair Kit	Complete set of gaskets, bearings, rings, springs and washers for the repair of Imperial-Thermal oil pumps	
1768	Adapter Kit	Adapter kit for all popular cans and bottles of refrigerant oil. Kit contains 5 rings and one spacer to accommodate most oil containers	
1770	Adapter Kit	Suction adapter for aluminum Charge-Oil Pump, Converts part no. 1702 Charge-Oil Pump into suction pump for	
	- Auditer int	refrigeration, marine and other similar applications where it is impossible to draw oil in the normal manner	



VACUUM PUMP ACCESSORIES

These vacuum accessories will help you make easy vacuum connections in many types of systems.

MINI-VAC 1833

Mini-Vac is a compact High Vacuum Manifold which provides a 3/8" flare yoke and an electronic vacuum gauge sensor port (sensor not included). Features a 3/8" packless diaphragm valve to isolate the vacuum pump from the system. The Mini-Vac mounts on the pump with a 3/8" quick coupler.



Pictured with optional digital vacuum gauge.

MANIFOLD GASKET SET 1843

Gasket set for Part No. 1833 Mini-Vac.

MINI-VAC MANIFOLD AND 0-30" VACUUM GAUGE COMBO 1834

Combination of Part No. 1833 Mini-Vac Manifold and 0-30" mechanical vacuum gauge which attaches to the sensor port.



VACUUM TEE

1832

Vacuum Tee for evacuating from two ports with one vacuum source. (2) 3/8" MFL x 3/8" quick coupler. Includes (2) 3/8" x 1/4" x 6' (72") high vacuum hoses.



3/8" EVACUATION HOSE WITH 3/8" SAE SWIVEL CONNECTION

For faster evacuation and charging

3/8" hose in four lengths for larger jobs or applications where reduced service time is desired. 3/8" swivel ends. Eight-crimp ferrules. Available in yellow.

LENGTH	YELLOW
3' (36")	536-FTY
4' (48")	548-FTY
5' (60")	560-FTY
6' (72")	572-FTY



VACUUM PUMP ACCESSORIES

High quality vacuum pump oil and sealants help maintain your vacuum pumps and prolong their life.

VACUUM PUMP OIL 1813

Imperial-Thermal Engineering Vacuum Pump Oil keeps any high vacuum pump at maximum performance. No pump can deliver a lower pressure than its sealing oil's vapor pressure. This oil must have the viscosity to lubricate and seal clearances in the pump's moving parts at the extreme temperatures developed during continuous use.

- Premium quality mineral oil formulated to tolerate exposure to vacuums of 5 microns.
- Resists the formation of deposits and maintains its original lubricating properties over a long life.
- Offers very high vacuums, excellent lubrication, and long oil life.
- Available in 1gt. bottles, 6 per case.

PART NO.	CASE SIZE	GRAVITY, API	VISCOSITY	FLASH POINT	PRESSURE, MICRONS, HG, MAX
1813	(6) Quart Containers	29.2	SUS AT 100°F, 335	450°F	5



LIQUI-VAC 4036 & 4036-0

Features

- Sets up quickly.
- Seals to 1 micron.
- Remains flexible.
- Ready to use.

A real time-saver in servicing cooling systems, Liqui-Vac is the only liquid sealant with the capacity of sealing high vacuum connections. It will positively seal high vacuum leaks around threads, through flared connections, face joints, wherever metal joins metal. Liqui-Vac sets up quickly, but remains flexible for easy disconnection. Liqui-Vac is resistant to most solvents, can seal to 1 micron, and with stands temperatures from -100°F to ± 325 °F.

4036 4 oz. brush-in-cap can (Sold 12 per case)

4036-Q 1 qt. can





CHARG-CHECK

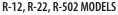


Accurately charge your refrigeration system with Charg-Check, available in a number of sizes to suit your needs.

CHARG-CHECK

Features

- Comes in three sizes to suit any application, 1lb. (16oz.), 5lb. (80oz.), and 10lb. (160oz.) sizes cover the field from light domestic to heavy commercial.
- Allows you to measure out precise quantities of refrigerant.
- Helps speed up the charging process by letting you charge with heat. All cylinders except the 16oz. model will hold a Model 7020 Heater Assembly (See page 68).
- Allows you to carry small quantities of refrigerant to the job, yet buy refrigerant in large quantities and keep the drum back at your shop.
- Is available in a steel carrying case to completely protect them from tough use. Cylinder need not be removed from the case as all connections and valves are accessible from front. Case forms a stand to set on the floor or bench. Case sold separately (See page 68).
- Easily used in the field. They hang onto system being charged by means of a top-mounted bail.
- Can be calibrated for ambient temperature variations by means of temperature correction chart on the side of the scale. This is required only if better than 2% accuracy is needed.
- Safety relief valve for protection.
- Plastic liquid level indicators.



PART NO.	CAPACITY	GRADUATION
7001	16 oz.	1/2 oz.
7002*	16 oz.	1/2 oz.
7005	80 oz.	1 oz.
7006*	80 oz.	1 oz.
7009	160 oz.	2 oz.
7010	160 oz.	2 oz.

*CARRYING CASE INCLUDED



HFC-134A MODELS WITH 1/4" SAE FITTINGS

PART NO.	CAPACITY	GRADUATION
U7001	16 oz. (450 G)	1/8 oz. (5 G)
U7002*	16 oz. (450 G)	1/8 oz. (5 G)
U7005	80 oz. (450 G)	1 oz. (25 G)
U7006*	80 oz. (450 G)	1 oz. (25 G)
U7009	160 oz. (900 G)	2 oz. (50 G)
U7010	160 oz. (900 G)	2 oz. (50 G)

*CARRYING CASE INCLUDED

GASKET SETS AND REPAIR KITS

Charg-Check Repair kits contain a complete gasket set and replacement gauge.

PART NO.	DESCRIPTION
7001GS	Gasket set for 16 oz. CHARG-CHECK
7001RK	Repair kit for 16 oz. CHARG-CHECK
7003GS	Gasket set for 2-1/2 lb. CHARG-CHECK
7003RK	Repair kit for 2-1/2 lb. CHARG-CHECK
7005GS	Gasket set for 5 lb. CHARG-CHECK
7005RK	Repair kit for 5 lb. CHARG-CHECK
7009GS	Gasket set for 10 lb. CHARG-CHECK
7009RK	Repair kit for 10 lb. CHARG-CHECK



CHARG-CHECK ACCESSORIES

Optional accessories for the Charg-Check Series charging cylinders

CARRYING CASES FOR THE CHARG-CHECK SERIES

An ideal way to protect the Charg-Check cylinder from various damage including a broken sight glass. The carrying cases are constructed of 20 gauge steel and supplied with a durable powder coat finish.

PART NO.	DIMENSIONS	USED WITH
7007	4.25"W x 16.75"H x 3.625"D	7001 / U7001
7008	4.75"W x 23.5"H x 5"D	7005 / U7005
7013	6"W x 25"H x 7"D	7009 / U7009



CHARG-CHECK HEATER ASSEMBLIES

7020 & 7024

7020 The 120 Volt heater assembly is threaded into the bottom of the cylinder to increase the speed

of the charge.

7024 The 240 Volt heater assembly is threaded into the bottom of the cylinder to increase the speed

of the charge.



HERMETI-CHECK



Hermetic compressors are permanently sealed which means there is little you can do to fix one that is broken on the inside. However with the following tools brought to you by Imperial-Thermal Engineering, you can test the compressor for any electrical problems it may have which can help determine the appropriate actions to take.

HERMETI-CHECK 2001

Hermeti-Check tests all single phase compressors up to 5 HP, 110, 220 or 277 volts.

Features

- Tied-up compressors may be freed by reversing motor rotations.
- Tests windings for opens, continuity, and grounds.
- Tests start and run capacitors and system relays by substitution.
- Measures running amps, 0–10, 50A range.
- Measures start and run volts, 0-150, 600V AC ranges.
- Compressors are tested in the manner in which they were designed to operate: split-phase, capacitor start, or PSC.
- Has provisions for connecting external run capacitor. (1) 30A breaker protected to allow high starting current with adequate overload protection.
- Complete with 220V adapter cord and capacitor leads.

WEIGHT	POWER	DIMENSIONS
3 LBS	110, 220, OR 277 VAC 50/60 HZ	12-1/8" x 8" x 3-3/8"

PROFESSIONAL SERIES DIGITAL HERMETIC ANALYZER 12501A

Features

- Easy to read digital LCD display.
- Tests and runs 110, 220 or 277 volt 50/60 Hz single phase compressors up to 5 HP.
- Tied-up compressors may be freed by reversing motor rotation.
- Tests windings for opens, continuity, and grounds.
- Checks capacitors for leaks, opens, and shorts.
- Measures capacitor values, 0-200, 0-2000 MFD ranges.
- Automatic capacitor discharge.
- Measures compressor amps, 0-30A.
- Measures start and run volts, 0-600VAC.
- Measures winding resistance, 0-2000 ohm.
- 500V megger for testing compressor windings for grounds.
- Compressors are tested in the manner in which they were designed to operate: split-phase, capacitor start, or PSC.
- Multiple internal starting capacitors: 100, 200 and 400 MFD values.
- Has provisions for connecting external run capacitor.
- 30A breaker protected.
- Complete with 220V adapter leads and capacitor leads.


Upgraded Features

- Combined run and start information onto single screen.
- Each screen describes what it is measuring.
- New safety features prevent switching from high voltage to low voltage measurement until charge has dissipated.
- Compressor cannot be started unless selector switch is in a run mode.

WEIGHT	POWER	DIMENSIONS
9.5 LBS	110, 220, OR 277 VAC 50/60 HZ	15-1/2" x 13-3/8" x 6"









ACCESSORIES



A compressor may just have a bad electrical part. These accessories will help determine exactly what is going on.

QUIK-START 2601

Quik-Start starts all single phase compressors up to 5 HP 110, 200, 277V AC. A trouble-shooting aid for determining whether fault lies with compressor or component parts. Fusetron protects against shorts and overloads, but allows high starting load. Capacitor leads provide means of starting split phase, capacitor start, or permanent split capacitor compressors.



TEST LEAD KIT 2605

Test Lead Kit consists of 4 leads 30" long with insulated test clips in each end for temporarily connecting relays, capacitors, etc., into a system for test purposes and has a 6ft. heavy duty power cord with a male plug on one end and insulated test clips on the other. Also has a 12" power cord with a female socket on one end and insulated clips on the other.



QUIK-START + TEST LEAD KIT COMBO 2602

Combination of Model 2601 Quik-Start and Model 2605 Test Lead Kit.

ADAPTER CORD

2136

Provides a 12"3-wire grounded power cord with standard female plug on one end and insulated clips on the other end. This cord is supplied as standard equipment with Models 2001, 2605, and 12501A.

COMPRESSOR TERMINAL REPAIR KIT GL-1000

The GL-1000 Gator-Lok is designed to repair burnt terminals on compressors up to 5 tons. Gator-Lok's unique design makes installation a snap and requires no special tools.

Gator-Lok is made from high quality materials. Once installed properly, it provides multiple points of contact on the burnt terminal.

Gator-Lok can be easily installed in minutes, therefore giving the technician the ability to restore power to the unit, and eliminates the need to replace the compressor.

Each Gator-Lok Kit includes a set of three Gator-Loks (1 red, 1 blue and 1 black 10 gauge wire with 30" leads).



LEAK DETECTION

Imperial THERMAL ENGINEERING COMPANY DEPENDABLE UNDER PRESSURE

REFRIGERANT LEAK DETECTOR HLD-1201

Building on their successful line of leak detection products, Imperial–Thermal Engineering introduces the HLD–1201 refrigerant leak detector. This durable hand held detector has increased sensitivity of up to 3 grams/0.105 ounces per year and a pump for faster response time. Utilizing newly developed semi-conductor gas sensing technology, the HLD–1201 is ideal for diagnosing leaks on air-conditioning and cooling systems utilizing a wide variety of common refrigerants.

Features

- Heated semiconductor gas sensor.
- High low leak sensitivity selector, 3 levels of sensitivity.
- Bright LED display.
- · Ambient concentration reset.
- Includes durable carrying case and reference source.
- Optional DC adapter 3.3V 0.5A.

Specifications

- Alarm method: Buzzer, Tri-color LED Bar Indicator.
- Power usage: (4) AAA size (6V DC) Alkaline batteries.
- Snake tube length: 15.5" (40cm).
- Dimensions / Weight: 173mm x 66mm x 56mm (400 grams)
 6.8" x 2.6" x 2.2" (14.1 oz).
- Accessories: Aklaline batteries (4 pieces), user manual, leak check bottle, carrying case.
- Battery Life: 7 hours normal usage.
- Auto Power off: 10 minutes.
- Disable Auto Power off: Press and hold (HI) button then power on the meter.



LEAK DETECTION SENSITIVITY				
SENSITIVITY HI MEDIUM LO				
R-22, R-134a	0.105 OZ (3G) /YEAR	0.529 OZ (15G) /YEAR	1.05 OZ (30G) /YEAR	
R-404A, R-407C, R-410A	0.141 OZ (4G) /YEAR	0.705 OZ (20G) /YEAR	1.41 OZ (40G) /YEAR	

ULTRASONIC LEAK DETECTOR TYPE VPE 9997

The VPE Leak Detector represents state-of-the-art technology for pin-pointing leaks in air conditioning/refrigeration systems. Able to detect both vacuum and pressure leaks, the VPE overcomes the disadvantages inherent in other types of leak detectors. No ultraviolet dyes or tracer gases are necessary, and the VPE can detect any gas, even in a gas-saturated environment. The VPE offers both visual and sound identification via the LED display and the included headset. Lightweight and easy to use, the VPE is a tool every technician should have.

Features

- Detects any type of refrigerant gas.
- Battery-powered for cordless operation.
- Does not require tracer gases.
- Detects vacuum and pressure leaks.
- Headset and padded carrying case included.
- Adjustable sensitivity.

Specifications

- Nominal sensitivity: -80db / V / uBar.
- Frequency response: 38 to 42 kHz.
- Display: 10-bar element graph audio output.
- Power: 9V cell.
- Battery life: 15 hrs. continuous.
- Headset: dynamic 32 ohm.
- Size: 4.56" x 2.40" x 0.866".
- Weight: 1/2lb.
- Housing: durable PVC/aluminum.



LEAK DETECTION



LEAK-TEC

4014

Leak–Tec is a non-toxic, nonflammable liquid that produces a white foam of live bubbles at the point of leakage. The high viscosity enables the liquid to cling to surfaces long enough to pinpoint leaks as small as .05oz. per year. The liquid spreads quickly and penetrates oil and grease films common on metal surfaces. Used in small amounts, the mass of bubbles will continue to foam as long as pressure is maintained on the equipment being tested. Leak–Tec is stocked in 4oz., 8oz. and 1 gallon containers in two different formulas to fit most applications. Additional formulas and container sizes are also available as special order.

Features

- Fast- quickly finds and pinpoints the smallest of leaks.
- Safe- does not affect metal or rubber and is nonflammable.
- Economical- a few drops do the job.
- Convenient- unbreakable dispenser bottle.
- Stocked in 4oz. and 8oz. squeeze bottles, and 1 gallon jugs.



Specifications

No.4014 Formula 372E. Application: compressed air and stable gases. Sensitivity: 1 x 10⁻⁵ std. cc of air per sec. Temperature Range: +35°F to +160°F.

AVAILABLE SIZES				
PART NO.	CONTAINER			
4014	4 OZ			
4014-80Z	8 OZ			
4014-G	GALLON			

Specifications

No.4015 Formula 372G. Application: Refrigerants, low temp. Sensitivity: 1 x 10⁻⁴ std. cc of air per sec. Temperature Range: -35°F to +180°F.

AVAILABLE SIZES				
PART NO.	CONTAINER			
4015	4 OZ			
4015-80Z	8 OZ			
4015-G	GALLON			

OTHER SIZES AVAILABLE AND SPECIAL FORMULAS AVAILABLE.



THREAD CONNECTIONS



MACHINE SURFACE CONNECTIONS



SOLDERED OR WELDED CONNECTIONS



ASK FOR OUR VOCATIONAL TRAINING UNITS CATALOG!

PROVIDING DEDICATED AND HIGH QUALITY EDUCATIONAL TOOLS FOR TOMORROW'S HVAC/R INDUSTRY.



TABLETOP HEAT PUMP TRAINER



BASIC REFRIGERATION



GAS FIRED HEATING CONTROL BOARD





ASK FOR OUR VOCATIONAL TRAINING UNITS CATALOG!

PROVIDING DEDICATED AND HIGH QUALITY EDUCATIONAL TOOLS FOR TOMORROW'S HVAC/R INDUSTRY.

FUNDAMENTALS OF REFRIGERATION

INDUSTRIAL REFRIGERATION



TU-155

TU-420

RESIDENTIAL WIRING DEMONSTRATOR



TUE-200







UPFRONT STRIPPERS-COMBINATION TOOLS

Low profile pivot

IE-110

hardware

- Serrated pliers nose for pulling and looping wire.
- (6) upfront, precision–ground stripping stations for solid and stranded wire.
- Wire cutter.
- (6) screw sizing and cutting stations.
- Wire terminal and 7–8 mm automotive ignition crimp stations.
- Highly visible, easy-to-read graphics.
- Cushion grips.
- Available in AWG, metric or combination AWG/metric models.

5-IN-1 COMBINATION TOOL

IE-110

- Strips: 22/20/18/16/14/12/10 AWG.
- Crimps insulated and non-insulated: 22-18, 16-10 AWG; non-insulated: Auto 7 & 8 mm.
- Screw cutter: 4-40 / 5-40 / 6-32 / 8-32 / 10-32 / 10-24.
- Wire sizes, etc., are embossed in metal and paint-filled.
- · Air-pocket cushion grips.





Longer cutter handles heavier wire. Curved cutter for improved cutting action - requires less force

Wire looping hole

Screw cutter/sizing holes are close to the pivot for more leverage easier to shear screws

PART NO.	DESCRIPTION	STRIPPER SIZE (AWG)	CUTTER TYPE	CRIMPS INSULATED (AWG)	CRIMPS NON - INSULATED (AWG)	SCREW CUTTER	NOM. LENGTH (in.)
IE-110	Super 5-in-1 Combination	10-22	Curved-long	10-22	10-22 7-8 mm Auto	4-40 / 5-40 / 6-32 8-32 / 10-32 / 10-24	8-1/4
IE-112	Combination Metric/AWG	10-20, 0.75-6.0 mm ²	Straight	10-22	10-22 7- 8 mm Auto	6-32 / 8-32 / 10-32 3.5/4.0/5.0 mm	9-1/2
IE-114	Metric	0.75-6.0 mm ² , 10-22	Straight	1.5-6.0 mm 10-22	1.5-6.0 mm, 10-22 7-8 mm Auto	2.5/3.0/3.5/4.0/ 4.5/5.0 mm	8-1/4

UPFRONT CUTTERS/CRIMPERS

UPFRONT CUTTER/CRIMPER/STRIPPER

IE-136

- Curved cutter reduces force required to cut; longer blade length capable of cutting NM–B cable in a single stroke.
- · Wire looping holes in jaw.
- Screw cutter/sizing holes are moved closer to the pivot for more leverage, making it easier to shear screws.
- Strips: 10-22 AWG.
- Crimps: insulated 10-22 AWG.
- Crimps: non-insulated 10-22 AWG, 7-8 mm Auto.
- Screw cutter: 4-40 / 6-32 / 8-32 / 10-32 / 10-24.
- Anvil-type wire cutter at nose of pliers.

Stop for nose cutter reduces blade wear screws

Screw cutter/sizing holes are close to the pivot for more leverage - easier to shear screws

Positive stop provides consistent stripper diameter; prevents cutting strands of conductor cut heavier wire with ease

IE-135

- Anvil-type wire cutter at nose of pliers.
- Insulated and non-insulated crimp stations.
- Screw sizing and cutting stations.
- Precision–ground stripping stations.
- Highly visible, easy-to-read graphics.
- Cushion grips.

Conforms to ASME Standard B107.500-2010

PART NO.	DESCRIPTION	STRIPPER SIZE (AWG)	CUTTER TYPE	CRIMPS INSULATED (AWG)	CRIMPS NON - INSULATED (AWG)	SCREW CUTTER	NOM. LENGTH (in.)
IE-135	Crimper/Cutter with 6 Strip Stations	10-22	Anvil	10-22	10-22, 7-8 mm Auto	4-40 / 6-32 / 8-32 / 10-32 / 10-24	8-3/4
IE-136	Upfront Cutter/ Crimper Stripper	8-18 Solid 10-22 Stranded	Anvil Curved-long	10-22	10-22, 7-8 mm Auto	4-40 / 6-32 / 8-32 / 10-32 / 10-24	8-1/2

UPFRONT STRIPPERS/CUTTERS

HEAVY-DUTY UPFRONT STRIPPERS & CUTTERS

- Serrated pliers nose for pulling and working wire, small nuts, etc.
- AWG and metric wire sizes are embossed in steel and pad printed for high visibility.
- 2-piece hardened steel pivot for lifetime service.
- Lock to protect cutting and stripping edges when stored.
- Spring return to help speed work.
- Large air-pocket cushion grips for greater comfort.
- **IE-120** Strips solid wire AWG gauges: 20/18/16/14/12/10 AWG; .8/1.0/1.3/1.6/2.0/2.6 mm.
- **IE-125** Strips stranded wire AWG gauges: 26/24/22/20/16 AWG; .40/.50/.65/.80/1.0/1.3 mm.
- **IE-130** Strips solid wire AWG gauges: 30/28/26/24/22 AWG; .25/.32/.40/.50/.65 mm.
- **IE-132** Cutter for copper wire to 10 AWG and fine stranded cable.









PART NO.	DESCRIPTION	STRIPPER SIZE (AWG)	CUTTER TYPE	NOM. LENGTH
IE-120	H-D Stripper/Cutter	10-20 Solid 0.8-2.6 mm	Scissors	6-1/4
IE-125	H-D Stripper/Cutter	16-26 Stranded 0.4-1.3 mm	Scissors	6-1/4
IE-130	H-D Stripper/Cutter	22-30 Solid 0.25-0.65 mm	Scissors	6-1/4
IE-132	H-D Cutter		Scissors	6-1/4

Conforms to ASME Standard B107.500-2010

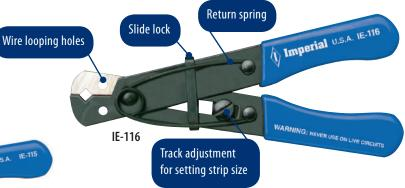
UPFRONT STRIPPERS/CUTTERS

"V" STRIPPERS

- Strips and cuts solid and stranded wire.
- · Adjustable stripping station.
- Scissors-action cutter.
- Holes in jaw for looping wire.
- Cushion grips.
- Available with lock and return spring.



Conforms to ASME Standard B107.500-2010



PART NO.	DESCRIPTION	STRIPPER SIZE (AWG)	CUTTER TYPE	NOM. LENGTH
IE-115	Economy "V" Stripper • Track adjustment for setting strip size	10-20	Scissors	5
IE-116	Standard "V" Stripper • Track adjustment for setting strip size • Automatic Return Spring • Slide Lock	10-20	Scissors	5

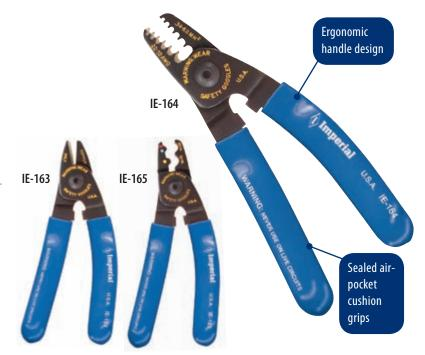
MINI CUTTER, STRIPPER & CRIMPER FOR WORKING IN TIGHT SPACES

IE-163 MINI CUTTER. Hardened, precision-ground cutter for stranded and solid copper or aluminum wire. Ergonomic handles reduce operator fatigue. Sealed air-pocket cushion grips for maximum comfort.

IE-164 MINI STRIPPER. Precision–ground stripping stations produce clean, exacting results in tight spaces. Strips 8–18 AWG solid, 10–22 AWG stranded and 0.34 – 6.0 mm² wire. Ergonomic handles with sealed air–pocket cushion grips for maximum comfort.

IE-165 MINI CRIMPER. Precision-formed crimp pockets are guaranteed to be free of any sharp edges or burrs which could jeopardize a quality installation. Crimps insulated and non-insulated 10-22 AWG. Ergonomic handles with sealed air-pocket cushion grips provide maximum comfort and reduce operator fatique.

IE-162 3-PC KIT. Mini cutter, stripper and crimper in handy, reusable vinyl pouch. Everything you need for easy and stable cutting, stripping and crimping in tight places.



PART NO.	DESCRIPTION	STRIPPER SIZE (AWG)	CRIMPER (AWG)	CUTTER TYPE	NOM. LENGTH (in.)
IE-162	3 Pc. Kit-1 Each in Pouch	8-18 Solid 10-22 Stranded 0.34 - 6.0 mm ²	10-22	Scissors	
IE-163	Mini Cutter			Scissors	5-1/2
IE-164	Mini Stripper	8-18 Solid 10-22 Stranded 0.34 - 6.0 mm ²			5-1/2
IE-165	Mini Crimper		10-22		5-1/2



NM-B CABLE STRIPPERS AND CUTTERS

IE-123 12-2 / 14-2 DUAL NM-B CABLE STRIPPER

For 12–2 and 14–2 type NM–B cable. Patented precision–ground stripping stations. "Staggered" cutting blade produces a clean, sure cut with 30-50% less effort. Also features serrated pliers nose, wire looping holes, spring return, lock and 6-32 / 8-32 screw cutters. Tool markings have been redesigned to be easier to read and highly visible. Includes air-pocket cushion grips for comfort.

Patented "Staggered" precision-

IE-127 10-2/12-2 DUAL NM-B CABLE STRIPPER



IE-121 14-2 NM-B CABLE STRIPPER. IE-126 12-2 NM-B CABLE STRIPPER.

Cuts cable and removes outer sheath; strips 14 AWG (MODEL IE-121) or 12 AWG (MODEL IE-126) wire. Features pliers nose for pulling and working cable and small nuts. Precision-ground cutter and patented stripping stations, spring return, lock and air-pocket cushion grips for comfort.

IE-124 10-2 NM-B CABLE STRIPPER.

For 10-2 type NM-B cable. Patented heavy duty stripper/cutter for removing outer jacket and stripping 10 AWG wires. Also features: pliers nose, large staggered cutter, wire looping holes, spring return, lock and 6-32 / 8-32 screw sizing/cutting stations.





PART NO.	DESCRIPTION	STRIPPER SIZE (AWG)	CUTTER TYPE	SCREW CUTTER	NOM. LENGTH (in.)
IE-121	14-2 NM-B Cable	14-2 NM-B, 14 AWG	Curved		6-1/4
IE-123	Dual NM-B Cable	12-2/14-2 NM-B 12-14 AWG	Staggered	6-32 / 8-32	7-3/4
IE-124	10-2 NM-B Cable	10-2 NM-B, 10 AWG	Staggered	6-32 / 8-32	7-3/4
IE-126	12-2 NM-B Cable	12-2 NM-B, 12 AWG	Curved		6-1/4
IE-127	Dual NM-B Cable	10-2/12-2 NM-B 10-12 AWG	Staggered	6-32 / 8-32	7-3/4





SELLING AIDS

TOOL CENTER SIGN

TH-103

• 7-1/2" H x 39"W vinyl.



TOOL CENTER PLANOGRAM KITS

- 6" H x 24" W vinyl header sign.
- 32"H x 24"W 2-sided vinyl planogram template front side is pre-printed with a suggested layout of best selling Imperial® HVAC and tube working tools. Use reverse side to create your own Imperial display.
- Hooks and re-order tags included.

TM400P POP kit for pegboard - sheet, header, hooks and re-order tags.TM400S POP kit for slatwall - sheet, header, hooks and re-order tags.


TM500P Includes TM400P kit and tools for the planogram layout (see chart below).TM500S Includes TM400S kit and tools for the planogram layout (see chart below).

TM500P AND TM500S KITS INCLUDE THESE TOOLS:

PART NO.	DESCRIPTION	QTY
TC-1000SP	Tube Cutter	4
TC-1050SP	Tube Cutter	6
174-FSP	Tube Cutter	5
312-FCSP	Tube Cutter	4
195-FCSP	45° Flare Tool	3
500-FCSP	45° Rol-Air™ Flare Tool	3
193-SSP	Swage Punch Tool	4
368-FH	Triple Head Bender	3
127-C	Ratchet Wrench	6
16-C	Kwik-Coupler™ Adapter - Straight	6
17-C	Kwik-Coupler™ Adapter - 90°	6



HEADER 6"H x 24"W






FRONT BACK

MANIFOLD, TUBE WORKING & SPECIALTY TOOLS POSTERS

LT POSTERSET

- Set of (3) posters.
- 23"W x 35-1/2"H.
- Great for stores and tech schools.








"AUTHORIZED DISTRIBUTOR" VINYL STATIC LABEL

LTWD1

- 6"W x 9-1/2"H.
- Adheres to glass and smooth surfaces.



BANNER

LT100BNR

• 2'H x 4'W vinyl with grommets for hanging.



| PART NO. PAGE NO. |
|-------------------|-------------------|-------------------|-------------------|-------------------|-------------------|
| 100358 | 530060 | 125-C 33 | 195-7STDS KIT 34 | 195-F 2834 | 26-C 53 |
| 101158 | 700165 | 126-C 33 | 195-F 0534 | 195-F 3034 | 270-F-0615 |
| 101258 | 700265 | 127-C 33 | 195-F 0634 | 195-F 30 mm 34 | 270-F-0815 |
| 110158 | 700565 | 127-C033 | 195-F 0734 | 195-F 3234 | 270-F-1015 |
| 110258 | 700665 | 140-F-0431 | 195-F 07 mm34 | 195-F 32 mm 34 | 270-F-1215 |
| 120158 | 700766 | 140-F-0631 | 195-F 0834 | 195-F 3434 | 270-F-1415 |
| 130158 | 700866 | 140-F-0831 | 195-F 08 mm 34 | 195-F 3634 | 270-F-1615 |
| 170262 | 700965 | 140-F-1031 | 195-F 0934 | 195-FB 19 | 270-F-1815 |
| 1703 62 | 701065 | 140-F-1231 | 195-F 09 mm 34 | 195-FC 17 | 271-F 15 |
| 170562 | 701366 | 140-F-1431 | 195-F 1034 | 195-SA 26 | 275-FS24 |
| 1751 62 | 702066 | 140-F-1831 | 195-F 10 mm 34 | 19-C43, 53 | 275-FSC24, 28 |
| 176862 | 702466 | 140-F-2231 | 195-F 1134 | 2000-FS28 | 275-FSCD24, 28 |
| 1770 62 | 702557 | 140-F-2631 | 195-F 11 mm 34 | 201-F 10 | 275-FSM24 |
| 1813 64 | 770156 | 142-F 31 | 195-F 1234 | 203-FA17 | 278-FS-03X04X0624 |
| 1832 63 | 9997 69 | 144-F8 | 195-F 12 mm 34 | 203-MRS 52 | 278-FS-0524 |
| 1833 63 | 1457150 | 144-FB8 | 195-F 1334 | 205-MRS 52 | 278-FS-0824, 26 |
| 183463 | 1003RK58 | 163-F 10 | 195-F 13 mm 34 | 206-FB 6 | 278-FS-1024, 26 |
| 1843 63 | 101-F 10 | 16-C 53 | 195-F 1434 | 206-FBP6, 7 | 278-FS-1224 |
| 2001 67 | 102-F-0410 | 174-F6 | 195-F 14 mm 34 | 206-MRS 52 | 278-FS-1426 |
| 2136 68 | 102-F-0510 | 1751RK 62 | 195-F 1534 | 208-F 32 | 278-FSM-1224 |
| 260168 | 102-F-0610 | 175-EX25 | 195-F 15 mm 34 | 208-FSS32 | 278-FSM-1424 |
| 260268 | 102-F-0710 | 175EX0625 | 195-F 1634 | 20-A43, 53 | 278-FSM-1524 |
| 2605 68 | 102-F-0810 | 175EX0825 | 195-F 16 mm 34 | 210-F 32 | 278-FSM-1624 |
| 305461 | 102-F-1010 | 175EX1025 | 195-F 1734 | 213-MRS 52 | 278-FSM-1824 |
| 401470 | 102-F-1210 | 175EX1225 | 195-F 17 mm 34 | 214-MRS 52 | 278-FSM-2224 |
| 401570 | 102-F-1410 | 175EX1425 | 195-F 1834 | 215-MRS 52 | 278-FSM-4-6-1024 |
| 403664 | 103-FS 17 | 175EX1625 | 195-F 18 mm 34 | 216-MRS 52 | 278-FSM-824 |
| 450150 | 105-FF31 | 175EX1825 | 195-F 1934 | 21-H43 | 27-C 53 |
| 451050 | 10-C 57 | 175EX2225 | 195-F 19 mm 34 | 21-L 43 | 293-F23 |
| 477550 | 10SG46, 48 | 175EX2625 | 195-F 2034 | 227-FA4 | 296-FC17 |
| 490062 | 112-F 10 | 175EXC25 | 195-F 21 mm 34 | 23-C53 | 300-FB17 |
| 510059 | 120-F27 | 175EXP25 | 195-F 2234 | 241-F-0356 | 3054-230V 61 |
| 5101 58 | 1226-FA27 | 17-C 53 | 195-F 22 mm 34 | 241-F-0456 | 307-FP7 |
| 512559 | 122-FA27 | 18-C 53 | 195-F 23 mm 34 | 2423-P 49 | 312-FC4 |
| 515059 | 123-FA27 | 193-S 26 | 195-F 24 34 | 2425-CP 49 | 323-CR49 |
| 517559 | 124-C 33 | 194-S 26 | 195-F 24 mm 34 | 24-C53 | 325-CB49 |
| 5180 60 | 124-FA27 | 195-4STDS KIT34 | 195-F 2634 | 25-K 53 | 327-FP7 |
| 522560 | 12501A67 | 195-5STDM KIT 34 | 195-F 27 mm 34 | 260-FHA14 | 335-CKP42, 46 |

| PART NO. PAGE NO. |
|-------------------|-------------------|-------------------|-------------------|-------------------|-------------------|
| 336-CKP42, 46 | 384-FA6 | 417-C-646 | 441-CRM49 | 505-C41, 46 | 560-S-0823 |
| 345-FA31 | 395-C42, 46 | 418-C41, 46 | 443-C 46 | 507-FB 20 | 560-S-1023 |
| 346-F-0431 | 395-CD42, 46 | 419-C 46 | 447-F21 | 507-FBM 20 | 564-FH-0613 |
| 346-F-0531 | 395-CKP42, 46 | 420-BCKP49 | 450-C41, 46 | 510-C40, 45 | 564-FH-0813 |
| 346-F-0631 | 395-FAM17 | 420-C41, 46 | 450-CM 46 | 510-CM40, 45 | 564-FHT-0613 |
| 346-F-0831 | 396-C42, 46 | 420-RCKP49 | 451-C41, 46 | 511-C40, 45 | 566-CC 45 |
| 346-F-1031 | 396-CD42, 46 | 421-C41, 46 | 451-CB49 | 511-CM40, 45 | 570-CKPC 45 |
| 350-FHA14 | 396-CKP42, 46 | 421-CM 46 | 451-CBM49 | 512-C40, 45 | 572-CKPC 45 |
| 360-FHA14 | 397-CD42, 46 | 422-C41, 46 | 451-CM 46 | 513-C40, 45 | 572-FTY52, 63 |
| 364-FH-0211 | 398-CC42, 46 | 422-CB 49 | 451-CR49 | 514-CC 45 | 580-CKPSC 45 |
| 364-FH-0311 | 398-CD42, 46 | 422-CR 49 | 451-CRM 49 | 515-C 45 | 581-CKPSC 45 |
| 364-FHA-0411 | 398-CKP42, 46 | 423-CAM49 | 452-C41, 46 | 520-C40, 45 | 582-CKPC 45 |
| 364-FHA-0511 | 400-F21 | 423-CAPD49 | 452-C-646 | 520-CA40, 43, 45 | 600-F16 |
| 364-FHA-0611 | 400-RB46, 49 | 423-CK 49 | 452-CB49 | 520-CAM40, 43, 45 | 600-R46, 47, 48 |
| 364-FHA-0711 | 4014-80Z70 | 423-CKP 49 | 452-CR49 | 520-CB45 | 601-R46, 47 |
| 364-FHA-0811 | 4014-G70 | 423-CR 49 | 454-C 46 | 521-C40, 45 | 602-R46, 47, 48 |
| 364-FHA-1011 | 4015-80Z70 | 424-CB 49 | 455-C 46 | 521-CA40, 43, 45 | 603-MRS52 |
| 364-FHA-1211 | 4015-G70 | 424-CR 49 | 456-C 46 | 521-CAM40, 43, 45 | 605-MRS52 |
| 364-FHA-1411 | 401-C 42 | 425-CAM49 | 466-C 42 | 522-C 45 | 606-MRS52 |
| 364-FHA-1611 | 401-FA21 | 425-CAPD 49 | 470-FH9 | 523-C 45 | 612-MRS52 |
| 364-FHAM-10MM 11 | 402-FA21 | 425-CB 49 | 481-CKPC41, 46 | 525-CKPC 45 | 620-C39, 44 |
| 364-FHAM-12MM 11 | 4036-Q64 | 425-CK 49 | 482-CKP41, 46 | 525-F18 | 620-CB44 |
| 364-FHAM-6MM11 | 405-CB49 | 425-CKP 49 | 494-C41, 46 | 526-CAC 45 | 620-CK44 |
| 364-FHAM-8MM11 | 405-CR49 | 426-CKP 49 | 495-C41, 46 | 535-C 55 | 620-CKP44 |
| 364-FHB-0411 | 405-RH46, 48 | 427-CKP 49 | 495-CB46 | 536-FTY52, 63 | 620-CM 44 |
| 364-FHB-0511 | 405-RL46, 48 | 428-CKP 49 | 495-CD46 | 537-F22 | 620-CS39, 44 |
| 364-FHB-0611 | 406-CB49 | 429-CKP 49 | 495-CKP46 | 540-CB45 | 621-C39, 44 |
| 364-FHB-0711 | 406-CR49 | 431-CM 49 | 496-C41, 46 | 541-C 56 | 621-C-644 |
| 364-FHB-0811 | 406-FA6 | 432-CM 49 | 496-CD46 | 542-C 56 | 621-CD45 |
| 364-FHBM-10MM 11 | 407-CB49 | 434-BKP49 | 496-CKP46 | 545-C55 | 621-CK45 |
| 364-FHBM-12MM 11 | 407-CR49 | 434-RKP49 | 498-C41, 46 | 548-FTY52, 63 | 621-CKP 45 |
| 364-FHBM-6MM11 | 407-F22 | 435-CKP41, 46 | 500-C41, 46 | 555-FS23 | 621-CM 45 |
| 364-FHBM-8MM11 | 407-FA22 | 436-CKP41, 46 | 500-CD46 | 560-CB45 | 621-CS39, 45 |
| 367-FH10 | 408-CB49 | 437-FB20 | 500-CD-6 46 | 560-FTY52, 63 | 622-C39, 45 |
| 368-FH10 | 408-CR49 | 439-CA46 | 500-FC18 | 560-S-0323 | 622-CKP 45 |
| 370-FH10 | 415-C41, 46 | 441-CB 49 | 500-FCM18 | 560-S-0423 | 626-CSC 45 |
| 375-FS17 | 416-C41, 46 | 441-CBM49 | 500-RH46, 48 | 560-S-0523 | 629-C39, 45 |
| 376-FS17 | 417-C41, 46 | 441-CR49 | 500-RL46, 48 | 560-S-0623 | 630-CKP39, 45 |

| PART NO. PAGE NO. |
|-------------------|-------------------|-------------------|-------------------|-------------------|-------------------|
| 630-CKPS39, 45 | 7009RK65 | 804-MRS51 | 821-CD44 | 855-MRR51 | 956-MRR51 |
| 631-CKP39, 45 | 700-CV46, 47 | 804-MRY51 | 821-CK44 | 855-MRS51 | 956-MRS51 |
| 631-CKP-645 | 700-F 16 | 805-MAB43 | 821-CKP44 | 855-MRY51 | 956-MRY51 |
| 631-CKPS39, 45 | 715-CC38, 44 | 805-MAR43 | 821-CM44 | 856-MRB51 | 95-S26 |
| 637-F22 | 717-CC38, 44 | 805-MAS43 | 821-CS37, 44 | 856-MRR51 | 9-C 57 |
| 640-C39, 45 | 718-CC38, 44 | 805-MAY 43 | 822-C37, 44 | 856-MRS51 | CT-31-10058 |
| 640-CB45 | 720-CC38, 44 | 805-MRB51 | 822-CKP44 | 856-MRY51 | CT-36-10058 |
| 640-FC-0457 | 721-CC38, 44 | 805-MRR51 | 829-C37, 44 | 903-MRB51 | CT-42-10058 |
| 640-FC-06 57 | 725-CC38, 44 | 805-MRS51 | 830-CKP37, 44 | 903-MRR51 | CT-49-10058 |
| 641-C39, 45 | 726-CC 44 | 805-MRY51 | 830-CKPS37, 44 | 903-MRS51 | CT-54-10058 |
| 641-CM 45 | 740-CBC38, 44 | 806-AB43 | 831-CKP37, 44 | 903-MRY51 | CT-59-10058 |
| 642-C39, 45 | 741-CBC 44 | 806-AR43 | 831-CKPS37, 44 | 905-MRB51 | CT-64-10058 |
| 644-C39, 45 | 745-CBC38, 44 | 806-AS 43 | 840-C37, 44 | 905-MRR51 | CT-70-10058 |
| 644-CS39, 45 | 745-CKPC38, 44 | 806-AY 43 | 840-CB44 | 905-MRS51 | G640057 |
| 645-C39, 45 | 750-CC38, 44 | 806-MAB43 | 840-CKPSC 44 | 905-MRY51 | G660057 |
| 646-C39, 45 | 751-CC38, 44 | 806-MAR43 | 841-C37, 44 | 906-MRB51 | GL-100068 |
| 650-C39, 45 | 755-CC38, 44 | 806-MAS43 | 841-CKPSC 44 | 906-MRR51 | GU1-4A 57 |
| 651-C39, 45 | 762-CKPC38, 44 | 806-MAY43 | 841-CM37, 44 | 906-MRS51 | GU1-4B57 |
| 651-CKPSC 45 | 7701RK56 | 806-MRB51 | 842-C37, 44 | 906-MRY51 | HLD-120169 |
| 652-C39, 45 | 800-MBB52 | 806-MRR51 | 843-CS 44 | 93-FB 19 | IE-11075 |
| 653-C39, 45 | 800-MBR52 | 806-MRS51 | 844-C37, 44 | 93-S-0326 | IE-11275 |
| 660-CB45 | 800-MBS52 | 806-MRY51 | 844-CS37, 44 | 93-S-0426 | IE-11475 |
| 664-FH-0412 | 800-MBY52 | 808-MRB51 | 845-C37, 44 | 93-S-0526 | IE-11578 |
| 664-FH-0612 | 800-R46, 47 | 808-MRR51 | 846-C37, 44 | 93-S-0626 | IE-11678 |
| 664-FH-0812 | 803-AB43 | 808-MRS51 | 846-CS 44 | 93-S-0826 | IE-12077 |
| 664-FH-10MM12 | 803-AR43 | 808-MRY51 | 850-C37, 44 | 93-S-1026 | IE-12179 |
| 664-FH-12MM12 | 803-AS 43 | 812-MRB51 | 851-C37, 44 | 93-S-1226 | IE-12379 |
| 664-FH-6MM12 | 803-AY 43 | 812-MRR51 | 852-C37, 44 | 93-S-1426 | IE-12479 |
| 664-FH-8MM12 | 803-MAB43 | 812-MRS51 | 853-C37, 44 | 94-SSP26 | IE-12577 |
| 680-CKPSC 45 | 803-MAR43 | 812-MRY51 | 853-MRB51 | 953-MRB51 | IE-12679 |
| 681-CKPSC 45 | 803-MAS43 | 820-C37, 44 | 853-MRR51 | 953-MRR51 | IE-12779 |
| 7001GS65 | 803-MAY 43 | 820-CB44 | 853-MRS 51 | 953-MRS 51 | IE-13077 |
| 7001RK65 | 803-MRB51 | 820-CK 44 | 853-MRY51 | 953-MRY51 | IE-13277 |
| 7003GS65 | 803-MRR51 | 820-CKP44 | 854-MRB51 | 955-MRB51 | IE-13576 |
| 7003RK 65 | 803-MRS51 | 820-CM 44 | 854-MRR51 | 955-MRR51 | IE-13676 |
| 7005GS65 | 803-MRY51 | 820-CS37, 44 | 854-MRS51 | 955-MRS 51 | IE-16278 |
| 7005RK 65 | 804-MRB51 | 821-C37, 44 | 854-MRY51 | 955-MRY51 | IE-16378 |
| 7009GS65 | 804-MRR51 | 821-C-644 | 855-MRB51 | 956-MRB51 | IE-16478 |

| PART NO. PAGE NO. |
|-------------------|-------------------|-------------------|-------------------|-------------------|-------------------|
| IE-165 78 | S6227515 | S62837 15 | \$750153, 4, 5, 8 | TC-10505 | |
| KCK-F54 | S6227615 | S6283815 | \$750463, 4, 8 | TC-1050RH5 | |
| KCK-M54 | S62277 15 | S6283915 | \$7553126 | TC-10515 | |
| LT POSTERSET80 | S62278 15 | S6284015 | \$7654847, 48 | TC-15503 | |
| LT100BNR80 | S62279 15 | S6284115 | \$766374, 8 | TC-15603 | |
| LTWD180 | S62280 15 | S6284215 | S775118 | TC-20505 | |
| PT-10955 | S62281 15 | S6286915 | S79318018 | TC-30505 | |
| S1000026552 | S62282 15 | S6341231 | S795830152 | TC-3050RH5 | |
| S100007708 | S62283 15 | S6410447, 48 | S795830252 | TC-30515 | |
| S100010873 | S62284 15 | S6410847, 48 | S805880114 | TE-BA01 57 | |
| S1600204555 | S6228515 | S6487047, 48 | S805890114 | TE-BA0145 57 | |
| S160031624, 8 | S62287 15 | S6643431 | S82015018 | TE-BV01-352 | |
| S268835, 8 | S62288 15 | S6643531 | S823030149 | TE-BV01B52 | |
| S326335, 8 | S62289 15 | S6691414 | S842270114 | TE-BV01R52 | |
| S3860024 | S6229015 | S6847814 | S844240114 | TE-BV01Y52 | |
| S595112554 | S6229115 | S6847914 | S848520114 | TE-BV02-352 | |
| S6215614 | S62292 15 | S6848014 | S848700114 | TE-BV02B52 | |
| S6224415 | S6229415 | S6848114 | S869440123 | TE-BV02R 52 | |
| S6224515 | S62295 15 | S6849214 | S871120123 | TE-BV02Y 52 | |
| S6224615 | S6229615 | S6849314 | S877130123 | TH-10380 | |
| S62247 15 | S62297 15 | S6849614 | S877160123 | TM400P80 | |
| S62250 15 | S62298 15 | S6849714 | S877170123 | TM400S80 | |
| S6225115 | S62299 15 | S6850214 | S877180123 | TM500P80 | |
| S6225215 | S6230015 | S6902147, 48 | S892006954 | TM500S80 | |
| S6225315 | S62301 15 | S7034823 | S892007154 | TU-10071 | |
| S6225415 | S62302 15 | S7034923 | S892007254 | TU-103 71 | |
| S6225515 | S6230315 | S7117431 | S892007354 | TU-155 72 | |
| S6225715 | S6230415 | S7117731 | S892007454 | TU-20672 | |
| S6225815 | S6230515 | S741978 | S892007754 | TU-42072 | |
| S6226015 | S6230615 | S74447 22 | S892008254 | TU-50271 | |
| S6226115 | S62307 15 | S7445522 | S892026154 | TU-70171 | |
| S6226215 | S6264131 | S7446022 | S892026354 | TUE-20072 | |
| S6226315 | S6264831 | S7446222 | S892162652 | U7001 65 | |
| S6226415 | S6265531 | S747618 | T-516 61 | U7002 65 | |
| S6226515 | S6266131 | S747625, 8 | TB-5233 | U7005 65 | |
| S6226615 | S6266631 | S748338 | TC-10004 | U7006 65 | |
| S6226815 | S62835 15 | S748348 | TC-10104 | U7009 65 | |
| S6226915 | S6283615 | S748443 | TC-10204 | U7010 65 | |



LIFETIME WARRANTY

Any product manufactured by Stride Tool Inc. that fails to render service due to defect in workmanship or materials will be replaced or repaired at no charge. Product failures due to misuse, abuse, normal wear and tear or alterations are not covered by the Lifetime Warranty. Wear items (such as cutter wheels, seals, gaskets, o-rings and gauges) will need to be replaced over time, and are not included. Stride Tool makes no other warranty, expressed or implied.

Tools should be returned to the buyer's place of purchase.



30333 Emerald Valley Parkway • Glenwillow, OH 44139 USA Phone (440) 247.4600 • (888) 467.8665 • Fax (440) 715.4718 • (800) 527.6383

www.imperial-tools.com • www.stridetool.com info@stridetool.com

PIP—PRODUCT IDEA PROGRAM. We are always looking for new and innovative product ideas. Under Stride Tool's PIP, your new tool idea may earn you a significant PIP royalty. Send your idea or a letter to the address above, ATTN: Marketing Director, or visit the Inventors Wanted page on our website at www.imperial-tools.com for an Idea Submission application.



